www.cybereason.com /blog/cybereason-vs.-lorenz-ransomware

Cybereason vs. Lorenz Ransomware

Cybereason Nocturnus :

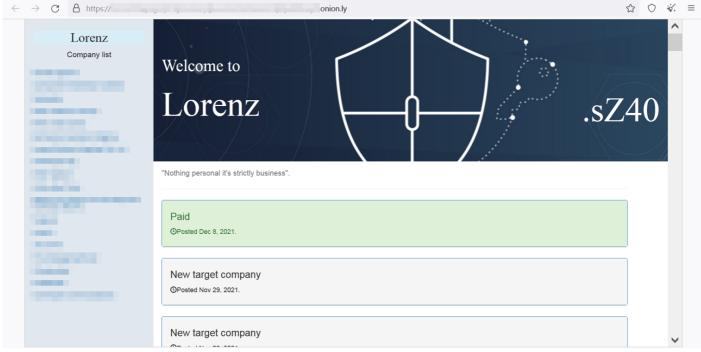
Lorenz is a ransomware strain observed first in February of 2021, and is believed to be a rebranding of the ".sZ40" ransomware that was discovered in October 2020. Lorenz targets organizations worldwide with customized attacks demanding hundreds of thousands of dollars, and even millions in ransom fee.

The group is targeting victims mostly in English-speaking countries, and according to their website, the group has published stolen data from more than 20 victims, although the estimated number of successful attacks is believed to be higher.

According reports, Lorenz appears to be the same as ThunderCrypt ransomware observed all the way back in May 2017. However, it's not clear if Lorenz was created by the same group or if the group purchased the source code of ThunderCrypt and created its own variant.

Shortly after Lorenz was discovered, the group faced a temporary problem after researchers published a free decryptor (download here). The decryptor was released by the project No More Ransom, a joint project by law enforcement agencies including Europol's European Cybercrime Center.

It's worth noting that that decrypter is very limited and only supports .docx, .pptx, .xlsx and .zip. In addition, in the test that we ran for both old and newer samples - the decrypter did not work and kept alerting that it doesn't support the files (we tried encrypted docx files: <name>.docx.Lorenz.sz40 type):



Lorenz Leaks website

Key Details

- Ever Evolving Ransomware: The Lorenz group keeps changing the ransomware capabilities and behavior frequently, making it customized to their victims.
- **High Severity**: The Cybereason Nocturnus Team assesses the threat level as HIGH given the destructive potential of the attacks.
- **Human Operated Attack:** Prior to the deployment of the ransomware, the attackers attempt to infiltrate and move laterally throughout the organization, carrying out a fully-developed *RansomOps* attack.
- Interesting Way of Leaking Data: The Lorenz group has a few steps in their leaking data process. From selling it to other threat actors, releasing password-protected RAR archives containing the victim's data, and also selling DBs and access to internal networks.
- **Detected and Prevented**: The Cybereason XDR Platform fully detects and prevents the Lorenz ransomware.

Breaking Down the Attack

Not A Typical Spear-Phishing Attack

The Lorenz operators put a lot of effort into their attacks. They study their target's employees, suppliers and partners. This way, the Lorenz group can even go from one, already compromised victim, to another. The knowledge they have collected is used to customize the attack specifically for the target.

In a reported incident, the attackers used one compromised victim to "jump" to another. The group gained access to the network via a phishing email, but not just any phishing email. The group, after doing their research on the target, sent the email from a legitimate email account of a real employee at a supplier that they'd already been compromised. This way the email appears to be legitimate and increases the chances of falling to the scam.

Then the attackers trick employees into installing an application that provides the attackers with full access to the network, including the employees' email, even after they reset their passwords. In some cases, the attackers even used the compromised email accounts to email the IT, legal, and cyber insurance teams working with the targeted organization to threaten further attacks if they didn't pay.

Downloading the Ransomware

After gaining an initial foothold in the network, the attackers start to perform reconnaissance commands, move laterally within the network, and collect sensitive data including credentials, file, databases and emails.

The main goal for the attackers when moving laterally is to compromise a domain controller and obtain domain administrator credentials. This allows them to perform additional activities, and later on selling access to the compromised network.

Since the Lorenz group customize the attack for the target, we have observed different binaries of Lorenz that have different behavior. This can also point to the fact that the Lorenz group continues to update the ransomware, even if that means to create changes frequently.

Ransomware Capabilities

Since the ransomware binary files are customized for nearly every attack,, there are different behaviors and capabilities observed in different samples, some of them were seen used combined. Some of the

capabilities were observed only in older versions, and some made a comeback in the newer and then disappeared again.

To put things into order, following are the main behavior and capabilities observed among the ransomware binaries:

Deleting the Shadow Copies

Some of the Lorenz binaries observed used the well known vssadmin command to delete the virtual shadow copies of the system. Vssadmin.exe is a command-line tool that manages Volume Shadow Copy Service (VSS), which captures and copies stable images for backup on running systems.

Ransomware commonly uses vssadmin.exe to delete shadow copies and other backups of files before encrypting the files themselves. This is another way to ensure that the victim will be forced to pay to decrypt the valuable files when they can neither be decrypted or retrieved from VSS.

Lorenz creates a scheduled task whose name starts with "sz40" and then sets it to run Vssadmin with the following command line. After running, the scheduled task is deleted.

cmd.exe /c schtasks /Create /F /RU System /SC ONLOGON /TN **sz403** /TR "vssadmin Delete Shadows /For=C:" &SCHTASKS /run /TN **sz403** &SCHTASKS /Delete /TN **sz403** /F

C:\Windows\system32\cmd.exe /c cmd.exe /c schtasks /Create /F /RU System /SC ONLOGON /TN sz403 /TR "vssadmin Delete Shadows /For=C:" &SCHTASKS /run /TN sz403&SCHTASKS /Delete /TN sz403 /F

schtasks command as seen in the Cybereason XDR Platform

Creating a New Boot Entry

One unique behavior observed in some of the Lorenz binary is the creation of another boot entry for possibly misleading purposes. A boot entry is a set of options that defines a load configuration for an operating system or bootable program. It is possible to have multiple boot entries for an operating system, each with a different set of boot parameters.

Lorenz uses the command utility bcdedit to copy the existing boot entry and modify it, which is the most common way to create a new boot entry. But it does one strange thing. The /timeout operator is set to 100,000 seconds, which is about 27 (!) hours.

By doing so, the system waits 27 hours before the boot manager selects the default entry if the user doesn't choose manually. Since Lorenz changes the description of the boot entries to "Lorenz Encrypt System", the user can be misled that the operating system is compromised entirely. In addition, if it is a system that operates without user interaction or that the system is not in the network and it's impossible to connect, the system will not load the OS for 27 hours.

cmd.exe /c bcdedit /copy {current} /d "Lorenz Encrypt System" & bcdedit /set {current} description "Lorenz Encrypt System" & bcdedit /timeout 100000 && ipconfig

"C:\Windows\Sysnative\cmd.exe" /c bcdedit /copy {current} /d "Lorenz Encrypt System" & bcdedit /set {current} description "Lorenz Encrypt System" & bcdedit /timeout 100000 && ipconfig

bcdedit command as seen in the Cybereason XDR Platform

Windows Boot Manager				
	em to start, or press TAB to ighlight your choice, then pr			
Lorenz Encrypt Syste	m		>	
Lorenz Encrypt Syste	m			
To specify an advanced o	ption for this choice, press	F8.		
Seconds until the highli	ghted choice will be started	automatically: 99	9986	
Tools:				
Windows Memory Diagn	ostic			
ENTER=Choose	TAB=Menu	E	SC=Cancel	

Windows boot manager after Lorenz infection

Creating Remote Scheduled Tasks

Some of the samples observed created a remote scheduled task that launches another ransomware binary located on a remote server within the infected network. This indicates that the attackers performed lateral movement in the environment, collected information and harvest credentials before launching the ransomware payload.

The scheduled tasks names observed in the binaries are consistent with the names found when creating other scheduled tasks in other binaries, and starts with "sz40". After execution, the malware deletes the scheduled task to remove tracks.

wmic /node:'<IP>" /USER:'**<domain>****<username>**' /PASSWORD:'**<password>**' process call create "cmd.exe /c schtasks /Create /F /RU System /SC ONLOGON /TN sz401 /TR 'copy \\ <domain>\NETLOGON\weams.exe %windir%lsamp.exe & start %windir%lsamp.exe' & SCHTASKS /run /TN sz401&SCHTASKS /Delete /TN sz401 /F"

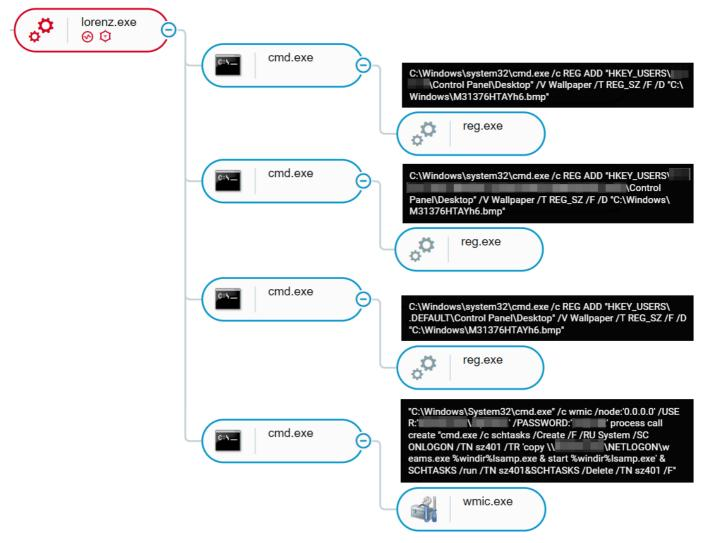
Changing the Wallpaper

Some of Lorenz binaries are also configured to change the desktop image of the machine in an additional way to alert the user about what happened. The wallpaper image is either called "Lorenz.bmp" or a random name. Lorenz drops the .bmp file into %ProgramFiles% or %Windows% folder and then sets the relevant registry keys to configure it as a desktop wallpaper. The wallpaper is changed after reboot of the machine:



Image used as desktop

background by Lorenz



Lorenz execution as shown in the Cybereason XDR Platform

Clearing Windows Event Logs

Some older versions of Lorenz found on domain controllers were observed deleting the Windows Event Logs to remove tracks of the malicious activities. Among the logs deleted are Windows PowerShell logs that contain information about PowerShell activities, which suggests the attacker has used them at some point in the attack:

"C:\Windows\System32\wbem\WMIC.exe" process call create 'cmd.exe /c wevtutil cl "security"&wevtutil cl "windows powershe II"&wevtutil cl "security"&wevtutil cl "Application"&wevtutil cl "Har dwareEvents"&wevtutil cl "System"&wevtutil cl "Setup"&wevtutil cl "Setup"

Clearing

Event Logs command as seen in the Cybereason XDR Platform

File Encryption

Lorenz uses AES encryption to encrypt the files. For each encrypted file, it appends the extension ".Lorenz.sz40". The original files are then deleted. In addition, Lorenz writes to each folder a ransom note

named "HELP_SECURITY_EVENT.html" (recently changed to "HELP.txt") that contains information about what happened to the files, including a link to Lorenz data leak website and a unique TOR payment website where the victim can see the demanded ransom fee and contact the group:

Name	Date modified	Туре	Size
5468300116131840.zip.Lorenz.sz40	16/12/2021 11:04	SZ40 File	461 KB
Data.zip.Lorenz.sz40	16/12/2021 11:04	SZ40 File	33 KB
file22.txt.Lorenz.sz40	16/12/2021 11:04	SZ40 File	2 KB
FLARE.lnk.Lorenz.sz40	16/12/2021 11:04	SZ40 File	2 KB
HELP_SECURITY_EVENT.html	16/12/2021 11:03	Chrome HTML Docu	27 KB
Important.docx.Lorenz.sz40	16/12/2021 11:04	SZ40 File	12 KB
TODO_List.docx.Lorenz.sz40	16/12/2021 11:04	SZ40 File	12 KB

Encrypted files and ransom note



[+] What happened? [+]

Your files are downloaded, encrypted, and currently unavailable. You can check it. By the way, everything is possible to recover (restore), but you need to follow our instructions. Otherwise, you can't return your data(NEVER).

[+] What should i do ? [+]

To decrypt your files you need to buy our special software General - Decryptor.

[+] How to buy General - Decryptor ? [+]

Visit our web - site and follow the instructions on it.

[+] What guarantees ? [+]

It's just a business. We absolutely do not care about you and your deals, except getting benefits. If we do not do our work and liabilities - nobody will not cooperate with us. It's not in our interests. To check the ability of returning files, You should go to our website. There you can decrypt some files for free. That is our guarantee. If you will not cooperate with our service - for us, its does not matter. After deadline well publish all the contents of your company to site and will send all information to your clients and mass media. You we will lose your time, data and reputation.

[+] How to get access on website and contact us ? [+]

Using a TOR browser!

a) Download and install TOR browser from this site: https://torproject.org/b) Open a website specially designed for you:

http://

When you open our website, put the following data in the input form: Company

Key:

c) Check our website with leaks:

http://

!!! WARNING !!!

onion/

DONT try to change files by yourself, DONT use any third party software for restoring your data or antivirus solutions - its may entail damage of the private key and, as result, The Loss all data.!!! ONE MORE TIME: Its in your interests to get your files back. From our side, we (the best specialists) make everything for restoring, but please should not interfere!!!

Lorenz ransom note

8/12

An Interesting Way of Leaking Stolen Data

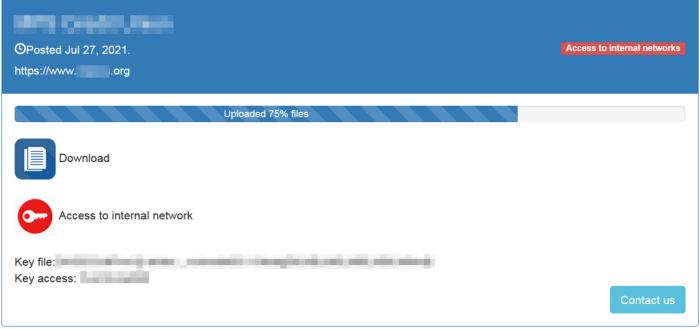
Lorenz has created a relatively unique extortion technique. After stealing files, emails, credentials and databases from victims, the group threatens to publish them in their data leaks website. When Lorenz publishes data, they do things a bit differently compared to other ransomware gangs.

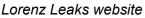
First, Lorenz makes the data available for sale to other threat actors, hackers or possible competitors. After a while, they start releasing password-protected RAR archives containing the victim's data. If no ransom is paid, and the data is not purchased, Lorenz releases the password for the RAR archives containing the data leak so that they are publicly available to anyone who downloads the files.

Beside giving access to the stolen data, Lorenz, in order to maximize profit, sell access to the internal network they have compromised. This trend is starting to gain popularity among other ransomware gangs as well, due to the understanding that for some threat actors, access to the networks could be more valuable than the data itself:

OPosted Apr 01, 2021. https://www.vcom/	Database	Access to internal network
Uploaded 95% files		
Full client's database 1 Full client's database 2		
Download part 1 Download part 2		
Download mail 1 Download mail 2 Download mail 3 Download	mail 4	
Key:		Contact us

Lorenz Leaks website





Cybereason Detection and Prevention

The Cybereason XDR Platform is able to prevent the execution of the Lorenz Ransomware using multi-layer protection that detects and blocks malware with threat intelligence, machine learning, and next-gen antivirus (NGAV) capabilities. Additionally, when the Anti-Ransomware feature is enabled, behavioral detection techniques in the platform are able to detect and prevent any attempt to encrypt files and generates a MalOpTM for it:



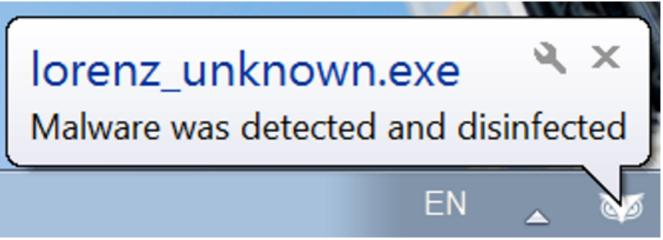
ransomware as shown in the Cybereason XDR Platform



MalOp for Lorenz ransomware as shown in the Cybereason XDR Platform

Using the Anti-Malware feature with the right configurations (listed in the recommendations below), the Cybereason XDR Platform will also detect and prevent the execution of the ransomware and ensure that it

cannot encrypt targeted files. The prevention is based on machine learning, which blocks both known and unknown malware variants:



Cybereason user notification for preventing the execution of Lorenz - unknown hash

Security Recommendations

- Enable the Anti-Ransomware Feature on Cybereason NGAV: Set Cybereason Anti-Ransomware protection mode to *Prevent* more information for Cybereason customers can be found here
- Enable Anti-Malware Feature on Cybereason NGAV: Set Cybereason Anti-Malware mode to *Prevent* and set the detection mode to *Moderate* and above - more information for Cybereason customers can be found here
- Keep Systems Fully Patched: Make sure your systems are patched in order to mitigate vulnerabilities
- Regularly Backup Files to a Remote Server: Restoring your files from a backup is the fastest way to regain access to your data
- Use Security Solutions: Protect your environment using organizational firewalls, proxies, web filtering, and mail filtering

Indicators of Compromise

IOC	Туре	Description
8ea6a6d4578029c7b2dbbfb525ec88b2cb309901ec5a987847471b6101f0de41	SHA256	Lorenz binaries
971f0a32094b8ac10712503305ac6789048d190a209c436839e2e6b0acb016f3		Dinanes
cef17b9289ba18c979b704648c0f2b736f65f9f9158b471bc2486b6c14e14a4d		
edc2070fd8116f1df5c8d419189331ec606d10062818c5f3de865cd0f7d6db84		
a0ccb9019b90716c8ee1bc0829e0e04cf7166be2f25987abbc8987e65cef2e6f		
1264b40feaa824d5ba31cef3c8a4ede230c61ef71c8a7994875deefe32bd8b3d		
40ff1ab8ac09057421079dae83fb675d7a2a3da6c7d0cd6400a0d720c5b0f58c		
a9fdbc6d20b780ca42660ad4803f391308fa0243fbc515fd3c1acf935dd43c1e		
7275034886da11ca6d828547f15cab259e22ba624c5f5762afd237aa686455dd		

5b03b861884cb3e14a8b888c7dee2ee0d494933df863d504882345fa278d1ea5

71cdbbc62e10983db183ca60ab964c1a3dab0d279c5326b2e920522480780956

4b1170f7774acfdc5517fbe1c911f2bd9f1af498f3c3d25078f05c95701cc999

c0c99b141b014c8e2a5c586586ae9dc01fd634ea977e2714fbef62d7626eb3fb 162.33.179[.]45

- 172.86.75[.]63
- 65.21.187[.]237

167.99.186[.]156

157.90.147[.]28

143.198.117[.]43

45.61.139[.]150

MITRE ATT&CK TECHNIQUES

Initial Access	Lateral Movement	Execution	Defense Evasion	Credential Access	Discovery	Collection	Impact
Phishing	Taint Shared Content	Command and Scripting Interpreter: PowerShell	Masquerading	Credentials from Password Stores	Account Discovery	Data from Local System	Data Encrypted for Impact
Valid Accounts	Remote File Copy	Scheduled Task/Job			System Information Discovery		Inhibit System Recovery
Trusted Relationship)	Windows Management Instrumentation	I		File and Directory Discovery		

LIOR ROCHBERGER, SENIOR THREAT RESEARCHER AND THREAT HUNTER, CYBEREASON

IP C2