# Emotet Analysis: New LNKs in the Infection Chain – The Monitor, Issue 20

**kroll.com**/en/insights/publications/cyber/monitor/emotet-analysis-new-lnk-in-the-infection-chain



Send Message Send Message Thank you

One of our experts will contact you shortly.

Sorry, something went wrong :( Please try again later!

Please try again later!

About you

#### **Contact details**

I would like to receive periodic news, reports, and invitations from Kroll, a Duff & Phelps. <u>chevron Path 2</u>

## The Monitor

Fri, May 27, 2022



Cole Manaster



George Glass



## Elio Biasiotto

Kroll has been tracking Emotet since it was first identified in 2014, especially during its transition from a banking Trojan designed to primarily steal credentials and sensitive information to a <u>multi-threat polymorphic downloader</u> for more destructive malware. Today, Emotet operators stand as one of the most prominent <u>initial access brokers</u>, providing cybercriminals with access to organizations for a fee. For example, the <u>partnership</u> between the Emotet group and Conti ransomware operators is well known in the cybersecurity community.

Kroll frequently encounters Emotet in our incident response work and monitors Emotet activity closely in order to maintain robust detection and mitigation guidance for clients. In recent weeks, Kroll has observed three significant changes in the way that Emotet is delivered, architected and operated once an initial infection is successful:

- Emotet binary switched from 32-bit to 64-bit architecture
- Emotet developers experimenting with new delivery method using .LNK files
- Emotet dropping Cobalt Strike beacons immediately after infection

Kroll is pleased to share the research we have conducted with the greater information security community. Our goal is to encourage further investigation that can better equip security professionals in preventing, detecting, mitigating and responding to cyberattacks.

## Emotet Malware Analysis

Emotet operates as a botnet, with each infected device able to coordinate new malspam campaigns to continue the spread of the malware to more victims in different organizations. Kroll observed that as of April 22, 2022, the Emotet operators deployed a change to one of their most active botnet subgroups (tracked as Epoch4), affecting the delivery mechanism of the loader part of the malware.

Historically, Emotet is commonly introduced into a network through a malicious document (maldoc), such as a Word or Excel file, that contains a malicious payload within it. Recently, Kroll has observed a shift in Emotet's method of distribution. The malware now leverages emails with password-protected .zip archive attachments that contain .LNK files instead of malicious documents.

LNK files are shortcut files that link to an application or file commonly found on a user's desktop or throughout a system and end with an .LNK extension. LNK files can be created by the user or automatically by the Windows operating system. The .LNK files delivered by Emotet act as shortcuts that run embedded scripts when executed, as detailed below.

While packaging malicious PowerShell or VBScript in a .LNK file is not a new technique, it is the first time Emotet has been observed doing so. This could indicate that the developers are exploring other avenues of infection to bypass current security controls and training, which tend to focus on detection and interception of malicious documents.

.LNK delivery keeps documents out of the attack chain:

- Method 1: .ZIP -> .LNK -> CMD findstr -> VBS -> WScript -> regsvr32
- Method 2: .ZIP -> .LNK -> PowerShell -> regsvr32

## Component Breakdown

## Emotet Dropper

The latest initial infection vector used by Emotet comes in the form of a .zip file attached to an email. The .zip archive contains a shortcut (.LNK), which has the same name as the original .zip file. To date, the observed LNK files are consistently around 4KB in size. Since the early stages of this campaign, Kroll has already seen changes and updates to the malware delivery mechanics. At the beginning of the campaign, the LNK files initiated an embedded VBScript to download and execute the final Emotet payload. For example, the malware authors embedded the following command-line to run when the LNK file was clicked to find and execute the VBScript inside the LNK file: cmd.exe /v:on /c findstr "rSIPPswjwCtKoZy.\*" Password2.doc.lnk > "%tmp%\VEulqIISMa.vbs" & "%tmp%\VEulqIISMa.vbs"cmd.exe /v:on /c findstr "rSIPPswjwCtKoZy.\*" Password2.doc.lnk > "%tmp%\VEulqIISMa.vbs" & "%tmp%\VEulqIISMa.vbs"

Due to an error in the LNK name contained in the command-line (Password2.doc.lnk), these did not work and were quickly updated by Emotet's operators.

This rapid release of an updated version in the wild indicates the operators are closely tracking the campaign for course correction. The new, working LNKs reference the PowerShell executables with malicious arguments, as shown in Kroll's analysis of one of the malicious samples. Figure 1 shows the arguments contained in the output of <u>Eric</u> <u>Zimmermann's LECmd tool</u>, used to analyze Emotet's LNKs.



Figure 1 – LECmd.exe output for Emotet's malicious LNK

Through the use of LECmd.exe, Kroll identified a piece of metadata left by the creation of the file. Figure 2 shows a SID (**S-1-5-21-1499925678-132529631-3571256938-1001**) contained in the LNK extra blocks.



Figure 2 – SID contained in the metadata of the malicious LNK

Using this as a correlating data point, an open-source intelligence search for files containing this string yielded dozens of .zip and LNK files associated with this campaign. Kroll assesses with high confidence that any attachment containing this string is associated with this most recent Emotet campaign.

The successful LNK execution will result in the download of a file from one of six URLs, which will be saved to a temp folder on the victim's system and executed via **regsvr32.exe**. Figure 3 shows the decoded PowerShell script.



## Figure 3 – Decoded PowerShell downloader used by Emotet

The LNK execution will temporarily write the decoded script to the temp folder and execute it from there. The same technique is used with the execution of the file downloaded from Emotet's URLs, which has a random name and extension and is saved in the temp folder.

## Loader

In reviewing one of the downloaded files, Kroll noted it is a Visual C++, 64-bit DLL compiled on April 25, 2022, at 22:02:11 (UTC) (0x62670C53). Embedded within this DLL is the Emotet loader, whose purpose is to extract, decrypt, and execute the final payload. Interestingly, Kroll parsed out a rich header from the executable that indicates it was compiled with Visual Studio 2005 8.0.

The first notable activity performed by the DLL is to allocate an area of memory with PAGE\_EXECUTE\_READWRITE protection, where the contents of another region of memory are decrypted and copied. Figure 4 shows the decryption routine from the debugger which, in this case, used the key **sfdvkc9(akuGGHIoLP**. Finally, execution is passed to this area.

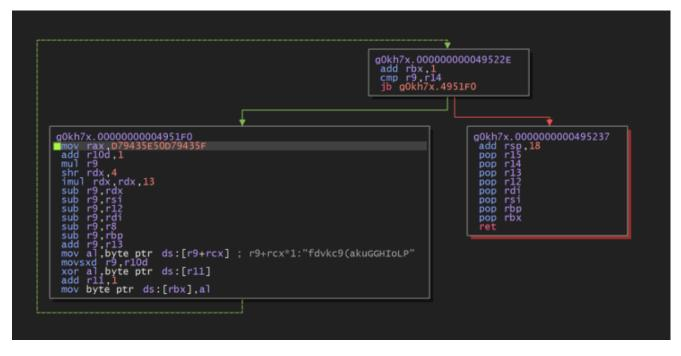


Figure 4 – Decryption routine for the data written in the first VirtualAlloc

Dumping this area of memory revealed executable code that can be decompiled into ASM and statically analyzed. Its function is to load a specific resource of the DLL, decrypt it and pass the execution to it. This decrypted data is Emotet's final DLL.

Figures 5 and 6 show parts of the decompiled dumped code, where the names of Windows APIs are being passed as arguments to a function. This behavior is typically associated with API hashing, a technique used by Emotet to obfuscate the imported libraries.

		mov	dword [var_ch_2], 0x6e0072 ; 'r'
		mov	dword [var_10h], 0x6c0065 ; 'e'
		mov	dword [var_14h], 0x320033 ; '3'
		mov	dword [var_18h], 0x64002e ; '.'
		mov	dword [var_1ch], 0x6c006c ; '1'
		mov	dword [var_sp_38h], 0x65656c53 ; 'Slee'
		mov	byte [var_3ch], 0x70 ; 'p'
		mov	dword [var_sp_50h], 0x64616f4c ; 'Load'
		mov	dword [var_54h], 0x7262694c ; 'Libr'
		mov	dword [var_sp_58h], 0x41797261 ; 'aryA'
		mov	dword [var_sp_40h], 0x74726956 ; 'Virt'
mov	dword [var_70h_2], 0x646e6946 ; 'Find'	mov	dword [var_44h], 0x416c6175 ; 'ualA'
mov	byte [var_6ch], al	mov	dword [var_48h], 0x636f6c6c ; 'lloc'
lea	rdx, [var_sp_20h]	mov	dword [var_80h], 0x74726956 ; 'Virt'
mov	byte [var_52h], al	mov	dword [var_7ch], 0x506c6175 ; 'ualP'
xor	r8d, r8d	mov	dword [var_78h_2], 0x65746f72 ; 'rote'
mov	byte [var_sp_7ch], al	mov	word [var_74h], 0x7463 ; 'ct'
lea	rax, [var_70h_2]	mov	dword [var_20h_2], 0x73756c46 ; 'Flus'
mov	gword [var_sp_28h], rax	mov	dword [var_1ch_2], 0x736e4968 ; 'hIns'
mov	dword [var_bp_6ch], 0x6f736552 ; 'Reso'	mov	dword [var_18h_2], 0x63757274 ; 'truc'
mov	dword [var_68h_2], 0x65637275 ; 'urce'	mov	dword [var_14h_2], 0x6e6f6974 ; 'tion'
mov	word [var_64h], 0x57 ; 'W'	mov	dword [var_10h_2], 0x68636143 ; 'Cach'
mov	dword [var_sp_60h], 0x64616f4c ; 'Load'	mov	dword [var_50h_2], 0x4e746547 ; 'GetN'
mov	dword [var_sp_64h], 0x6f736552 ; 'Reso'	mov	dword [var_4ch], 0x76697461 ; 'ativ'
mov	dword [var_sp_68h], 0x65637275 ; 'urce'	mov	dword [var_bp_48h], 0x73795365 ; 'eSys'
mov	dword [var_60h_2], 0x657a6953 ; 'Size'	mov	dword [var_bp_44h], 0x496d6574 ; 'temI'
mov	dword [var_5ch], 0x6552666f ; 'ofRe'	mov	word [var_40h_2], 0x666e ; 'nf'
mov	dword [var_58h_2], 0x72756f73 ; 'sour'	mov	byte [var_3eh], 0x6f ; 'o'
mov	word [var_bp_54h], 0x6563 ; 'ce'	mov	dword [var_38h_2], 0x416c7452 ; 'Rt1A'
mov	dword [var_sp_70h], 0x6b636f4c ; 'Lock'	mov	dword [var_34h], 0x75466464 ; 'ddFu'
mov	dword [var_sp_74h], 0x6f736552 ; 'Reso'	mov	dword [var_30h_2], 0x6974636e ; 'ncti'
mov	dword [var_sp_78h], 0x65637275 ; 'urce'	mov	dword [var_2ch], 0x61546e6f ; 'onTa'
mov	dword [var_sp_20h], 0xe000e	mov	word [var_28h_2], 0x6c62 ; 'bl'
call	r12	call	fcn.00000a40
<b>F</b> 1	e	<b>F</b> igure <b>C</b>	

Figure 5

Figure 6

Figures 5 and 6 – API hashing used by the executable code in the first VirtualAlloc

The code will allocate a second region of memory with PAGE\_EXECUTE\_READWRITE permissions, where the decrypted contents of a DLL's resource are copied after being decrypted. Figure 7 shows some of the DLL's resources. Highlighted is the resource used by the code, which stands out for two reasons: first, its size is unusually high (amounting to almost one-third of the total file size), and second, its high entropy (7.76) suggests that it may be encrypted.

type (9)	name	file-offset (55)	signature (9)	size (172822 bytes)	file-ratio (34.13%)	entropy	language	first-bytes-hex	first-bytes-text
rcdata	22336	0x000522AC	unknown	158720	31.34 %	7.760	English-US	3E 3C F4 76 68 63 39 28 65 6B 75 47 B8	> < v h c 9 ( e k u G l o P s f d
string-table	3857	0x00050E20	string-table	1250	0.25 %	3.261	English-US	11 00 49 00 6E 00 76 00 61 00 6C 00 69	l.n.v.a.l.i.df.i.l
string-table	3867	0x00051B14	string-table	1220	0.24 %	3.233	English-US	12 00 4E 00 6F 00 20 00 65 00 72 00 72	Noerroroc
string-table	3858	0x00051304	string-table	794	0.16 %	3.025	English-US	18 00 50 00 6C 00 65 00 61 00 73 00 65	Pleaseente
icon	1	0x0005041C	icon	744	0.15 %	2.824	English-US	28 00 00 00 20 00 00 00 40 00 00 00 01	( @
string-table	3859	0x00051620	string-table	732	0.14 %	3.170	English-US	17 00 55 00 6E 00 65 00 78 00 70 00 65	Unexpected
dialog	102	0x0005082C	dialog	660	0.13 %	3.239	English-US	01 00 FF FF 00 00 00 00 00 00 04 00 C0	
string-table	3868	0x00051FD8	string-table	612	0.12 %	3.095	English-US	12 00 4E 00 6F 00 20 00 65 00 72 00 72	Noerroroc
bitmap	129	0x0004FFF8	bitmap	552	0.11 %	3.097	English-US	28 00 00 00 36 00 00 00 10 00 00 00 01	(6
string-table	3843	0x00050C8C	string-table	402	0.08 %	3.086	English-US	1E 00 4E 00 6F 00 20 00 65 00 72 00 72	Noerrorm
icon	2	0x00050704	icon	296	0.06 %	2.558	English-US	28 00 00 00 10 00 00 00 20 00 00 00 01	(
cursor	3	0x0004ED38	cursor	308	0.06 %	3.027	English-US	02 00 02 00 28 00 00 00 20 00 00 00 40	( @
cursor	5	0x0004EF20	cursor	308	0.06 %	2.340	English-US	0F 00 14 00 28 00 00 00 20 00 00 00 40	( @

Figure 7 – DLL's resource: highlightedis the encrypted resource copied by the loader

The decryption routine of the last stage DLL is shown in Figure 8, along with a view of the memory dump where the MZ header is being written.

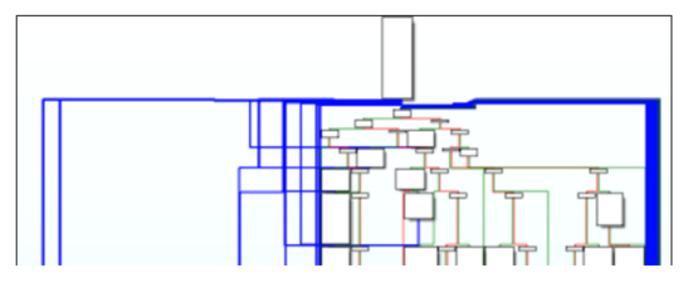
	0000021093630423 div r15 add r8d,r9d mov al.byte ptr ds:[rdx+r13] ; rdx+r13*1:"sfdvkc9(akuGGHI mov pte ptr ds:[rcx],a] add rcx,r9 cmp r8d,r14d jb 2109363041E	oLP"
000002109363041E movsxd rax,r&d xor edx,edx		000002109363043A xor r13d r13d cmp gword ptr ss:[rbp],r13 je 21093630A23
		F
🛄 Dump 1 🛄 Dump 2 🛄 Dump :	3 🛄 Dump 4 🛄 Dump 5 👹 Watch 1 🖂 Locals 🔅	Struct
Address Hex   0000021093640000 4D 5A 90 00 03 00 00   0000021093640000 B8 00	0 00 40 00 00 00 00 00 00 00	

Figure 8 – Emotet's final stage being decrypted and written in memory

This memory area is Emotet's final payload, a DLL. Through a third call to VirtualAlloc, its sections will be mapped to another region of memory to fix relocations, and then executed.

Emotet's payload is a 64-bit DLL compiled on April 19, 2022, at 15:25:49 (UTC) (0x625ED47E). The original filename, as is typical with the recent Emotet version, is **Y.dll**. It contains many encrypted strings, which will be decrypted at runtime. Some of them are Emotet's configuration (mainly, the network encryption keys) and a list of command-and-control (C2) IP addresses and ports, usually stored in the **.data** section.

To further hinder static analysis, the malware authors used control flow obfuscation techniques. Figure 9 shows an example of this in the disassembler.



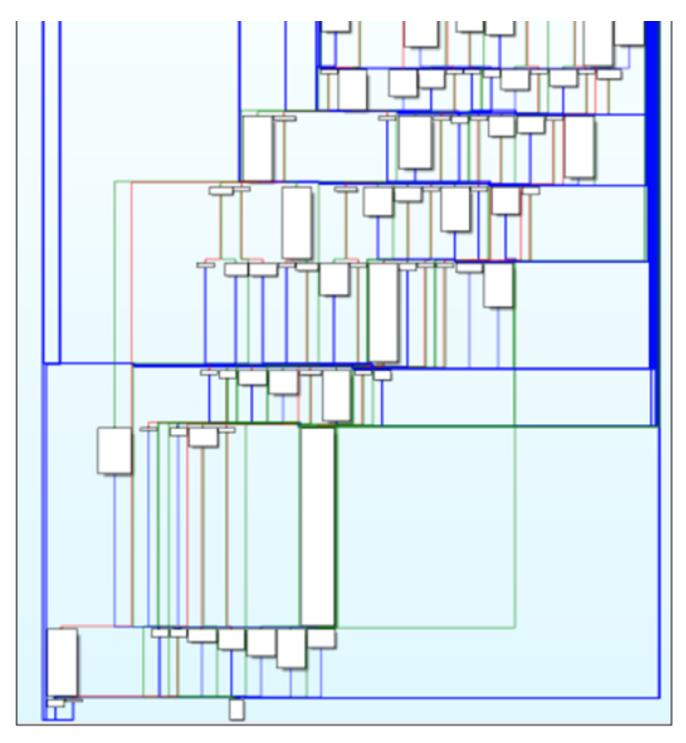


Figure 9 – Example of control flow obfuscation iused by the loader

Emotet establishes and maintains persistence on the compromised system by creating a key in **HKCU\SOFTWARE\Microsoft\Windows\CurrentVersion\Run**. It instructs the system on startup to run a randomly named copy of the loader that it has placed in the temp folder (Figure 10).



Figure 10 – Registry key created for persistence

If the loader is executed with administrative privileges, it creates a new service that executes a copy of the malware (Figure 11).

	suuxxsgmujazna.qiv	 Name	Type	Data
>	EVENC	ab (Default)		(value not set)
21	swenum	Description	REG SZ	Provides infrastructure support for the Microsoft Store. This service is started on demand and if disabled applications bought using Windows Store will not behave correctly
>	swprv	*DisplayName		salosgmilaina.giv
1	Synth3dVsc	TI EmorControl		0.0000000 (0)
> 1	SysMain	at ImagePath		C/Windows/system32/vegsvr32.exe "C/Windows/system32/Picpehvyksamb/suuosgmujazna.qiv"
2	SystemEventsBroker			
51	TabletInputService	ObjectName		LocalSystem
3	TapiSrv	10 Start		0x0000002 (2)
51	Tcpip	Type	REG_D	0x00000010 (16)

Figure 11 – Service created when emotet is run with administrative privileges

Emotet's successful installation will register the compromised host to a C2 server. An initial AES-encrypted HTTP POST request containing information about the host is made to the C2 which, in turn, will respond with a command to execute. Commands can be divided into four main categories (Table 1).

Command

Do nothing (sleep)

Update or remove the binary

Load a module

Download and execute an EXE or a DLL

Table 1 – Command execution categories from C2 server

Modules are one of the key aspects of Emotet's core functionality. They allow for greater control of the compromised host without the need to add malicious functionality to the loader. In fact, they are received by the C2 and are executed in-memory, leaving no trace on disk. Modules evolve continuously, with new ones being added regularly by the authors, and more notorious ones being used more often (Table 2).

Feature

Credentials stealing for various email clients and browsers

Spam and reply-chain malspam

Network traffic proxying

Moving laterally through SMB

Table 2 – Representative Features of Modules

Countermeasures

Below is some guidance on the detection and prevention of Emotet infections. It is important to note that Emotet is an endpoint threat spread via email, therefore endpoint detection and response (EDR) and antivirus tooling is imperative to disrupting this threat. Many of these recommendations can also be applied to other forms of email-borne malware.

## Detection

Understanding the initial infection vector is critical to detecting Emotet infections at the earliest opportunity. Emotet developers continue to experiment with methods of infection, and as such, it is important to test and develop detection methods as the threat changes. For example, consider using MITRE ATT&CK mapping for Emotet malware (Table 3).

**MITRE Techniques** 

T1552.001, Credentials In Files	T1552.001,Credentials In Files
T1021.002,SMB/Windows Admin Shares	T1555.003, Credentials from Web Browsers
T1547.001,Registry Run Keys / Startup Folder	T1065,Uncommonly Used Port
T1114.001,Local Email Collection	T1560, Archive Collected Data
T1210, Exploitation of Remote Services	T1003.001,LSASS Memory
T1059.001,PowerShell	T1087.003,Email Account
T1566.002,Spearphishing Link	T1566.001,Spearphishing Attachment
T1055.001, Dynamic-link Library Injection	T1053.005,Scheduled Task

T1204.002,Malicious File	T1057, Process Discovery
T1027,Obfuscated Files or Information	T1059.003,Windows Command Shell
T1110.001,Password Guessing	T1573.002,Asymmetric Cryptography
T1047,Windows Management Instrumentation	T1059.005,Visual Basic
T1204.001,Malicious Link	T1078.003,Local Accounts
T1571,Non-Standard Port	T1094,Custom Command and Control Protocol
T1027.002,Software Packing	T1041,Exfiltration Over C2 Channel
T1043,Commonly Used Port	T1040,Network Sniffing

## Table 3 – MITRE ATT&CK mapping

## **Endpoint Detection**

Since malicious email delivery may not always be preventable, detection of Emotet at the earliest opportunity is key for rapid containment and remediation. Below are some early detection opportunities:

## T1566.001 – Spear Phishing Attachment and Child Processes

- Detect execution of Excel 4.0 macros
- Detect Office spawning subprocesses such as CMD.exe, PowerShell\*.exe, wscript.exe, cscript.exe, mshta.exe, wmic.exe, msbuild.exe
- Emotet has previously exploited CVE-2017-11882, a remote code execution flaw in the Microsoft Equation Editor. Detection network connections from **eqnedt32.exe** can be an indicator of exploit.

## T1059.005 – Visual Basic

Emotet is still delivering malicious documents which use Excel 4.0 and VBA macros.

Detect Visual Basic spawning child processes such as CMD.exe, PowerShell\*.exe, wscript.exe, cscript.exe, mshta.exe, wmic.exe, msbuild.exe, certutil.exe

## T1059.001 – PowerShell Execution

- PowerShell executing encoded commands
- PowerShell obfuscation methods, detect scripts that include ".value.tostring"
- PowerShell connecting to the internet, specifically TCP client connections, and "iex" execution

## T1055.001 – Dynamic-link Library Injection:

Emotet will use "living off the land" binaries (LOLBins) to perform DLL injection.

- Detect DLL proxy execution via calls to **mavinject.exe** and **mavinject32.exe** processes from **appvcleint.exe**
- Detect DLL proxy execution via calls to rundll32.exe

## Prevention

- Consider deploying endpoint detection and response (EDR) and next generation antivirus (NGAV) to all devices within your environments to allow for early detection.
- Review inbound email policy and consider quarantining attachments from unknown or untrusted senders.
- Block users from opening non-standard files such as the following:
- .iso, .dll, .jar, .js, .lib, .mst, .msp, .bat, .cmd, .com, .cpl, .msi, .msix.
- Run awareness campaigns for this latest Emotet tactic. The download link phishing page may reference the organization and user by name, increasing the apparent legitimacy.
- Adhere to the principle of least privilege, so you can significantly reduce the potential damage an attacker can inflict.

## Remediation

Treat any Emotet infection as a potential precursor to a ransomware event. Immediately initiate incident response playbooks. Consider including the following steps to contain an Emotet infection:

• Isolate the affected endpoint.

- Consider all data, including emails, passwords, accounts, and documents on the affected endpoint as being at-risk, until verified with network logs or DFIR investigation of the endpoint.
- Identify the email which delivered Emotet.
- Search mail system for matching emails which were sent to other staff members and remove the emails from their inbox.
- Block the sender.

Inspect logs for Emotet spreading via internal emails, SMB, WMIC, or PsExec.

## Conclusion

The ongoing development of Emotet reflects a significant time investment by the developers. Emotet changed regularly before the takedown by law enforcement on April 25, 2021, but the cadence of updates and spam campaigns has rapidly increased since its resurgence in November 2021.

The latest shift away from its reliance on malicious documents or Excel spreadsheets demonstrates that the operators believe they will see diminishing returns from using maldocs. This could be because they have seen reduced effectiveness in malware delivery or installation. They may also wish to preempt coming changes that Microsoft has announced in the way Windows handles documents with the <u>Mark of the Web (MOTW)</u> by automatically disabling execution of macros on files downloaded from the internet.

We have observed other actors exploring new ways of delivering malware to victims:

- Use of .ISO containers to remove MOTW from documents or to bypass inline email defenses, which has notably been used by the IcedID malware
- Continued use of password-protected .zip attachments, as these are typically unable to be inspected by inline email security tooling

Although undoubtedly bruised by last year's disruption, Emotet is certainly not dead. We assess that the Emotet developers will likely keep experimenting with new infection chains at this increased cadence. We also assess that the Emotet operators will move forward with large spam campaigns in order to rebuild the botnet, thus allowing them to sell the initial access they have gained to realize their return on investment.

# Stay Ahead with Kroll

## Cyber Risk

Incident response, digital forensics, breach notification, managed detection services, penetration testing, cyber assessments and advisory.

Enlist experienced responders to handle the entire security incident lifecycle.

## Incident Response Plan Development

You learn today that your organization is facing some kind of cyber incident. Could be ransomware, highjacked O365 email account, PII or PHI exfiltrated, misconfigured network settings exposing data, etc. What do you do first?

## Data Breach and Loss Statistics

Reduce the cost of lost business from a data breach with a sound data breach response plan.

## Malware Analysis and Reverse Engineering

Kroll's Malware Analysis and Reverse Engineering team draws from decades of private and public-sector experience, across all industries, to deliver actionable findings through in-depth technical analysis of benign and malicious code.

## Kroll Responder

Stop cyberattacks. Kroll Responder managed detection and response is fueled by seasoned IR experts and frontline threat intelligence to deliver unrivaled response.

## Managed Services

Processes and strategies to optimize information produced through M&A, divestures and integration.

## Incident Response and Litigation Support

Kroll's elite security leaders deliver rapid responses for over 3,200 incidents per year and have the resources and expertise to support the entire incident lifecycle.

## Malware and Advanced Persistent Threat Detection

Our expertise allows us to identify and analyze the scope and intent of advanced persistent threats to launch a targeted and effective response.

## **Computer Forensics**

Kroll's computer forensics experts ensure that no digital evidence is overlooked and assist at any stage of an investigation or litigation, regardless of the number or location of data sources.