
Gh0stCringe RAT Being Distributed to Vulnerable Database Servers

ASEC asec.ahnlab.com/en/32572/

March 16, 2022



The ASEC analysis team is constantly monitoring malware distributed to vulnerable database servers (MS-SQL, MySQL servers). This blog will explain the RAT malware named Gh0stCringe^[1].

Gh0stCringe, also known as CirenegRAT, is one of the malware variants based on the code of Gh0st RAT. It was first discovered in December 2018, and it is known to have been distributed via SMB vulnerability (using the SMB vulnerability tool of ZombieBoy).^[2] Since then, no direct relationship has been found, but it was mentioned in the KingMiner CoinMiner analysis report^[3] published in June 2020.

Gh0stCringe RAT that is recently being discovered is being distributed to vulnerable database servers. Gh0stCringe-related logs in AhnLab's ASD show that logs were not only created by the sqlservr.exe process (MS-SQL server) but also by the MySQL server process for Windows environment (see figure below).

mysqld.exe	N/A	Creates executable file	Creates executable file	Target mcsql.exe
mysqld-nt.exe	N/A	Creates executable file	Creates executable file	Target mcsql.exe
sqlservr.exe	N/A	Creates executable file	Creates executable file	Target mcsql.exe

Figure 1. Gh0stCringe RAT creation logs

Considering the fact that MySQL servers are targets of attack in addition to MS-SQL servers, it can be assumed that Gh0stCringe targets poorly-managed DB servers with vulnerable account credentials.

Since database servers with vulnerable account credentials usually become targets of various attackers and malware, many different malware infection logs were found. In fact, the typical attack path of KingMiner malware that was mentioned above was an attack against SQL servers with vulnerable account credentials. Furthermore, the infection log of systems installed with Gh0stCringe shows a history of infection from different malware other than KingMiner such as Vollgar CoinMiner^[4] that are distributed through brute force attacks.

Gh0stCringe was created based on the source code of publicly released Gh0st RAT. The following is a comparison between the CFileManager::OpenFile() function of Gh0st RAT that was publicly released and the function of Gh0stCringe. It shows that a part of the source code was used without modifications. Note that unlike normal variants where the majority of their codes is similar to the original code based on the Gh0st RAT source code, the majority of Gh0stCringe codes is unique just like how Gh0stCringe has its own name.

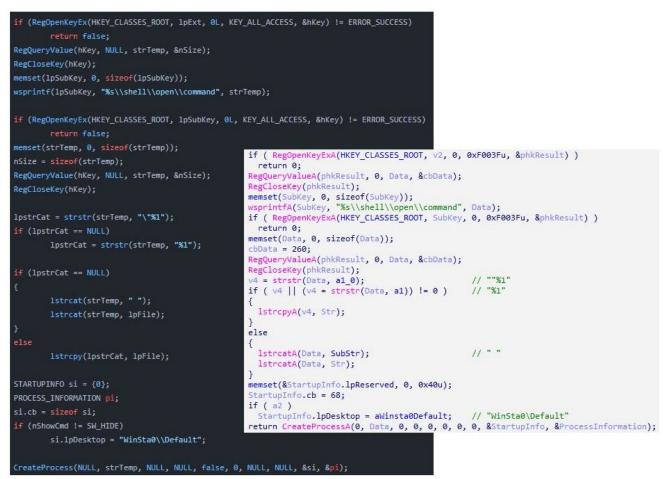


Figure 2. Gh0stCringe that utilizes Gh0st RAT source code

As its name suggests, Gh0stCringe RAT is a RAT malware that connects to the C&C server and performs various malicious behaviors by receiving commands from the attacker. The attacker can designate various settings to Gh0stCringe just like other RAT malware. The explanations in this blog are based on the analyzed sample.

The following is settings data of various features that can be performed when executed in addition to the C&C commands. There are 7 settings, and the malware performs different behaviors depending on the configured data.

```
.data:10011FB2
                               db
                                     0
.data:10011FB3
                               db
                                     0
.data:10011FB4 conf selfCopy
                               dd 1
                                                       ; DATA XREF: fn installService+4281r
                                                      ; DllMain(x,x,x)+4161r
.data:10011FB4
                                                       ; DATA XREF: FUCKYOU:loc 100072481r
.data:10011FB8 conf execMode
                               db 2
.data:10011FB8
                                                       ; FUCKYOU:loc 100072D31r ...
.data:10011FB9
                               align 2
.data:10011FBA conf fileAppend dw 0
                                                      ; DATA XREF: gh0st SaveToFile1r
.data:10011FBC conf AntiAnalysis dd 1
                                                       ; DATA XREF: FUCKYOU+3F1r
.data:10011FBC
                                                       ; DllMain(x,x,x)+321r
.data:10011FC0 conf_offlineKeylogger dd 0
                                                      ; DATA XREF: thread main+9C1r
.data:10011FC4
                               align 8
.data:10011FC8 conf killRundll32 dd 0
                                                      ; DATA XREF: FUCKYOU:loc 1000723Etr
.data:10011FC8
                                                       ; DllMain(x,x,x):loc 10007BEAtr
.data:10011FCC conf_fileAttr
                               dd 7
                                                       ; DATA XREF: fn_installService+1A91r
.data:10011FCC
                                                       ; FUCKYOU+9110 ...
.data:10011FD0
                               db
                                     0
```

Figure 3. Gh0stCringe settings data

- **Self-copy** [On/Off]: If turned on, copies itself to a certain path depending on the mode.
- **Mode of execution** [Mode]: Can have values of 0, 1, and 2. See below for explanations on the modes.
- File size change [Size]: In Mode #2, the malware copies itself to the path '%ProgramFiles%\Cccogae.exe', and if there is a set value, it adds junk data of the designated size to the back of the file.
- Analysis disruption technique [On/Off]: Obtains the PID of its parent process and the explorer.exe process. If it results in a value of 0, terminates itself.
- Keylogger [On/Off]: If turned on, keylogging thread operates.
- **Rundll32 process termination** [On/Off] If turned on, executes 'taskkill /f /im rundll32.exe' command to terminate the rundll32 process that is running.
- Self-copy file property [Attr]: Sets property to read-only, hidden, and system (FILE_ATTRIBUTE_READONLY|FILE_ATTRIBUTE_HIDDEN|FILE_ATTRIBUTE_SYSTEM).

The keylogging feature can operate by receiving a command from the C&C server, and it can also be activated depending on the settings data. Unlike Gh0st RAT which uses the Windows Hooking method (use of SetWindowsHookEx() API), Gh0stCringe uses the keylogging technique of Windows Polling method (using GetAsyncKeyState() API).

```
Sleep(0xAu);
if ( lstrlenA(String) )
{
  if ( CKeyboardManager::SaveInfo() )
  {
    CKeyboardManager::SaveToFile(asc 100118AC);
   CKeyboardManager::SaveToFile(String);
  }
  else
  ł
    CKeyboardManager::SaveToFile(String);
  }
 memset(String, 0, sizeof(String));
}
v2 = 0;
                                                     Figure 4. Keylogging that uses
while (1)
 KeyState = GetKeyState(16);
 v4 = dword 100113DC[v2];
 v5 = KeyState;
 if ( ((GetAsyncKeyState(v4) >> 8) & 0x80u) == 0 )
  ł
    v6 = v8[v4];
    if ( v6 )
    {
      v8[v4] = 0;
      if ( v4 == 8 )
      ł
        lstrcatA(String, String2);
        CKeyboardManager::SaveToFile(String);
```

GetAsyncKeyState() API

The malware saves logged user key inputs to the path '%SystemDirectory%\Default.key' by single-byte XOR encoding similarly to Gh0st RAT. In this case, 0x62 was used as the key.

```
FileA = CreateFileA(Buffer, 0x40000000u, 2u, 0, 4u, 0x80u, 0);// "C:\Windows\System32\Default.key"
NumberOfBytesWritten = 0;
if ( GetFileSize(FileA, 0) < 0x3200000 )</pre>
  SetFilePointer(FileA, 0, 0, 2u);
size_keylog = lstrlenA(data keylog);
lpEncodeBuffer = operator new(size keylog);
lpEncodeBuffer 1 = lpEncodeBuffer;
if ( size keylog > 0 )
{
  v1 = (data_keylog - lpEncodeBuffer);
  do
  {
    *lpEncodeBuffer = lpEncodeBuffer[v1] ^ 0x62;
    ++lpEncodeBuffer;
    --size_keylog;
  }
  while ( size keylog );
}
nLength = lstrlenA(data keylog);
WriteFile(FileA, lpEncodeBuffer_1, nLength, &NumberOfBytesWritten, 0);
```

Figure 5. XOR encoding with 0x62

Gh0stCringe supports four different modes. The three modes are the values of the settings data mentioned above, which were 0, 1, and 2. In addition to them, the malware is executed in an exclusive mode in Windows 10 version. All modes ultimately communicate with the C&C server and perform commands, but there are differences in their features related to maintaining persistence.

- **Mode #0**: If the 'Rsuyke mkgcgkuc' service does not exist, the malware creates the service but does not register it in a proper way. If the self-copy setting is turned on, the malware copies itself to the path %ProgramFiles% with a random name. As the created service is not registered in a proper way and the malware does not use additional techniques such as Run Key registration, persistence is not maintained.
- **Mode #1**: Just like in Mode #0, the malware creates an abnormal 'Rsuyke mkgcgkuc' service. It registers the service to HKLM Run Key, enabling it to maintain persistence.
- Mode #2: The malware copies itself to the path %ProgramFiles%\Cccogae.exe' and registers to 'Rsuyke mkgcgkuc' service. When it executes the service, it gives 'Win7' as the argument and executes Gh0stCringe. As the service is registered in a proper way, persistence is maintained. Additionally, if the self-copy settings is turned on, it copies itself to the path '%SystemDirectory%[Random].bak'.
- Mode Windows 10: It registers to HKCU Run Key, enabling it to maintain persistence.

이름	종류	데이터	
赴 (기본값)	REG_SZ	(값 설정 안 됨)	
et ConnectGroup	REG_SZ	Default	
ab Description	REG_SZ	Ekcewq wqqemkmcsukuwyqyqc	
ab DisplayName	REG_SZ	Yckumm yakucega	
🕫 ErrorControl	REG_DWORD	0x00000001 (1)	Figure 6. Rsuyke
🔀 FailureActions	REG_BINARY	80 51 01 00 00 00 00 00 00 00 00 00	i igure o. Rouyke
ab ImagePath	REG_EXPAND_SZ	C:\Program Files\Cccogae.exe	
ab MarkTime	REG_SZ	2022-03-07	
ab ObjectName	REG_SZ	LocalSystem	
🕮 Start	REG_DWORD	0x0000002 (2)	
腿 Туре	REG_DWORD	0x00000110 (272)	

mkgcgkuc service registered in a proper way

After the initial routine, it connects to the C&C server and communicates periodically, waiting for the attacker's command. Apart from the command perform routine, it collects the following information of the infected system on initial connection and sends it to the C&C server.

Offset	Size	Description
+0x0000	0x01	0xC8
+0x0001	0x07	"Default"
+0x0024	0x04	IP address of the infected system
+0x0028	0x04	Host name of the infected system
+0x005C	0x9C	Windows ver.
+0x00F8	0x04	Number of CPUs (MB)
+0x010C	0x04	CPU speed (GHz)
+0x0114	0x04	Network performance

Offset	Size	Description
+0x0118	0x04	Number of webcams
+0x011C	0x04	Wow64 availability
+0x0120	0x04	Memory capacity (MB)
+0x0124	0x04	Local disk capacity (MB)
+0x0128	0x04	Date of malware installation
+0x0159	N/A	List of installed security products
+0x01BE	N/A	Certain data area (not used)
+0x0204	0x04	Network interface speed (Mbps)
+0x0208	0x04	"V9.0"
+0x0228	0x04	Whether there were key inputs in the last 3 minutes

Table 1. Structure of data collected from the infected system

The most noticeable collected data is the list of installed security products. The malware scans the names of the currently running processes compares them to the following list, and if they match, it records the information and sends it to the C&C server.

A 000000012204	000010012204	0	BaiduSdSvc.exe	
A 00000001221C	00001001221C	0	ServUDaemon.exe	
A 000000012238	000010012238	0	DUB.exe	
A 00000001224C	00001001224C	0	1433.exe	
A 000000012260	000010012260	0	S.exe	
A 000000012274	000010012274	0	pfw.exe	
A 00000001228C	00001001228C	0	MPMon.exe	
A 0000000122A4	0000100122A4	0	FYFireWall.exe	
A 0000000122C0	0000100122C0	0	kpfwtray.exe	
A 0000000122DC	0000100122DC	0	rfwmain.exe	
A 0000000122E8	0000100122E8	0	Outpost Firewall	
A 0000000122FC	0000100122FC	0	outpost.exe	
A 000000012308	000010012308	0	Comodo	
A 000000012310	000010012310	0	cpf.exe	
A 000000012318	000010012318	0	Kaspersky	Figure 7. A
A 000000012324	000010012324	0	avp.exee	-
A 000000012330	000010012330	0	ZoneAlarm	
A 00000001233C	00001001233C	0	vsmon.exe	
A 000000012348	000010012348	0	F-Prot AntiVirus	
A 00000001235C	00001001235C	0	F-PROT.exe	
A 000000012368	000010012368	0	Avira Antivir	
A 000000012378	000010012378	0	avgaurd.exe	
A 000000012384	000010012384	0	Mcafee	
A 00000001238C	00001001238C	0	Dr.web	
A 000000012394	000010012394	0	spidernt.exe	
A 0000000123A4	0000100123A4	0	AVG Anti-Virus	
A 0000000123B4	0000100123B4	0	avg.exe	
A 0000000123BC	0000100123BC	0	Symantec Norton	
A 0000000123CC	0000100123CC	0	ccapp.exe	
security pro	ducts			

Figure 7. A part of the list of scanned

The original Gh0st RAT uses a signature string called "**Gh0st**" just like its name to communicate with the C&C server. The following is the routine that decides on the "Gh0st" string via PacketFlag in the original Gh0st RAT.

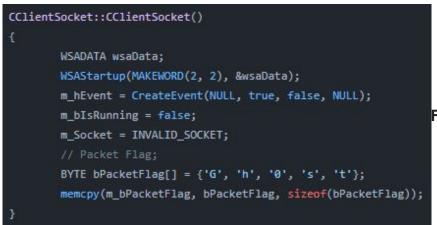


Figure 8. Gh0st signature

string

The following is the packet structure of Gh0stCringe before its encryption. The information of the infected system listed above was a 0x22C size, and additional data of a 0xF size was added in the front. The **"xy** " string (first 3 bytes 0x787920) is the signature string of Gh0stCringe.

Address	Hep	c du	ump													197	AS	CII			
00240000	78	79	20	3B	02	00	00	2C	02	00	00	01	00	00	00	C8	xy	1	100	r É	1
00240010	44	65	66	61	75	6C	74	00	00	00	00	00	00	00	00	00	De	faul	t		
00240020	00	00	00	00	00	00	00	00	00	00	00	00	00	00	00	00					
00240030	00	00	00	90	90	90	90	75	73	65	72	4E	61	6D	65	00			use	rName	
00240040	00	00	00	00	00	00	00	00	00	00	00	00	00	00	00	00					
00240050	00	00	00	00	00	00	00	00	00	00	00	00	00	00	00	00					
00240060	00	00	00	00	00	00	00	00	00	00	00	90	00	00	00	06				œ —	
00240070	00	00	00	01	00	00	00	B1	1D	00	00	02	00	00	00	00		Г	±	٦	
00240080	00	00	00	00	00	00	00	00	00	00	00	00	00	00	00	00					
00240090	00	00	00	00	00	00	00	00	00	00	00	00	00	00	00	00					Figure 9. Packet
002400A0	00	00	00	00	00	00	00	00	00	00	00	00	00	00	00	00					
002400B0	00	00	00	00	00	00	00	00	00	00	00	00	00	00	00	00					
002400C0	00	00	00	00	00	00	00	00	00	00	00	00	00	00	00	00					
002400D0	00	00	00	00	00	00	00	00	00	00	00	00	00	00	00	00					
002400E0	00	00	00	00	00	00	00	00	00	00	00	00	00	00	00	00					
002400F0	00	00	00	00	00	00	00	00	00	00	00	00	00	00	00	01				Г	
00240100		00	00	00	01	01	1E	31	00	00	00	00	00	00	00	00		FF	1		
00240110	00	00	00	00	00	00	00	00	00	00	00	00	00	55	40	00				U@	
00240120	00	00	00	15	07	00	00	00	00	00	00	00	00	00	00	FF				ÿ	
00240130	07	00	00	99	9F	00	00	32	30	32	32	2D	30	33	2D	30	•	ΨŸ	202	2-03-0	

structure of Gh0stCringe before encryption

The following table provides the details on the structure of the packet before its encryption:

Offset	Size	Data	Description
+0x00	0x03	"ху "	Signature string
+0x03	0x04	0x0000023B	Total packet size
+0x07	0x04	0x0000022C	Size of data to be sent
+0x0B	0x04	0x0000001	Hard-coded data

Offset	Size	Data	Description
+0x0F	Variable	Variable	Data collected from the infected system

Table 2. Packet structure

The data that has been created goes through a self-encoding method and is ultimately encrypted. The following is the packet encryption routine and the packet created through this process to be sent to the C&C server:

oacket_enco for (i = 0 *(i + arg); i buf	< ar) =	'g_s (*(ize i +	; ++ arg	i) _but	F) -	0x4	ŀ6) ^	0x	19;	Fig	jure	9 10	. Pa	ack	et encryp	tion	routi
same service sources	100																		
Stream Conte 00000000 0000010 00000020 0000030 00000050 00000050 00000000 00000000	ent 2b e7 a33 a33 a33 a33 a33 a33 a33 a33 a33 a3	2a a 3 3 3 3 3 5 3 3 3 3 3 3 3 3 3 3 3 3 3	C39333333329233333333333333333333333333	ec2a3533322a33323a33333333333333333333333	a 5 a a a a 4 a a a a a a a a a a a a a	3f 33 33 33 66 33 33 33 33 33 33 33 33 33	37 33 33 33 33 33 33 33 33 33 33 33 33 3	a363333723333333333333333333333333333333	34 33 33 20 23 33 33 33 33 33 33 33 33 33 33 33 33	a306333344333333333333335334e33333333333333	a 3 5 3 3 3 3 C 3 3 3 3 3 3 3 3 3 3 3 3 3	a311a34f533a3a3a3a3a3aaafe33aeaaaaaaaaaaaaaaaaa	a3 22 33 33 22 33 33 33 33 33 33 33 33 33	a3 a2 a3	a30633333333333333333333333333333333333	a3 a3 394 a 33 33 33 33 33 33 33 33 33 33 33 33 3	+*9.6?7. 	4.5.)
00000200	a3 a3				a3 a7			a3 09					a3 a3						
00000220	a3	a3	a3	a3	a3	a3	a3	a3	a3	a3	a3		a3						
00000230					a3					a3									

Figure 11. Encoded information of the infected system to be sent to C&C server The following is a list of various commands that can be received from the C&C server and performed. Some of the commands of Gh0stCringe exist in the original Gh0st RAT, but there are many unique commands as well.

Performing Commands

 Downloader: Downloads additional payload from the C&C server and executes it. Can send specific arguments. - Connecting to a specific URL: Connects to a specific website via Internet Explorer There is an option to hide the window so that the user does not notice it.

– Destroying MBR

Stealing Information

 – Keylogging: Regardless of whether there is settings data or not, keylogging can be performed by the C&C server's command.

- Stealing clipboard: Steals the saved data to the current clipboard.

Collecting Tencent-related file information: Collects the list of files in the path
 '%APPDATA%\Tencent\Users\', and it is assumed that it would normally include user data related to QQ Messenger.

Self-Control

- Update: Updates the malware

– **Uninstall**: Deletes the registered service and self-deletes using a batch file. Also deletes the keylogging data Default.key file.

– **Service control**: Changes the 'Host' or 'ConnectGroup' item for the malware service ('Rsuyke mkgcgkuc').

- Event Cleanup

- **Registering Run Key**: Registers Run Key for the path 'C:\Program Files\Common Files\scvh0st.exe'.

System Control

- Terminating system
- Rebooting NIC

Additional Module Control

Downloads an additional module from the C&C server to memory and loads it to call the following export function. Judging by the export function, the first module appears to be a proxy-related module, and the second module appears to be a Plugin module with additional features.

- Module #1: Export function OpenProxy(), CloseProxy()
- Module #2: Export function PluginMe()

Others

- Scanning whether a certain process is running
- Scanning for the existence of certain Windows
- Writing for a certain registry: 'HKLM\SYSTEM\Clore / Clore'
- Message pop-up

Typical attacks that target database servers (MS-SQL, MySQL servers) include brute force attacks and dictionary attacks to systems where account credentials are poorly being managed. Although it seems like these methods make up the majority of the attacks, there can be vulnerability attacks against systems where their vulnerability has not been patched.

In the case of MS-SQL servers, servers that have been installed by ERP and work-purpose solutions are being targeted by attackers in addition to the servers that are established normally. Because of this, administrators should use passwords that are difficult to guess for their accounts and change them periodically to protect the database server from brute force attacks and dictionary attacks, and maintain the latest patch to prevent vulnerability attacks. Administrators should also use security programs such as firewalls for database servers accessible from outside to restrict access of external attackers.

AhnLab's anti-malware software, V3, detects and blocks the malware above using the aliases below.

[File Detection]

- Backdoor/Win.Gh0stRAT.C4976413 (2022.02.19.00)
- Backdoor/Win.Gh0stRAT.C4976420 (2022.02.19.00)

[IOC]

MD5

- bd8611002e01d4f9911e85624d431eb0
- 9adc9644a1956dee23c63221951dd192
- 782cbc8660ff9e94e584adfcbc4cb961

C&C

- tuwu.meibu[.]net:2220

- 172.86.127[.]224:8000

[References]

[1] https://twitter.com/James_inthe_box/status/1125004664041197568

[2] https://www.binarydefense.com/gh0stcringeformerly-cirenegrat/

[3] <u>https://www.sophos.com/en-us/medialibrary/pdfs/technical-papers/sophos-labs-kingminer-botnet-report.pdf</u>

[4] https://www.guardicore.com/blog/vollgar-ms-sql-servers-under-attack/

Subscribe to AhnLab's next-generation threat intelligence platform 'AhnLab TIP' to check related IOC and detailed analysis information.

Categories: Malware Information

Tagged as:<u>BruteForcing</u>, <u>Database</u>, <u>Dictionary Attack</u>, <u>Gh0stCringe</u>, <u>Gh0stCringeRAT</u>, <u>Gh0stRAT</u>, <u>MS-SQL</u>, <u>MSSQL</u>