Weaponization of Excel Add-Ins Part 1: Malicious XLL Files and Agent Tesla Case Studies

unit42.paloaltonetworks.com/excel-add-ins-malicious-xll-files-agent-tesla/

Yaron Samuel

January 25, 2022

By Yaron Samuel

January 25, 2022 at 6:00 AM

Category: Malware

Tags: AgentTesla, Cortex, Dridex, Macros, Microsoft Excel, next-generation firewall, WildFire



This post is also available in: 日本語 (Japanese)

Executive Summary

Between July 27 and Dec. 1, 2021, Unit 42 researchers observed a new surge of Agent Tesla and Dridex malware samples, which have been dropped by Excel add-ins (XLL) and Office 4.0 macros. We have found that the Excel 4.0 macro dropper is mainly used to drop Dridex, while the XLL droppers are used to drop both Agent Tesla and Dridex. While malicious XLL files have been known for quite some time, their reappearance in the threat landscape is a new trend and possibly indicates a shift toward this infection vector.

The XLL files we observed were mainly distributed via emails that contain price quote luring contents sent from an abcovid[.]tech email address with the email subject "INQUIRY." Targets of these emails include organizations in the following sectors: manufacturing; retail; federal, state and local government; finance; pharmaceuticals; transportation; education; and several others across the United States, Europe and Southeast Asia. Furthermore, some of the malicious XLL files we have seen abuse a legitimate open-source Excel add-in framework named <u>Excel-DNA</u>.

This blog is the first of a two-part series. Here, we take a look into the XLL file attributes, the abused legitimate open-source framework and the final Agent Tesla payload. The second part of the series will deal with the other infection flows, the XLL and Excel 4 (XLM) droppers that deliver Dridex samples.

Palo Alto Networks customers receive protections against the attacks discussed here through <u>Cortex</u> <u>XDR</u> or the <u>WildFire</u> cloud-delivered security subscription for the <u>Next-Generation Firewall</u>.

Types of Attacks CoveredMalware, Agent TeslaRelated Unit 42 TopicsDridex, Macros

Table of Contents

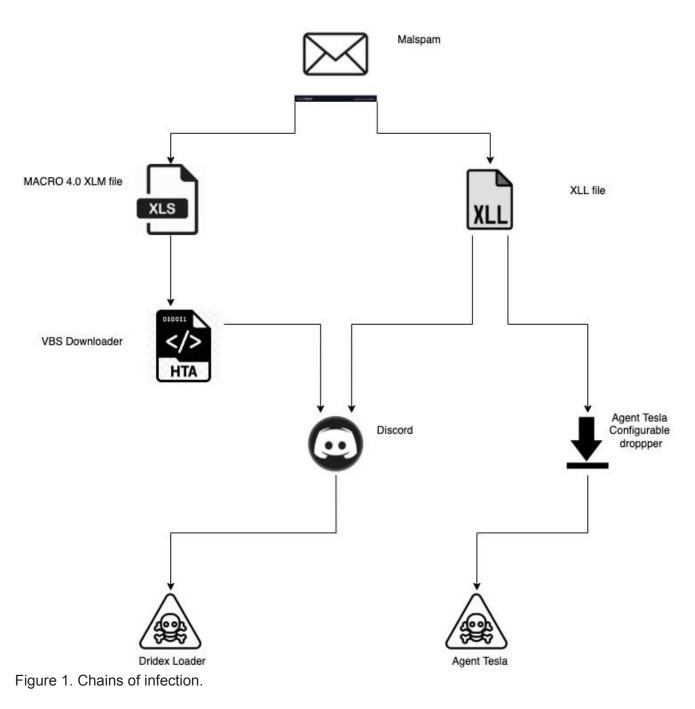
Chains of Infection
What Is XLL Again?
Malicious Excel Add-In (XLL) Dropper
• Excel-DNA
<u>Jack Resource</u>
<u>Final Payload – Agent Tesla</u>
<u>String Decryption</u>
<u>Windows Vault</u>
Conclusion
Indicators of Compromise
Additional Resources
Appendix A: Deobfuscated Code of the Function That Reads Windows Vault

Chains of Infection

The flow chart in Figure 1 shows the two possible chains of events we have observed during our investigation:

- A victim receives an email with a malicious attachment.
- The attachment is either a malicious XLL or XLM file.
- In the case of an XLL, when run it will either:
 - Drop an intermediate dropper that in turn will drop an Agent Tesla payload.
 - Download Agent Tesla payload from Discord.
 - Download Dridex payload from Discord.
- In the case of an XLM, when run it will drop a VBS downloader that downloads and executes a Dridex sample from Discord.

While Agent Tesla and Dridex infection chains are not necessarily distributed by the same actor, they seem to be part of a new trend of infection vectors.



What Is XLL Again?

XLL is an extension for Excel add-ins. In reality, XLL is just a regular PE-DLL file. The XLL file extension is associated with an icon very similar to other Excel-supported extensions. In turn, the average user won't notice any difference between XLL and other Excel file formats and can be lured to open it. This may be surprising, but Excel will gladly load and execute an XLL file upon double-clicking.



Figure 2. XLL icon.

Once the XLL is loaded by Excel, it will invoke the export functions of the XLL file based on the defined <u>XLL interface</u>. Two of these interface functions stand out: xlAutoOpen and xlAutoClose. These functions get called once the add-in gets activated or deactivated, respectively. These functions can be used to load malicious code, similar to the methods Auto_Open and Auto_Close in classic VBA macros.

One disadvantage of XLL files is that they can only be loaded by Excel with the correct bitness. For example, a 64-bit XLL can only be loaded by the 64-bit version of Excel. The same goes for 32-bit versions. Therefore, malware authors have to rely on the Excel version that is installed on the victim's machine.

Like with VBA macros, Excel will warn the user about the security concern arising from executing the add-in. In that aspect, it has no advantage for malware compared to VBA macros.

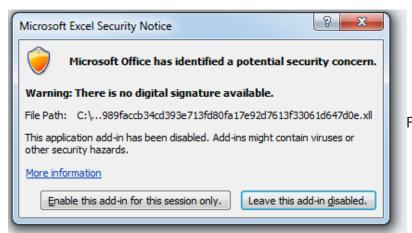


Figure 3. Warning by Excel while trying

to execute an XLL file.

For the reasons described, XLL files can be a good choice for adversaries seeking to gain an initial foothold on a victim machine. An attacker can get code packaged into a DLL loaded by Excel, which in turn may mislead security products that are not prepared to deal with this scenario.

Figure 4 shows an example of an XLL file in a PE editor. Among other exported functions, we can find the xlAutoOpen and xlAutoClose functions.

	7a6f8590d4be	989faccb34	cd393	e7						
2	Member		Offs	et	Size		Valu	e		
File: 7a6f8590d4be989faccb34c d393e713fd80fa17e92d7613f33	Characteristics		000340E0		Dword		0000	0000		
61d647d0e_xll	TimeDateStamp		000340E4		Dword		5EF2	8944		
── II Dos Header ──曰 II Nt Headers	MajorVersion		0003	40E8	Wor	ł	0000			
II File Header	MinorVersion		000340EA		Word		0000			
Coptional Header	Name		000340EC		Dword 00		0004	E248		
India Directories [x] India Directories [x] India Directories [x]	Base		000340F0		Dword 00		0000	0001		
Export Directory	NumberOfFunctions		0003	340F4 Dwg		rd	00002720			
— 🗀 Import Directory — 🗀 Resource Directory	NumberOfNames		0003	40F8	8 Dwor		00002720			
Carlor Directory	AddressOfFunctions		0003	40FC	Dwo	rd	00035B08			
— 🗀 Relocation Directory — 🗀 Debug Directory	AddressOfNames		0003	34100 Dwg		rd	0003F788			
	AddressOfName	dressOfNameOrdinals		4104 Dwo		rd	00049408			
							1			
- Martifier				1						
	Ordinal	Function F	RVA	Name Ord	inal	Name RVA	4	Name		
- Squick Disassembler	N/A	0003DD60		0004C834		000479E0		0005AEE9		
	(nFunctions)	Dword		Word		Dword		szAnsi		
	00002716	00011D58		2715		0005C8E3		f9996		
	00002717	00011D5E		2716		0005C8E9		f9997		
	00002718	00011D64		2717		0005C8EF		f9998		
	00002719	00011D6A		2718		0005C8F5		f9999		
	0000271A	00023670		2719		0005C8FB		xlAddInMa	nagerInfo	
	0000271B	00023520		271A		0005C90E		xlAddInMa	nagerInfo12	
	0000271C	000239D0		271B		0005C923		xlAutoClos	e	
	0000271D	00023940		271C		0005C92F		xlAutoFree		

271D

271E

271F

0005C93A

0005C947

0005C952

xIAutoFree12

xlAutoOpen

xlAutoRemove

Figure 4. Excel add-in exports as shown by the PE header editor CFF Explorer.

00023920

00023AB0

00023960

Malicious Excel Add-In (XLL) Dropper

0000271E

0000271F

00002720

We have observed malicious emails with the following XLL samples attached:

SHA256: 7a6f8590d4be989faccb34cd393e713fd80fa17e92d7613f33061d647d0e6d12 SHA256: fbc94ba5952a58e9dfa6b74fc59c21d830ed4e021d47559040926b8b96a937d0

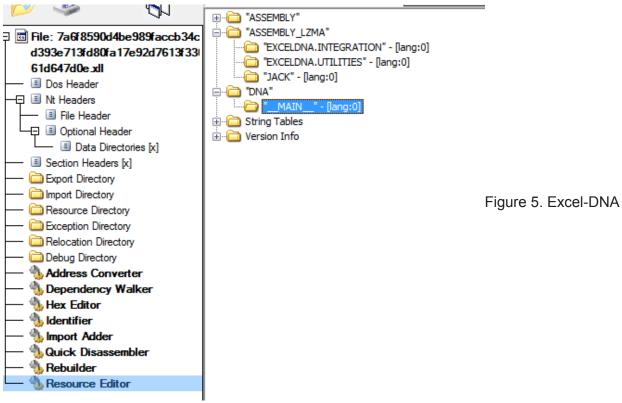
Excel-DNA

The XLL sample we encountered utilizes a legitimate open-source framework for Excel add-in development called <u>Excel-DNA</u>. The framework has several features that also suit malware authors. One is the ability to load a compressed .NET assembly packaged in the PE resources directly to memory without "touching" the disk. Therefore, despite being a legitimate framework, Excel-DNA has functionality that resembles malicious loaders and can be abused as a loader.

Excel-DNA has another attribute that may hinder coverage with Yara, likely unknown even to the malware authors. For some reason, many Excel-DNA samples have slightly more than 10,000 exported functions, most of them without any meaningful functionality. The Yara PE module export function parsing limit is only <u>8,192</u>. Therefore, a Yara rule that targets a certain export name located at an index higher than 8192 will not match against the sample.

When we look at the resources of our Excel-DNA XLL, we can see an XML resource named _____MAIN___. This resource contains information about which module gets loaded by Excel-DNA. In our case, the specified module will be decompressed from a resource named JACK.

The resource will be decompressed using the LZMA algorithm and subsequently loaded to memory.



resources.

We have created Python code for the extraction of such assemblies from an Excel-DNA add-in. You can find this script on the <u>Unit 42 GitHub repo</u>.

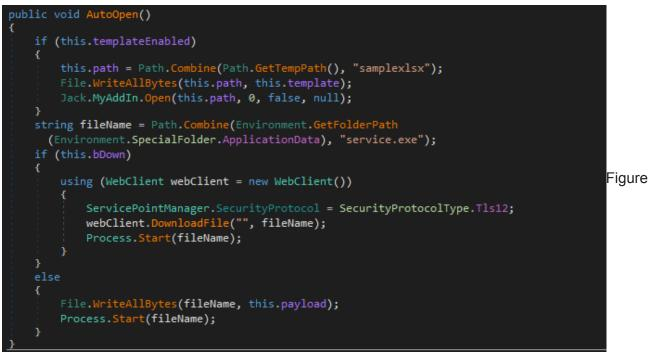
JACK Resource

The loaded module is a simple dropper. Upon loading the module, the AutoOpen method will be invoked. The malicious code in this method drops the final payload executable into %AppData%\service.exe and executes it (see Figure 6). It's worth noting that the module contained in Jack is configurable, meaning in other versions it may download a payload instead of dropping it, as well as dropping a real Excel template and executing it.

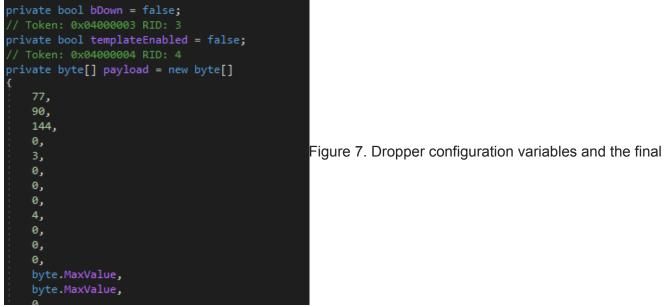
The configuration is displayed in Figure 7, which contains the following options:

- bDown Download the payload.
- templateEnabled Drop and open an Excel template.

• payload - Contains the payload to be dropped.



6. Decompiled code of the JACK dropper module with the AutoOpen method, as shown by dnSpy.



payload contained in a byte array.

Final Payload – Agent Tesla

SHA256: AB5444F001B8F9E06EBF12BC8FDC200EE5F4185EE52666D69F7D996317EA38F3

The final payload is an obfuscated Agent Tesla sample. In terms of features, Agent Tesla is <u>extensively documented</u>. Our sample exfiltrates the stolen data to the email phantom1248@yandex[.]com using the SMTP protocol. Figure 8 shows the decompiled entry point of our Agent Tesla sample. It is structured in a similar way to other Agent Tesla samples.

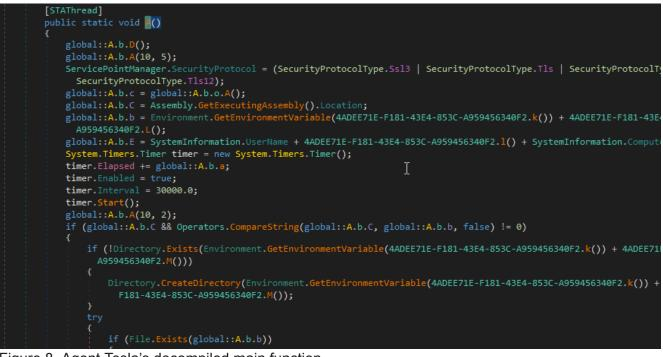


Figure 8. Agent Tesla's decompiled main function.

String Decryption

The Agent Tesla sample stores all of its strings in an encrypted form within a large array of characters.

Upon initialization, the sample XORs each byte of the "large byte array" with the hard coded byte 170 and the index (trimmed to byte size) of the character in the "large byte array." Next, the sample fills an array that stores all the strings, by splicing the decrypted array in known offsets and corresponding lengths. For instance, let's examine the eight bytes in the offset 665:

Before execution (encrypted form)	28, 92, 94, 81, 25, 64, 88, 122
Upon initialization (after decryption, XORed with the index and 170)	47, 108, 111, 103, 46, 116, 109, 112

ASCII form after decryption

/log.tmp

The code below assigns the **53**rd member of the string's array the eight bytes at offset 665 of the decrypted byte-array.

ublic static string aa() return 4ADEE71E-F181-43E4-853C-A959456340F2.<<EMPTY_NAME>>[53] ?? 4ADEE71E-F181-43E4-853C-A959456340F2.<<EMPTY_NAME>>(53, 665, 8);

Figure 9. String assignment code.

Examining the decrypted string array reveals the various targets that Agent Tesla aims to steal:

- Sensitive browser information and cookies.
- Mail, FTP and VPN client information.

- Credentials from Windows Vault.
- Recorded keystrokes and screenshots.
- Clipboard information.

Windows Vault

To steal information from the Windows Vault, it appears that the Agent Tesla authors converted a <u>PowerSploit script</u> into C# to build a .NET assembly.

It uses <u>P/Invoke</u> to call API functions from the vaultcli.dll library. At first, VaultEnumerateItems will be called to get all available vaults. Next, each vault will be opened using VaultOpenVault. Once a vault is open, the contained items will be enumerated using VaultEnumerateItems. Finally, the attributes of the items are read using VaultGetItem. Agent Tesla records the queries as items in its own list (manually deobfuscated code shown in Figure 10). The curious reader can find the fully deobfuscated method in Appendix A.



Figure 10. Deobfuscated Agent Tesla code for recording extracted Windows Vault items. Below is the list of Windows Vault GUIDs (and corresponding descriptions) that Agent Tesla uses to steal information:

GUID	Description
2F1A6504-0641-44CF-8BB5-3612D865F2E5	Windows Secure Note
3CCD5499-87A8-4B10-A215-608888DD3B55	Windows Web Password Credential
154E23D0-C644-4E6F-8CE6-5069272F999F	Windows Credential Picker Protector
4BF4C442-9B8A-41A0-B380-DD4A704DDB28	Web Credentials
77BC582B-F0A6-4E15-4E80-61736B6F3B29	Windows Credentials
E69D7838-91B5-4FC9-89D5-230D4D4CC2BC	Windows Domain Certificate Credential
3E0E35BE-1B77-43E7-B873-AED901B6275B	Windows Domain Password Credential
3C886FF3-2669-4AA2-A8FB-3F6759A77548	Windows Extended Credential

Conclusion

For the recent surge of malware we observed, we analyzed the infection chain that uses Excel addins (XLL). We also described how the malware author abuses the legitimate Excel-DNA framework for the creation of these malicious XLLs. Lastly, we briefly described the final Agent Tesla payload and which information it tries to exfiltrate from a victim's system, with a focus on the Windows Vault data. The usage of Excel add-ins in recent attacks may indicate a new trend in the threat landscape.

In the next part of this series, we will describe the other infection chain, which involves using Excel 4.0 macros to deliver Dridex.

Palo Alto Networks customers receive protections against the attacks discussed here through <u>Cortex</u> <u>XDR</u> or the <u>WildFire</u> cloud-delivered security subscription for the <u>Next-Generation Firewall</u>.

If you think you may have been compromised or have an urgent matter, get in touch with the <u>Unit 42</u> <u>Incident Response team</u> or call North America Toll-Free: 866.486.4842 (866.4.UNIT42), EMEA: +31.20.299.3130, APAC: +65.6983.8730, or Japan: +81.50.1790.0200.

Palo Alto Networks has shared these findings, including file samples and indicators of compromise, with our fellow Cyber Threat Alliance members. CTA members use this intelligence to rapidly deploy protections to their customers and to systematically disrupt malicious cyber actors. Learn more about the <u>Cyber Threat Alliance</u>.

Indicators of Compromise

Sample hash (SHA256)	Description
7a6f8590d4be989faccb34cd393e713fd80fa17e92d7613f33061d647d0e6d12	XLL dropper
fbc94ba5952a58e9dfa6b74fc59c21d830ed4e021d47559040926b8b96a937d0	XLL dropper
bfc32aab4f7ec31e03a723e0efd839afc2f861cc615a889561b38430c396dcfe	Intermediate dropper (Jack)
AB5444F001B8F9E06EBF12BC8FDC200EE5F4185EE52666D69F7D996317EA38F3	Final Agent Tesla payload

Additional Resources

Appendix A: Deobfuscated Code of the Function That Reads Windows Vault

See more information on <u>GitHub</u>.

Get updates	from
Palo Alto	
Networks!	

Sign up to receive the latest news, cyber threat intelligence and research from us

By submitting this form, you agree to our <u>Terms of Use</u> and acknowledge our <u>Privacy Statement</u>.