# Stopping a DreamBus Botnet Attack with Aqua's CNDR

diaguasec.com/blog/aqua-cndr-stop-dreambus-botnet-attack/

December 22, 2021

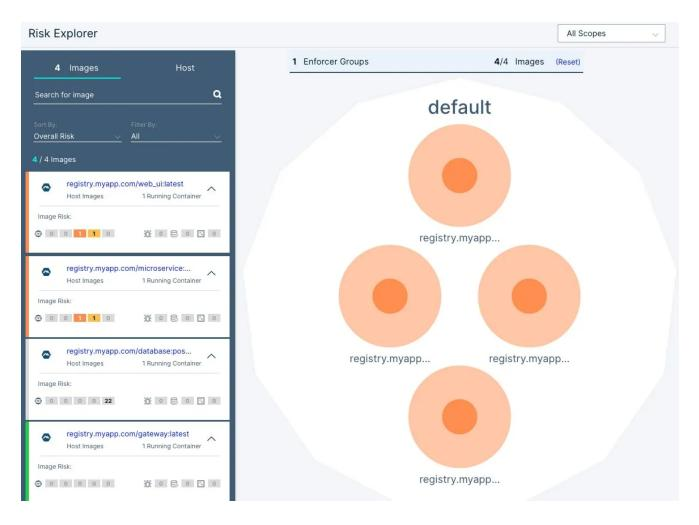


We recently came across a real-life scenario that is very common for organizations. A developer with admin access launched a cloud native application but made a mistake and misconfigured it with weak credentials. Just 12 hours later, the environment was attacked by the DreamBus botnet, which proceeded to evade defenses and run Kinsing malware and cryptominers. Aqua's <u>Cloud Native Detection and Response (CNDR)</u> alerted to the attack in real time. In this post, we describe how the environment was set up, how the attacker gained access, and how Aqua's CNDR was used to detect, investigate, and respond to the attack at cloud speed.

## Setting up the environment

At first, the developer created a simple container environment consisting of four proprietary container images:

- 1. Web UI Allows users to log in and interact with the application
- 2. Gateway Serves as a gateway to the application
- 3. **Microservice –** Supports the application
- 4. Database A PostgreSQL database



To better understand how and why the attack happened, it's necessary to reconstruct the steps the developer took before running the containers.

## Scanning the container images

First, the developer scanned the container images with Aqua's solutions. The container images microservices and web UI had low and medium vulnerabilities, as you can see in the screenshot below. He disregarded them since they don't have exploits in the wild, their impact is negligible, and these vulnerabilities pass his organization's compliance and assurance policies. The other two container images appeared to be fine.

#### VMs > Default.ip-172-31-38-100 (host)

Risk Inform	mation Vulnerabilities Resources	Malware Compliance Results	Containers Image	es Audit
Application scop	e(s): Filter by:	Search by:	Filter host images by name:	
All Scopes	System Images	✓ Image Name ✓	Q Search	Show Registered Images
ID 🗢	Name 💠	Security Issues ≑	Size	e ≑ Created ≑
sha256:70fa	registry.myapp.com/microservice:v1.00.1		S 0 🔀 0 543	3.68 MB 11/04/2021 11:14 AM
sha256:937	registry.myapp.com/gateway:v4.100	No Issues	283	.64 MB 11/04/2021 10:55 AM
sha256:a52	registry.myapp.com/console:latest		S 0 X 0 457.	.31 MB 11/04/2021 10:55 AM
sha256:c8d	registry.myapp.com/database:psql	No Issues	DTA Detections 184.	.78 MB 11/04/2021 10:55 AM

Next, the developer scanned the container images with <u>Aqua's Dynamic Threat Analysis</u> (<u>DTA</u>). DTA is designed to run container images in a safe isolated environment — a sandbox — to better understand the container behavior once they are running. While static scanners find known vulnerabilities and malicious files based on signatures and hashes, DTA detects malicious behavior that only manifests itself in runtime and, therefore, can't be found otherwise.

For example, if a container image is clean but one of the commands instructs to drop and execute a payload from a remote C2 server, the static scanner won't pick that up. The same goes for <u>fileless malware</u> and packed or obfuscated files. Another advantage is that, unlike static scanners, DTA can also detect malicious network traffic. As a result, DTA provides more comprehensive threat output on a given container image. In our case, DTA didn't detect any issues — the container images were clean of malware.

#### **Running the workloads**

The developer deployed Aqua's workload protection and CNDR but disabled <u>drift prevention</u>, a solution that deterministically prohibits any changes to the image after it is instantiated into a container. Also, the database container allowed access from any IP address (0.0.0.0:5432), and no micro-segmentation policies were created to limit access to the containers or the database. In addition, the PostgreSQL database was configured with weak credentials.

## **Detecting the Botnet attack with CNDR**

#### First alerts

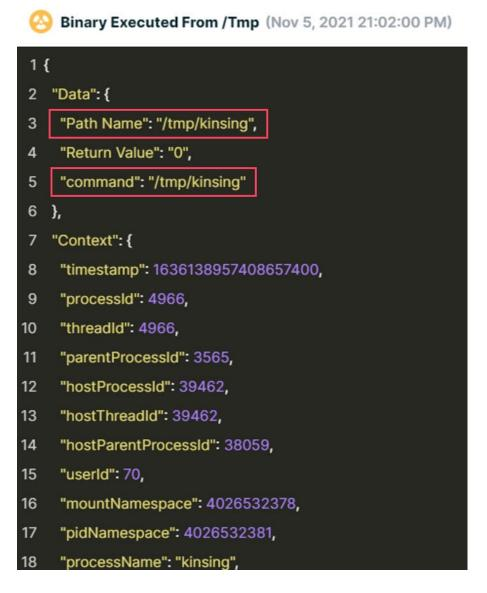
<u>Aqua's CNDR</u> is a recently introduced cloud native detection and response capability that uses behavioral indicators created from observations of attacks in the wild to detect and stop unknown attacks in real time.

Within 12 hours of creating the environment, <u>CNDR</u> alerted to a severe security issue in one of the containers. The developer stopped the container and started investigating the reasons.

Oritical	High	All	Time Interval		
Critical 3	High Medium 7 15	25	All	~	<b>Y</b>
Active Filters:	severity: all X × Clear All Filt	ters			
Alert			Severity	Source	
INEW EXECUT	ane propped			U 00104002	Known malware detected
System Inte	grity Protection - System Log Integrity	Monitoring	High	😭 86fb436§	Known Malware detected in container image. View Full Event Data CRITICAL
Crypto Minir	ng Detected		High	😭 de46e6c	Event Summary Timeline
Crypto Minir	ng Detected		High	😭 de46e6c'	Event Data
Known Malw	ware Detected		Critical	🗑 de46e6c'	Category Behavioral
Known Malw	ware Detected		Critical	😭 de46e6c	Time Stamp Nov 5 21:02:00 PM
Security Too	ols Disabled		Medium	😭 de46e6c'	Mitre Tactic Impact
LD_PRELOAI	D Code Injection Detected		Medium	😭 de46e6c'	- 6
Binary Was I	Executed And Then Deleted		High	😭 de46e6c'	Evidence Path Name: /Tmp/Kinsing   Return Value: 0   Command: /Tmp/Kinsing

CNDR raised a total of 25 alerts with different issues related to the container and the underlying host. In the <u>CNDR dashboard</u>, incident and response teams could easily find information and context related to each event, its origin (for instance, host or container), its description and severity, which saved a lot of time.

Clicking "View Full Event Data" provides details about each event. In this case, the attacker executed in the container the <u>Kinsing malware</u> from /tmp.



#### **Collecting further evidence**

Further evidence can be collected via CNDR's audit screen. CNDR detected the use of wget and curl to download files from a remote source. That means that during runtime, the container downloaded the application curl, which enabled the attacker to download more files from the remote source.

Risk	Informatio	n Vulr	erabilities	Resources	Malware	Compliance Resu	ilts Contain	ers Images	Audit
1997	4675	305	6977	Audit Type		Time Interval		More Filters	
Block	Detect	Success	All	All		All	~	User	
Time Inte	erval : All 🗙								
Event								Audit Type	Status
	nining detect ite.internal	ed inside co	ntainer de46e	6c1fb2a on host				Container Runtime	Detect
	nining detecto ite.internal	ed inside co	ntainer de46e	6c1fb2a on host				Container Runtime	Detect
	nining detecto te.internal	ed inside cor	ntainer de46e	6c1fb2a on host				Container Runtime	Detect
	nining detecto te.internal	ed inside cor	ntainer de46e	6c1fb2a on host				Container Runtime	Detect
	nining detecto te.internal	ed inside cor	ntainer de46e	6c1fb2a on host				Container Runtime	Detect
	xecuted from ite.internal	/tmp was de	etected inside	container de46e6	6c1fb2a on host			Container Runtime	Detect
	xecuted from ite.internal	/tmp was de	etected inside	container de46e6	6c1fb2a on host			Container Runtime	Detect

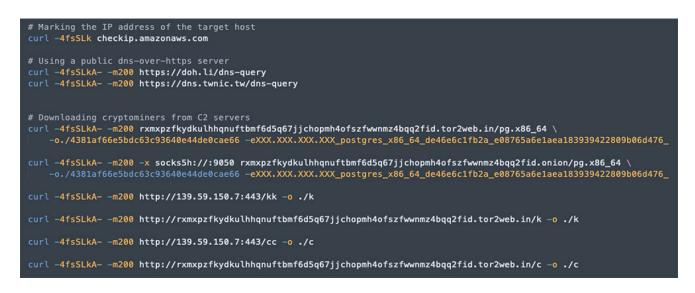
CNDR's audit logs recorded almost 7,000 events providing a full picture of the attack. They include detections of suspicious and malicious behavior and blocking of network communications, such as:

- Wget/Curl program detected
- Crypto mining detected
- Binary executed from /tmp
- Security tools disabled
- Remote file copied

Kinsing malware (MD5 <u>648effa354b3cbaad87b45f48d59c616</u>) and kdevtmpfsi (MD5 <u>8c6681daba966addd295ad89bf5146af</u>) were found in the audit logs. They were downloaded from a remote source to the /tmp library. As you can see in the screenshot below, they are both owned by the "postgres" user in the "postgres" group.

/tmp # ls -la total 18156								
drwxrwxrwt	1	root	root	4096	Nov	9	20:57	
drwxr-xr-x	1	root	root	4096	Nov	9	12:23	
drwx	2	postgres	postgres	4096	Nov	9	15:55	.ICEd-unix
drwx	2	postgres	postgres	4096	Nov	8	02:01	.X11-unix
-rwx	1	postgres	postgres	3930448	Nov	5	19:02	kdevtmpfsi
-rwxrwxrwx	1	postgres	postgres	14643200	Nov	5	19:02	kinsing
- rw	1	postgres	postgres	Θ	Nov	5	19:02	linux.lock

Further audit logs showed the following code execution:



In addition, several malicious files were found in the container:

- k (MD5 d79229c6c7fcbc4802934e34f80661a8), a packed coinminer
- c (MD5 080a3bccdddc6979e3f1e74f732603b0), a packed coinminer
- ss (MD5 <u>a0db00b585a994be2cff9bb4a62ca385</u>), also a coinminer, although not detected by VirusTotal

-rwx	1	postgres	postgres	3419096	Nov	8	01:58	curl
drwx	19	postgres	root	4096	Nov	9	12:36	data
-rwx	1	postgres	postgres	221496	Nov	8	01:58	SS

#### Gaining initial access

While analyzing the PostgreSQL logs might have revealed foul play to gain initial access, these logs were missing, along with others. Deleting system logs is a common tactic of the Kinsing attackers.

One of the alerts in the CNDR's incident screen implies that the attacker compromised system integrity by deleting system logs, which may explain the missing log files. It also raises the question of whether the attacker dumped the database content and exfiltrated it outside of the environment.

Since Postgres<u>version 9.3</u>, a feature known as '<u>COPY TO/FROM PROGRAM</u>' allows the database superuser and users in the 'pg\_execute\_server\_program' group to run arbitrary OS commands. This feature can be exploited after authentication or via exploiting an SQL injection in an application with PostgreSQL running in the background. Worth noting that this feature is not considered a vulnerability by the vendor.

## Key takeaway: Defense-in-depth is critical

This attack is a great example of the defense-in-depth strategy in action. None of the initial layers of protection deployed in the environment, including workload protection and security scanning, were able to prevent or detect the attack.

If not for CNDR, the attackers would have succeeded and remained hidden, mining cryptocurrency and potentially causing more damage. CNDR detected the attack in real time, raising alerts about malicious activity and providing additional logs for further investigation.

An attack like this illustrates the value of the defense-in-depth approach — building multiple layers of security and deploying redundant defenses that address a variety of attack vectors. In case one security control fails, other layers can prevent or stop the attack.

# Mitigation recommendations: Aqua's runtime defense-in-depth strategy

Aqua's runtime protection approach deploys a series of security mechanisms and controls that are layered throughout your cloud native environment to protect the confidentiality, integrity, and availability of the network, workloads, and data.

## Advanced malware and behavioral protection

Aqua's advanced malware protection continuously scans the environment for known threats and malware based on signatures and hashes. In this attack, Aqua's malware protection detected the malicious script (.systemd-service.sh), the Kinsing malware, the Kdevtmpfsi cryptominer, and other malicious items.

To detect unknown threats, Aqua's behavior-based protection is designed to look for suspicious and malicious behavior, including fileless malware execution, defense evasion techniques, suspicious network communication, and use of rootkits. In our case, CNDR

detected several instances of suspicious and malicious activity, including deleting logs and downloading and executing binaries.

We also highly recommend using a tool to ensure that your passwords are strong and production-compatible. For instance, <u>Avishai Wool and Liron David's project</u> provides <u>estimations of passwords' strength</u> to help users avoid picking weak passwords by predicting how many attempts a password cracker would need until it finds a given password.

During the investigation, we scanned our container images with Aqua's solutions: a static scanner and DTA. The exploited vulnerability in our case was under dispute and thus was overlooked. In production environments, therefore, we highly recommend deploying detection and response solutions such as CNDR that can reveal malicious behavior during runtime. They also help detect and prevent zero-day attacks that can happen in production.

## Aqua's cloud workload protection platform capabilities

Aqua's cloud workload protection platform capabilities involve a robust set of runtime controls for layered VM, container, and serverless <u>workload protection</u>. These controls act as layers for a defense-in-depth strategy to harden workloads before they are run and then to respond in real time to attacks in progress in the production environment. Some runtime controls such as assurance policies act as an acceptance gate for workloads, defining what can and can't run.

Micro-segmentation policies determine acceptable traffic between nodes, clusters, and hosts, while Kubernetes assurance policies dictate the Kubernetes configurations that must be present (or that cannot be present) for a workload to be allowed to run. The end-user has full control over the workload protection capabilities and can configure them in advance to protect the environment.

|--|

#### \* Name

Description					
Outbound Networ	k Rules Inbound Network Rule	S			1
Cloud metadata se	ervice				
Allow Den	у				
* Port Range	* Destination	* IP Address			
e.g. '80','0-6553	5' 🗎 Select	✓ e.g. '190.1.2.3/12'	Allow Deny	Add	
Priority	Destination IP/CIDR	Port Range	Allow/Deny		
1	Service: nginx	5432	Allow Deny	Ē	$\downarrow$
2	Anywhere	5432	Allow Deny	Ē	$\uparrow$

We highly advise that you don't expose to the Internet services that can be kept private, such as a PostgreSQL database. However, there are legitimate use cases when databases need to be publicly accessible. If this is the case, consider using a network firewall and limiting access to your database. Instead of allowing inbound traffic to everyone, limit the traffic to specific IPs or containers.

## **Drift prevention**

To maintain the immutability of containers in runtime, <u>drift prevention</u> deterministically prohibits any changes to the image after it is instantiated into a container. This capability takes advantage of the immutable properties of containers to identify and block anomalous behavior in running containers without the necessity of knowing what's causing it.

#### Assaf Morag

Assaf is the Director of Threat Intelligence at Aqua Nautilus, where is responsible of acquiring threat intelligence related to software development life cycle in cloud native environments, supporting the team's data needs, and helping Aqua and the broader industry remain at the forefront of emerging threats and protective methodologies. His research has been featured in leading information security publications and journals worldwide, and he has presented at leading cybersecurity conferences. Notably, Assaf has also contributed to the development of the new MITRE ATT&CK Container Framework.

Assaf recently completed recording a course for O'Reilly, focusing on cyber threat intelligence in cloud-native environments. The course covers both theoretical concepts and

practical applications, providing valuable insights into the unique challenges and strategies associated with securing cloud-native infrastructures.