PRISM attacks fly under the radar

Security.att.com/blogs/labs-research/prism-attacks-fly-under-the-radar



- 1. AT&T Cybersecurity
- 2. <u>Blog</u>

August 23, 2021 | Fernando Dominguez

Executive summary

<u>AT&T Alien Labs</u> has recently discovered a cluster of Linux ELF executables that have low or zero anti-virus detections in VirusTotal (see example in figure 1), though our internal threat analysis systems have flagged them as malicious. Upon inspection of the samples, Alien Labs has identified them as modifications of the open-source PRISM backdoor used by multiple threat actors in various campaigns.

We have conducted further investigation of the samples and discovered that several campaigns using these malicious executables have managed to remain active and under the radar for more than 3.5 years. The oldest samples Alien Labs can attribute to one of the actors date from the 8th of November, 2017.

| Σ | 0af3e44967fb1b8e0f5026deb39852d4a13b117e | e19986df5239f897914d9212 | 표 Help Q | <u> </u> | 10 Fei |
|------------|--|--|--|--------------------------------------|-----------|
| Q | | No security vendors flagged this file as malicious | | $\mathfrak{S} \approx \underline{+}$ | <u>86</u> |
| \$ * | (59 | Oaf3e44967fb1b8e0f5026deb39852d4a13b117ee19986df5239f897914d9212 nfsiod 64bits eff | 9.70 KB 2018-06-20 03:43:54 UTC Size 2 years ago | A9 ELF | |
| \bigcirc | Community V Score | | | | |

Figure 1. PRISM sample marked as clean in VirusTotal, as captured by Alien Labs.

Analysis

WaterDrop

The WaterDrop variant is easily identifiable as it includes a function named xencrypt which performs XOR encryption with the hard-coded single-byte 0x1F key. Starting in version 7 of the WaterDrop variant, samples include the plain-text string "WaterDropx vX started", where X is the integer version number. So far, we have observed versions 1, 2.2, and 3 still using the name PRISM. Versions 7, 9, and 12 are named WaterDropx.

It also uses the easily identifiable User Agent string "*agent-waterdropx*" for the HTTP-based command and control (C&C) communications, and it reaches to subdomains of the waterdropx[.]com domain.

While all these may seem to be fairly obvious indicators, the threat actor behind this variant has managed to maintain a zero or almost-zero detection score in VirusTotal for its samples and domains. This is most likely due to their campaigns being fairly small in size. The waterdropx[.]com domain was registered to the current owner on August 18, 2017, and as of August 10, 2021, it was still online.

Besides the base PRISM features, WaterDrop introduces XOR encryption for the configuration and an additional process that regularly queries the C&C for commands to execute (see figure 2).

| $var_d0h0_4 = 0x6b6b7738;$ | |
|--|--|
| $var_d0h4_4 = 0x3030256f;$ | |
| var_c8h = 0x7e68316d; | |
| var_c4h = 0x7b6d7a6b; | |
| var_c0h = 0x676f706d; | |
| var_bch = 0x72707c31; | |
| var_b8h = 0x272c2e25; | |
| var_b4h = 0x6b30272a; | |
| var_b0h = 0x7273737a; | |
| var_ach = 0x312d697a; | |
| var_a8h = 0x22692067; | |
| var_a4h = 0; | |
| <pre>// 'http://r.waterdropx.com:13858/tellmev2.x?v=</pre> | |
| <pre>xencrypt((int64_t)&var_d0h);</pre> | |
| | |

```
var_50h = (char *)&var_d0h;
    var_50h = (char *)strcat(var_50h, "7");
    var_48h = "&act=touch";
    var_50h = (char *)strcat(var_50h, "&act=touch");
    var_40h = "&xid=";
    var_50h = (char *)strcat(var_50h, "&xid=");
    var_38h = (int64_t)dest;
    var_58h = (char *)strcat(var_50h, (char *)var_38h);
    var_58h = (char *)strcat(var_58h, "\'");
    var_110h._0_4_ = 0x736d6a7c;
    var_110h._4_4 = 0x3f5e323f;
    var_{108h} = 0x7a787e38;
    var_104h = 0x68326b71;
    var_{100h} = 0x6d7a6b7e;
    var_fch = 0x6f706d7b;
    var_f8h = 0x323f3867;
    var_f4h = 0x534c6c79;
    var_f0h = 0x7c32323f;
    var_ech = 0x7a717170;
    var_e8h = 0x6b326b7c;
    var_e4h = 0x707a7276;
    var_e0h = 0x2e3f6b6a;
    var_dch = 0x72323f2f;
    var_d8h = 0x3f2f2d3f;
    var_d4h = 0;
// curl -A 'agent-waterdropx' -fsSL --connect-timeout 10 -m 20
    xencrypt((int64_t)&var_110h);
    var_30h = (char *)&var_110h;
    var_60h = strcat(var_30h, var_58h);
    memset(&s, 0, 0x400);
    var_28h = cmd_exec_w_output((char *)var_60h, (char *)&s, 0x400);
    _var_20h = parse_cnc_response((char *)var_28h);
    if (_var_20h != 0) {
        var_10h = "&act=report";
        var_8h = "&ret=";
        var_58h = (char *)strcat(var_50h, "&act=report");
        var_58h = (char *)strcat(var_58h, var_8h);
        var_58h = (char *)strcat(var_58h, (char *)var_28h);
var_58h = (char *)strcat(var_58h, "\'");
        var_60h = strcat(var_30h, var_58h);
        memset(&s, 0, 0x400);
        cmd_exec_w_output((char *)var_60h, (char *)&s, 0x400);
    }
    sleep(*(undefined4 *)0x602b38);
} while( true );
```

Figure 2. Function to query C&C for commands

}

This communication with the C&C server is plain-text HTTP, and it is performed via the curl command. In all the versions Alien Labs has observed, the option -A "agent-waterdropx" is used, meaning the User Agent header will remain constant across versions.

We have also observed some samples of this variant that load a Kernel Module if the process is executed with root privileges (see figure 3).

```
void start_rootkit(void)
    int64_t iVar1;
int64_t *piVar2;
    int64_t *piVar3;
    uint8_t uVar4;
    int64_t var_570h;
    int64_t var_4a0h;
    void *s;
    int64_t var_8h;
    uVar4 = 0;
    // KOFileC="/lib/modules/$(uname -r)/extra/kacpi_dog/waterdropx.ko";if [ -f "${KOFile}" ];then /sbin/insmod
    // ${KOFile};else echo "not found";fi;
    piVar2 = (int64_t *)
"TDY(--->"
               piVar3 = &var_4a0h;
    for (iVar1 = 0x11; iVar1 != 0; iVar1 = iVar1 + -1) {
         *piVar3 = *piVar2;
         piVar2 = piVar2 + 1;
         piVar3 = piVar3 + 1;
    *(undefined4 *)piVar3 = *(undefined4 *)piVar2;
    xencrypt((int64_t)&var_4a0h);
memset(&s, 0, 0x400);
var_8h = cmd exec w output (()
                              put((char *)&var_4a0h, (char *)&s, 0x400);
    // KOFileC="/lib/modules/$(uname -r)/extra/kacpi_dog/waterdropx.ko";if [ -f "${KOFile}" ];then ps -aef|grep -v
// grep|grep kacpi_dog|tr -s " "|cut -d " " -f2|xargs -n1 kill -31;else echo "not found";fi;
    piVar2 = (int64_t *)
               "TPYvsz\"=@sv}0rp{jszl0;7jq~rz?2m60zgkm~0t~|ov@{px0h~kzm{mpog1tp=$vy?D?2y?=;dTPYvszb=?B$kwzq?ol?2~zycxmzo?2i?xmzocx
    piVar3 = &var_570h;
    for (iVar1 = 0x18; iVar1 != 0; iVar1 = iVar1 + -1) {
        *piVar3 = *piVar2;
        piVar2 = piVar2 + (uint64_t)uVar4 * -2 + 1;
piVar3 = piVar3 + (uint64_t)uVar4 * -2 + 1;
    *(undefined4 *)piVar3 = *(undefined4 *)piVar2;
    *(undefined *)((int64_t)piVar3 + 4) = *(undefined *)((int64_t)piVar2 + 4);
xencrypt((int64_t)&var_570h);
          t(&s, 0, 0x400);
                  utput((char *)&var_570h, (char *)&s, 0x400);
    return;
```

Figure 3. Installing the waterdrop.ko Kernel Module

Version evolution

PRISM v1

Alien Labs has found samples tagged as "PRISM v1" that we can attribute to the same threat actor with high confidence as they use the same C&C domain (waterdropx[.]com). The samples also share distinctive features such as the agent-waterdropx User Agent string.

Compared to the public PRISM, this version introduces the creation of a child process that constantly queries the C&C server for commands to execute. The initial request to the C&C server is performed by the following command:

curl -A 'agent-waterdropx' 'http://r.waterdropx[.]com:13858/tellmev2.x?v=1&act=touch'

PRISM v1 does not feature any kind of obfuscation, packing, or encryption of the binaries.

PRISM v2.2

PRISM v2.2 introduces the usage of XOR encryption to obfuscate sensitive data, such as the BASH command strings used. The key is a single byte, and it is hard coded to the 0x1F value. This particular key is used across all the samples from this threat actor we observed.

For this version, the initial C&C URI request format is:

```
/tellmev2.x?v=2.2&act=touch
```

PRISM v3

PRISM v3 is identical to v2.2, with one exception: clients include a bot id for identification purposes. This bot id is saved to /etc/.xid and used in the malware beacon (see figure 4).

```
var_120h = 0x24387b76;
         var_11ch = 0x247679;
// if [ -f '/etc/.xid' ];then cat /etc/.xid | head -1;else echo 'noid';.fi;
            crypt((int64_t)&var_160h);
         s1 = (char *)cmd_exec_w_output((char *)&var_160h, (char *)&s, 0x400);
         if (s1 == (char *)0x0) {
             *(char **)0x6024a0 = "noid";
        } else {
             *(char **)0x6024a0 = (char *)strtok(s1, 0x401e9f);
         }
         strcpy(dest, *(char **)0x6024a0);
    3
    var_d0h._0_4_ = 0x6b6b7738;
    var_d0h._4_4 = 0x3030256f;
    var_c8h = 0x7e68316d;
    var_c4h = 0x7b6d7a6b;
    var_c0h = 0x676f706d;
    var_bch = 0x72707c31;
    var_b8h = 0x272c2e25;
    var_b4h = 0x6b30272a;
    var_b0h = 0x7273737a;
    var_ach = 0x312d697a;
    var_a8h = 0x22692067;
    var_a4h = 0;
// 'http://r.waterdropx.com:13858/tellmev2.x?v=
    xencrypt((int64_t)&var_d0h);
    var_50h = (char *)&var_d0h;
    var_50h = (char *)fcn.00401019(var_50h, "3");
    var_48h = "&act=touch";
var_50h = (char *)fcn.00401019(var_50h, "&act=touch");
    var_40h = "&xid=";
    var_50h = (char *)fcn.00401019(var_50h, "&xid=");
    var_38h = (int64_t)dest;
    var_58h = (char *)fcn.00401019(var_50h, (char *)var_38h);
var_58h = (char *)fcn.00401019(var_58h, "\'");
```

Figure 4. Usage of bot id

The initial request format is:

Waterdrop v7

Waterdrop v7 introduces the use of a Kernel Module that is installed using insmod if the process has root privileges. The code responsible for this task can be seen in Figure 3. We have not yet been able to retrieve the Kernel Module for analysis. Therefore, we are not able to determine the purpose of this payload.

The rest of the code is identical to PRISM v3, only changing the hard-coded version value.

As such, the initial request format is:

/tellmev2.x?v=7&act=touch&xid=

Waterdrop v9

Continuing the trend of previous versions, the changes on Waterdrop v9 are minimal. The only change found in this version is that instead of using a hard-coded ICMP password, the bot uses its own bot id as ICMP password to spawn reverse shells.

The initial request format is:

```
/tellmev2.x?v=9&act=touch&xid=
```

Waterdrop v12

Waterdrop v12 is almost identical to its predecessors, with an enhancement to the backdoor stability. As such, the initial request format is:

/tellmev2.x?v=12&act=touch&xid=

AT&T Alien Labs discovers malware family "PrismaticSuccessor"

Alien Labs began its research investigating the z0gg[.]me domain. Said domain resolves to an IP address that is shared by another twelve domains (see figure 5).

| Analysis Overview | | | | | | | |
|--|---|------------|---------------|----------------------|---|---|---------------|
| Verdict | Suspicious | | | Indicator Facts | Running SSH 2 unique T 6 domains resolved in all t | Ds in PDNS 6 domains resolved in last 7 days 6 domains resolved in last 30 me | days |
| Location ASN | United States of America AS137443 Anchnet Asia Limited | | | Open Ports | 1 Open Ports 22 | | |
| Related Pulse Related Tags | None | | | Antivirus Detections | ELF:ShellCode-BQ\ [Expl], | Other:Malware-gen\ [Trj] | |
| Related Tags | NUTE | | | AV Detection Ratio | 3/6 Whois, VirusTotal | | |
| Analysis Related Pulses Comments (0) Passive DNS | | | | | | | |
| STATUS T | HOSTNAME 0 | QUERY TYPE | ADDRESS 0 | FIRS | r seen ≎ Last seen ≎ | ASN \$ | COUNTRY 0 |
| Suspicious | züggme | A | 154.48.227.25 | 2021- | 07-23 10:09 2021-07-23 11:36 | AS137443 Anchnet Asia Limited | United States |
| A Suspicious | x63.in | A | 154.48.22725 | 2021- | 07-23 10:09 2021-07-23 11:36 | AS137443 Anchnet Asia Limited | United States |
| | | | | | | | |

2021-07-23 11:35

2021-06-11 09:02 2021-07-23 11:35

AS137443 Anchoet Asia Limiter

2021-06-11 09:03

united States

United States

Figure 5. Domain overlaps for target address

Some of the overlapping domains are known PRISM C&C domains, however, z0gg[.]me is contacted by <u>several samples</u> that also reach out to github.com. Particularly, samples were observed contacting the "https://github.com/lirongchun/i" repository.

In this repository we can observe the following files.

- Three documents containing an IP address (README.md) and a port number (README1.md and MP.md).
- A bash script for dirty cow (CVE-2016-5195) exploitation, named "111."

Several ELF binaries, including:

- git: A custom malware implant
- ass: The open-source security tool named <u>"hide my ass"</u> compiled for the x64 architecture
- ass32: The open-source security tool named "hide my ass" compiled for the x86 architecture

As the actor is using a public git repository to host its malware and infrastructure information, we can obtain the historical data and see its evolution.

For example, we can gather all the IP addresses that the actor has used as C&C servers with the following command:

\$ git log -p README.md |grep "^+"|grep -v "+++"

+45.199.88[.]86

- +154.48.227[.]27
- +207.148.118[.]141
- +154.48.227[.]27
- +165.22.136[.]80
- +154.48.227[.]27
- +156.236.110[.]79
- +43.230.11[.]125
- +172.247.127[.]136
- +127.0.0[.1]
- +192.168.3[.]173
- +192.168.3[.]173:80
- +192.168.3[.]173
- +118.107.180[.]8
- +s.rammus[.]me
- +s.rammus[.]me:80
- +192.168.3[.]150:80
- +192.168.3[.]150^80
- +192.168.3[.]150^
- +^192.168.3[.]150
- +^192.168.3[.]133
- It is also notable that the malware implant has received several updates over time. We can pull all the binaries uploaded to the repository that are not open-source security tools, as listed here:
- 1.1M MP.out 15K git 15K git (1) 15K git (2)

| 16K | git (3) |
|------------|----------|
| 1.1M | git (4) |
| 1.1M | git (5) |
| 15K | git443 |
| 16K | git53 |
| 1.1M | gitest |
| 11K | hostname |
| | |
| 12K | ps |
| 12K 10K | ps wm |
| | |
| 10K | wm |

\$ shasum -a 256 *

| 933b4c6c48f82bbb62c9b1a430c7e758b88c03800c866b36c2da2a5f72c93657 | MP.out |
|--|----------|
| f19043c7b06db60c8dd9ff55636f9d43b8b0145dffe4c6d33c14362619d10188 | git |
| eeabee866fd295652dd3ddbc7552a14953d91b455ebfed02d1ccdee6c855718d | git (1) |
| 3a4998bb2ea9f4cd2810643cb2c1dae290e4fe78e1d58582b6f49b232a58575a | git (2) |
| 3366676681a31feadecfe7d0f5db61c4d6085f5081b2d464b6fe9b63750d4cd8 | git (3) |
| cc3752cc2cdd595bfed492a2f108932c5ac28110f5f0d30de8681bd10316b824 | git (4) |
| baf2fa00711120fa43df80b8a043ecc0ad26edd2c5d966007fcd3ffeb2820531 | git (5) |
| eb64ee2b6fc52c2c2211018875e30ae8e413e559bcced146af9aa84620e3312f | git443 |
| d1d65b9d3711871d8f7ad1541cfbb7fa35ecc1df330699b75dd3c1403c754278 | git53 |
| 77ddc6be62724ca57ff45003c5d855df5ff2b234190290545b064ee4e1145f63 | gitest |
| 1de9232f0bec9bd3932ae3a7a834c741c4c378a2350b4bbb491a102362235017 | hostname |
| 7ed15e59a094ca0f9ccac4c02865172ad67dcfc5335066f67fe3f11f68dd7473 | ps |
| 1eb6973f70075ede421bed604d7642fc844c5a47c53d0fb7a9ddb21b0bb2519a | wm |

6f983303bb82d8cc9e1ebf8c6c1eb7c17877debc66cd1ac7c9f78b24148a4e46 wm (1)

e4fe57d9d2c78a097f38cba7a9aad7ca53da24ecbcad0c1e00f21d34d8a82de4 wm32

b08d48cc12c6afa5821a069bd6895175d5db4b5a9dde4e04d587c3dec68b1920 wmgithub

Grouping them by size we observed two different clusters: 1) one containing samples that are around 15K and 2) ones that are around 1.1MB. After a quick triage, we assessed that the light-weight binaries are standard PRISM backdoors, while the bigger sized binaries belong to another malware family. Given the git's history, we were able to observe how the actor started using the PRISM backdoor for their operative, and then on July 16, 2019, switched to the custom implant in commit 6055e31cc87679a7198e1143d1eddcdfc9313816. It is also notable that this custom implant's binaries are packed using a modified version of UPX.

The following binary analysis of said custom implants uses sample with SHA256 aaeee0e6f7623f0087144e6e318441352fef4000e7a8dd84b74907742c244ff5 as a reference.

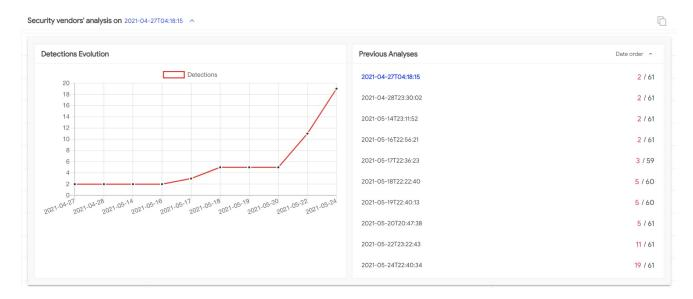


Figure 6. Detection evolution for analyzed sample

The binaries from this particular malware family are quite large in size (1-3 MB compared to the ~15KB of the typical PRISM binary). This is due to the binaries having libcurl statically compiled into them, which is evident due to the presence of known libcurl strings. We have named this malware family "PrismaticSuccessor."

By decompiling the main function, Alien Labs observed that the binary takes an optional parameter. If said parameter is the character "9," it prints the configuration. For these binaries, the configuration consists of two URLs: 1) HostUrl is used to fetch the C&C host and 2) PortUrl is used to fetch the port number to contact the previous host on.

We have also observed that immediately after these actions, the malware attempts to open and lock /var/lock/sshd.lock. If it fails to do so, it fakes a segmentation fault. This procedure ensures that the malware is not already running in the machine (see figure 7).



Figure 7. Configuration and lock check

Next, the malware decrypts a string containing a process name, which is used to overwrite "argv". This technique avoids using prctl. The possible command line arguments are also smashed and replaced by the whitespace character (see figure 8).

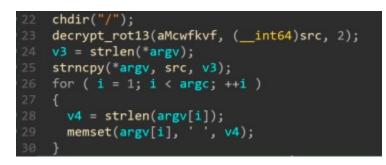


Figure 8. Argv smashing

Note that the aMcwfkvf variable contains the "[mcwfkvf]" value, which is decrypted to "[kauditd]" in "src." The decryption routine is ROT13 with -2 as key. This particular ROT13 only rotates lower- and upper-case letters, not symbols or numbers (see figure 9).

```
1size_t __fastcall decrypt_process_name(const char *cyphertext, __int64 res, int key)
  char v3; // al
4 char v4; // al
5 size_t result; // rax
6 char c; // [rsp+2Bh] [rbp-15h]
   int i; // [rsp+2Ch] [rbp-14h]
     result = strlen(cyphertext);
       break;
     c = cyphertext[i];
       if (c <= '@' || c > 'Z')
         *(_BYTE *)(res + i) = c;
       else
           v4 = c - key \% 26 + 26;
           v4 = c - key % 26;
         *(_BYTE *)(res + i) = v4;
       if ( c - key % 26 <= 96 )
         v3 = c - key \% 26 + 26;
       else
         v3 = c - key % 26;
       *(_BYTE *)(res + i) = v3;
   }
   return result;
```

Figure 9. ROT13 implementation

The above actions conclude the environment setup process for the malware. Next, the malicious activity begins, which includes spawning child processes, so the malware can multitask. This also makes it harder to trace the malware (see figure 10).



Figure 10. Malicious activity loop

Spawning child processes:

The first fork terminates the parent and only lets the child continue – the first-order child.

First-Order Child. This first-order child will fork again, spawning a second order child. The first order child will execute the "While" loop body endlessly, spawning three additional child processes (third-order childs). The second order child will contact the fallback C&C server.

Second-Order Child. The second-order child will open a reverse shell session to a fallback hard-coded C&C server. The sample ships with up to three C&C addresses, encrypted with ROT13. These addresses attempt to resolve via gethostbyname. The first one that resolves successfully is contacted on TCP port 80. For this particular sample, the secondary C&C address list is "z0gg.me", "x63.in" and "x47.in." (See figure 11.)

| 00000008490B0 | | ; char *cnc_add | rs | |
|---------------------|--|-----------------|-------------------|----------------------------|
| •0000008490B0 10 E0 | | cnc_addrs | dq offset aB0iiOg | ; DATA XREF: contact_fallt |
| 000000849080 | | | | ; contact fallback_cnc+131 |
| 000000849080 | | | | ; "b0ii.og" |
| •0000008490B8 18 E0 | | off_8490B8 | dq offset aZ63Kp | ; CODE XREF: LOAD:0000000 |
| 000000849088 | | | | ; "z63.kp" |
| •0000008490C0 1F E0 | | | dq offset aZ47Kp | ; "z47.kp" |

Figure 11. ROT13 encrypted C&C list

The server is also required to reply with a password in order for the reverse shell to be successfully established. However, the required password is not shipped in the binary. Instead, the malware calculates the MD5 hash of the replied buffer and compares it to the hard-coded value "ef4a85e8fcba5b1dc95adaa256c5b482".

This communication is performed whether the primary C&C server is successfully contacted or not. The primary C&C server does not include a password mechanism. (See figure 12.)_

```
1int contact_fallback_cnc()
7 char s[208]; // [rsp+0h] [rbp-8130h] BYREF
8 struct sockaddr addr; // [rsp+D0h] [rbp-8060h] BYREF
9 char buf[32]; // [rsp+E0h] [rbp-8050h] BYREF
10 char s1[16384]; // [rsp+100h] [rbp-8030h] BYREF
11 char v9[16392]; // [rsp+4100h] [rbp-4030h] BYREF
12 int cnc_socket; // [rsp+8108h] [rbp-28h]
   int i; // [rsp+810Ch] [rbp-24h]
14 struct hostent *v12; // [rsp+8110h] [rbp-20h]
15 int v13; // [rsp+811Ch] [rbp-14h]
17 i = 0;
18 LODWORD(host) = socket(2, 1, 0);
19 cnc_socket = (int)host;
20 if ( (int)host >= 0 )
       memset(s, 0, 200uLL);
        rot13((&cnc_addrs)[i], (__int64)s, 2);
        host = gethostbyname(s);
         break;
          return (int)host;
      bzero(&addr, 0x10uLL);
      addr.sa_family = 2;
bcopy(*(const void **)v12->h_addr_list, &addr.sa_data[2], v12->h_length);
      *(_WORD *)addr.sa_data = htons(80u);
      LODWORD(host) = connect(cnc_socket, &addr, 0x10u);
      if ( (int)host >= 0 )
        v1 = strlen((&cnc_addrs)[i]);
        write(cnc_socket, (&cnc_addrs)[i], v1);
        dup2(cnc_socket, 0);
        dup2(cnc_socket, 1);
        dup2(cnc_socket, 2);
        v13 = read(cnc_socket, buf, 0x20uLL);
        v2 = strlen(buf);
        sub_48CA00((__int64)buf, v2, v9);
        sub_408E43((__int64)v9, s1, 16);
        v3 = strlen(s2);
        if ( !strncmp(s1, s2, v3) )
          system("echo -e \"[\x1B[32m+\x1B[0m]`/bin/hostname`\n[\x1B[32m+\x1B[0m]`/usr/bin/id`
          execl("/bin/sh", "/bin/sh", 0LL);
        LODWORD(host) = close(cnc_socket);
```

Figure 12. Secondary command and control server contact

The first of the third-order child processes gets the C&C host and port from github and opens a reverse shell to the IP:PORT indicated in those URLs (see figure 13 and 14).



Figure 13. Obtaining C&C host from github



Figure 14. Obtaining C&C port from github

The function to spawn a shell to a host is very similar to the one found in PRISM's source code, if not identical (see figure 15 and 16).

```
lint __fastcall spawn_reverse_shell(const char *host, uint16_t port)
4 struct sockaddr s; // [rsp+10h] [rbp-20h] BYREF
5 int fd; // [rsp+24h] [rbp-Ch]
6 struct hostent *v6; // [rsp+28h] [rbp-8h]
8 LODWORD(v2) = socket(2, 1, 0);
9 fd = (int)v2;
10 if ( (int)v2 >= 0 )
     v2 = gethostbyname(host);
        bzero(&s, 0x10uLL);
        s.sa_family = 2;
       bcopy(*(const void **)v6->h_addr_list, &s.sa_data[2], v6->h_length);
       *(_WORD *)s.sa_data = htons(port);
       LODWORD(v2) = connect(fd, &s, 0x10u);
        if ( (int)v2 >= 0 )
          dup2(fd, 0);
          dup2(fd, 1);
          dup2(fd, 2);
          write(fd, "git", 3uLL);
execl("/bin/sh", "/bin/sh", 0LL);
          LODWORD(v2) = close(fd);
   return (int)v2;
33}
```

Figure 15. Spawning a shell session to C&C

```
/*
* Start the reverse shell
void start_reverse_shell(char *bd_ip, unsigned short int bd_port)
{
   int sd;
    struct sockaddr_in serv_addr;
   struct hostent *server;
   /* socket() */
   sd = socket(AF_INET, SOCK_STREAM, 0);
    if (sd < 0)
        return;
    server = gethostbyname(bd_ip);
    if (server == NULL)
        return;
   bzero((char *) &serv_addr, sizeof(serv_addr));
    serv_addr.sin_family = AF_INET;
   bcopy((char *)server->h_addr, (char *)&serv_addr.sin_addr.s_addr, server->h_length);
    serv_addr.sin_port = htons(bd_port);
    /* connect() */
   if (connect(sd,(struct sockaddr *)&serv_addr,sizeof(serv_addr)) < 0)</pre>
        return;
   /* motd */
   write(sd, MOTD, strlen(MOTD));
   /* connect the socket to process sdout, stdin and stderr */
   dup2(sd, 0);
   dup2(sd, 1);
   dup2(sd, 2);
   /* running the shell */
   execl(SHELL, SHELL, (char *)0);
    close(sd);
```

Figure 16. PRISM function to spawn the reverse shell session

If it fails to spawn the shell, the child dies and the whole process will be reattempted in 15 seconds.

The other two third-order child processes jump to shellcode routines. These routines are encrypted with a hard-coded 8-byte XOR key and include a small self-decrypting stub (see figures 17 and 18).

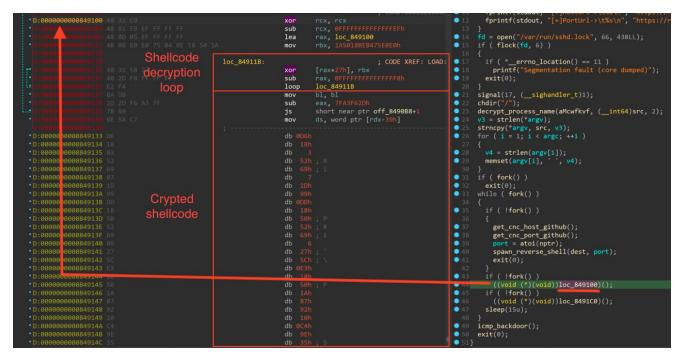


Figure 17. First shellcode routine

Each of these routines build a command in the stack and launch it. For the analyzed sample the commands were /bin/sh -c sed -i "/\\(z0gg.me\\|x63.in\\)/d" /etc/hosts and /bin/sh -c "grep -q 'nameserver 8.8.8.8' /etc/resolv.conf||echo 'nameserver 8.8.8.8' >> /etc/resolv.conf". (See figure 18.)



Figure 18. Emulated stack with example command string

When Alien Labs searched for the obtained command lines, we got an <u>interesting result in</u> <u>StackOverflow</u> where a user complains about a suspicious process in their machine. This indicates that the threat is being used in the wild.

Other variants

We have observed other actors using the PRISM backdoor for their operations. However, in the majority of these cases, the actor(s) use the original PRISM backdoor as is, without performing any major modifications. This fact, combined with the open-source nature of the backdoor, impedes us from properly tracking the actor(s) activity.

Conclusion

PRISM is an open-source simplistic and straightforward backdoor. Its traffic is clearly identifiable and its binaries are easy to detect. Despite this, PRISM's binaries have been undetected until now, and its C&C server has remained online for more than 3.5 years. This shows that while bigger campaigns that receive more attention are usually detected within hours, smaller ones can slip through.

Alien Labs expects the adversaries to remain active and conduct operations with this toolset and infrastructure. We will continue to monitor and report any noteworthy findings.

Detection methods

The following associated detection methods are in use by Alien Labs. They can be used by readers to tune or deploy detections in their own environments or for aiding additional research.

SURICATA IDS SIGNATURES

alert http \$HOME_NET any -> \$EXTERNAL_NET any (msg:"AV TROJAN WaterDropX CnC Beacon"; flow:established,to_server; content:"GET"; http_method; content:"v="; http_uri; content:"act="; http_uri; content:"agent-waterdropx"; http_user_agent; startswith; endswith; reference:md5,5b714b1eb765493f2ff77e068a7c1a4f; classtype:trojan-activity; sid:4002615; rev:1;)

OSQUERY QUERIES

SELECT path as file_name, directory as file_path, uid as source_userid, gid as user_group_id, 'WaterDropx backdoor' as malware_family from file WHERE path = '/etc/.xid';

YARA RULES

```
rule PRISM {
```

meta:

author = "AlienLabs"

description = "PRISM backdoor"

reference = "https://github.com/andreafabrizi/prism/blob/master/prism.c"

```
strings:
    $s1 = "I'm not root :("
    $s2 = "Flush Iptables:\t"
    $s3 = " Version:\t\t%s\n"
    $s4 = " Shell:\t\t\t%s\n"
    $s5 = " Process name:\t\t%s\n"
    $s6 = "iptables -F 2> /dev/null"
    $s7 = "iptables -P INPUT ACCEPT 2> /dev/null"
    s = " started n = "
    $c1 = {
        E8 [4] 8B 45 ?? BE 00 00 00 00 89 C7 E8 [4] 8B 45 ?? BE 01 00 00 00
        89 C7 E8 [4] 8B 45 ?? BE 02 00 00 00 89 C7 E8 [4] BA 00 00 00 00
        BE [4] BF [4] B8 00 00 00 00 E8
   }
    c2 = {
        BA 00 00 00 00
       BE 01 00 00 00
       BF 02 00 00 00
       E8 [4]
        89 45 [1]
        83 ?? ?? 00
   }
condition:
    uint32(0) == 0x464C457F and
   filesize < 30KB and
    (4 of ($s*) or all of ($c*))
```

```
rule PrismaticSuccessor : LinuxMalware
```

{

}

```
meta:
   author = "AlienLabs"
   description = "Prismatic Successor malware backdoor"
   reference =
```

"aaeee0e6f7623f0087144e6e318441352fef4000e7a8dd84b74907742c244ff5"

```
copyright = "Alienvault Inc. 2021"
```

strings:

```
$s1 = "echo -e \""
$s2 = "[\x1B[32m+\x1B[0m]`/bin/hostname`"
$s3 = "[\x1B[32m+\x1B[0m]`/usr/bin/id`"
$s4 = "[\x1B[32m+\x1B[0m]`uname -r`"
$s5 = "[+]HostUrl->\t%s\n"
$s6 = "[+]PortUrl->\t%s\n"
$s7 = "/var/run/sshd.lock"
```

\$shellcode = {

```
48 31 C9
48 81 E9 [4]
48 8D 05 [4]
48 8D 05 [4]
48 8D [8]
48 31 [2]
48 2D [2-4]
E2 F4
}
$
$
1 = {
8B 45 ??
BE 00 00 00 00
89 C7
E8 [4]
8B 45 ??
BE 01 00 00 00
```

```
89 C7
        E8 [4]
        8B 45 ??
        BE 02 00 00 00
        89 C7
        E8 [4]
        8B 45 ??
        BA [4]
        BE [4]
        89 C7
        E8
    }
condition:
    uint32(0) == 0x464C457F and
    filesize > 500KB and filesize < 5MB and
    5 of ($s*) and
    all of ($c*) and
    #shellcode == 2
```

Associated indicators (IOCs)

}

The following technical indicators are associated with the reported intelligence. A list of indicators is also available in the <u>OTX Pulse</u>. Please note, the pulse may include other activities related but out of the scope of the report.

| TYPE | INDICATOR | DESCRIPTION |
|------------|--|-------------|
| SHA25 6 | 05fc4dcce9e9e1e627ebf051a190bd1f73bc83d876c78c6b3d86fc97b0d fd8e8 | PRISM v0.5 |

| SHA25 6 | 0af3e44967fb1b8e0f5026deb39852d4a13b117ee19986df5239f897914 d9212 | PRISM v0.5 |
|------------|--|----------------------------------|
| SHA25 6 | 0f42b737e30e35818bbf8bd6e58fae980445f297034d4e07a7e62a606d2 19af8 | Tiger0.5 |
| SHA25 6 | 0fba35856fadad942a59a90fc60784e6cceb1d8002af96d6cdf8e8c3533 025f7 | PRISM v0.5 (stripped down) |
| SHA25 6 | 342e7a720a738bf8dbd4e5689cad6ba6a4fc6dd6808512cb4eb294fb3ec f61cd | PRISM v0.5 (stripped down) |
| SHA25 6 | 3a3c701e282b7934017dadc33d95e0cc57e43a124f14d852f39c2657e00 81683 | PRISM v0.5 (stripped down) |
| SHA25 6 | 5999c1a4a281a853378680f20f6133e53c7f6d0167445b968eb49b844f3 7eab5 | PRISM v0.5 |
| SHA25 6 | 98fe5ed342da2b5a9d206e54b5234cfeeed35cf74b60d48eb0ef3dd1d7d 7bd59 | PRISM V1 |
| SHA25 6 | a8c68661d1632f3a55ff9b7294d7464cc2f3ece63a782c962f1dc43f0f9 68e33 | Udevd v1.0 |
| SHA25 6 | af55b76d6c3c1f8368ddd3f9b40d1b6be50a2b97b25985d2dde1288ceab 9ff24 | PRISM v0.5 (stripped down) |
| SHA25 6 | b6844ca4d1d7c07ed349f839c861c940085f1a30bbc3fc4aad0b496e8d4 92ce0 | WaterDropx v12 |
| SHA25 6 | b8215cafbea9c61df8835a3d52c40f9d2c6a37604dd329ef784e9d92bad 1f30f | PRISM v0.5 |

| SHA25 6 | b8cceb317a5d2febcd60318c1652af61cd3d4062902820e79a9fb9a4717 f7ba2 | PRISM v0.5 |
|---------------|--|----------------------------------|
| SHA25 6 | be7ec385e076c1c1f676d75e99148f05e754ef5b189e006fb53016ce9ae f59e0 | PRISM v0.5 (stripped down) |
| SHA25 6 | c679600b75c6e84b53f4e6e21f3acbec1621c38940c8f3756d0b027c7a0 58d9c | PRISM v0.5 |
| SHA25 6 | c802fa50409edf26e551ee0d134180aa1467a4923c759a2d3204948e14a 52f12 | PRISM v0.5 |
| SHA25 6 | c8525243a68cba92521fb80a73136aaa19794b4772c35d6ecfec0f82eca d5207 | PRISM v0.5 |
| SHA25 6 | d3fa1155810be25f9b9a889ee64f845fc6645b2b839451b59cfa77bbc47 8531f | WaterDropx v9 |
| SHA25 6 | dd5f933598184426a626d261922e1e82cb009910c25447b174d46e9cac3 d391a | WaterDropx v7 |
| SHA25 6 | e14d75ade6947141ac9b34f7f5743c14dbfb06f4dfb3089f82595d9b067 e88c2 | PRISM v2.2 |
| SHA25 6 | f126c4f8b4823954c3c69121b0632a0e2061ef13feb348eb81f634379d0 11913 | PRISM V3 |
| DOMAI N | 457467[.]com | Command & Control server |
| SUBDO MAIN | zzz.457467[.]com | Command & Control server |

| DOMAI N | rammus[.]me | Command & Control server |
|---------------|--|--------------------------------------|
| SUBDO MAIN | s.rammus[.]me | Command & Control server |
| SUBDO MAIN | sw.rammus[.]me | Command & Control server |
| DOMAI N | wala1[.]com | Command & Control server |
| SUBDO MAIN | www.wa1a1[.]com | Command & Control server |
| DOMAI N | waterdropx[.]com | Command & Control server |
| SUBDO MAIN | r.waterdropx[.]com | Command & Control server |
| SUBDO MAIN | <pre>spmood222.mooo[.]com</pre> | Command & Control server |
| SHA25 6 | 933b4c6c48f82bbb62c9b1a430c7e758b88c03800c866b36c2da2a5f72c 93657 | PrismaticSucce ssor (packed) |
| SHA25 6 | aaeee0e6f7623f0087144e6e318441352fef4000e7a8dd84b74907742c2 44ff5 | PrismaticSucce ssor (unpacked) |
| SHA25 6 | baf2fa00711120fa43df80b8a043ecc0ad26edd2c5d966007fcd3ffeb28 20531 | PrismaticSucce ssor (packed) |

| SHA25 6 | f19043c7b06db60c8dd9ff55636f9d43b8b0145dffe4c6d33c14362619d 10188 | PRISM backdoor |
|------------|--|---------------------------------|
| SHA25 6 | eeabee866fd295652dd3ddbc7552a14953d91b455ebfed02d1ccdee6c85 5718d | PRISM backdoor |
| SHA25 6 | 3a4998bb2ea9f4cd2810643cb2c1dae290e4fe78e1d58582b6f49b232a5 8575a | PRISM backdoor |
| SHA25 6 | 3366676681a31feadecfe7d0f5db61c4d6085f5081b2d464b6fe9b63750 d4cd8 | PRISM backdoor |
| SHA25 6 | cc3752cc2cdd595bfed492a2f108932c5ac28110f5f0d30de8681bd1031 6b824 | PrismaticSucce ssor (packed) |
| SHA25 6 | baf2fa00711120fa43df80b8a043ecc0ad26edd2c5d966007fcd3ffeb28 20531 | PrismaticSucce ssor (packed) |
| SHA25 6 | eb64ee2b6fc52c2c2211018875e30ae8e413e559bcced146af9aa84620e 3312f | PRISM backdoor |
| SHA25 6 | d1d65b9d3711871d8f7ad1541cfbb7fa35ecc1df330699b75dd3c1403c7 54278 | PRISM backdoor |
| SHA25 6 | 77ddc6be62724ca57ff45003c5d855df5ff2b234190290545b064ee4e11 45f63 | PrismaticSucce ssor (packed) |
| SHA25 6 | 1de9232f0bec9bd3932ae3a7a834c741c4c378a2350b4bbb491a1023622 35017 | PRISM backdoor |
| SHA25 6 | 7ed15e59a094ca0f9ccac4c02865172ad67dcfc5335066f67fe3f11f68d d7473 | PRISM backdoor |

| SHA25 6 | 1eb6973f70075ede421bed604d7642fc844c5a47c53d0fb7a9ddb21b0bb 2519a | PRISM backdoor |
|------------|--|-----------------------------|
| SHA25 6 | 6f983303bb82d8cc9e1ebf8c6c1eb7c17877debc66cd1ac7c9f78b24148 a4e46 | PRISM backdoor |
| SHA25 6 | e4fe57d9d2c78a097f38cba7a9aad7ca53da24ecbcad0c1e00f21d34d8a 82de4 | PRISM backdoor |
| SHA25 6 | b08d48cc12c6afa5821a069bd6895175d5db4b5a9dde4e04d587c3dec68 b1920 | PRISM backdoor |
| DOMAI N | z0gg[.]me | Command & Control |
| DOMAI N | x63[.]in | Command & Control |
| DOMAI N | x47[.]in | Command & Control |
| URL | https://github.com/lirongchun/i/ | Malicious git repository |
| IP | 45.199.88[.]86 | Command & Control |

Mapped to MITRE ATT&CK

The findings of this report are mapped to the following <u>MITRE ATT&CK Matrix</u> techniques:

TA0010: Exfiltration

T1041: Exfiltration Over C2 Channel

TA0002: Execution
 T1059: Command and Scripting Interpreter

- TA0005: Defense Evasion
 - T1027: Obfuscated Files or Information
 - T1564: Hide Artifacts
 - T1562: Impair Defenses
 - T1014: Rootkit
 - T1036: Masquerading

Share this with others

Tags: malware, malware research, alienvault labs, prism