Ferocious Kitten: 6 years of covert surveillance in Iran

SL securelist.com/ferocious-kitten-6-years-of-covert-surveillance-in-iran/102806/







Ferocious Kitten is an APT group that since at least 2015 has been targeting Persian-speaking individuals who appear to be based in Iran. Although it has been active for a long time, the group has mostly operated under the radar and has not been covered by security researchers to the best of our knowledge. It is only recently that it drew attention when a lure document was uploaded to VirusTotal and went public thanks to <u>researchers on Twitter</u>. Since then, one of its implants <u>has been analyzed</u> by a Chinese threat intelligence firm.

We were able to expand on some of the findings about the group and provide insights into the additional variants that it uses. The malware dropped from the aforementioned document is dubbed 'MarkiRAT' and used to record keystrokes, clipboard content, provide file download and upload capabilities as well as the ability to execute arbitrary commands on the victim machine. We were able to trace the implant back to at least 2015, where it also had variants intended to hijack the execution of the Telegram and Chrome applications as a persistence method.

Interestingly, some of the TTPs used by this threat actor are reminiscent of other groups that are active against a similar set of targets, such as Domestic Kitten and Rampant Kitten. In this report we aim to provide more details on these findings and our own analysis on the mechanics of the MarkiRAT malware.

Background

Two suspicious documents that were uploaded to VirusTotal in July 2020 and March 2021, and which seem to be operated by the same attackers, caught our attention. One of the documents is called "وادى2" (translates from Persian as "Romantic Solidarity With Lovers of Freedom2.doc") and contains malicious macros that are accompanied by an odd decoy message attempting to convince the victim to enable its content:

one content image content





Decoy content in one of the malicious documents

After enabling their content, both documents drop malicious executables to the infected system and display messages against the regime in Iran, such as the following (translated from Persian):

1 I am Hussein Jafari

2

- 3 I was a prisoner of the regime during 1363-64.
- 4 Add my name to the prisoners' statement of Iraj Mesdaghi about the bloodthirsty mercenary.
- 5 Please use the nickname Jafar for my own safety and my family.

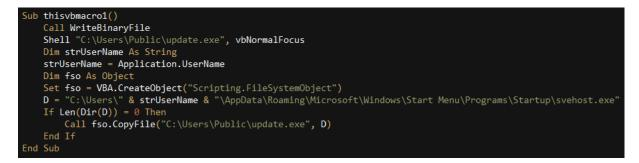
6

- 7 Hussein Jafari
- 8 July 1399

سراوان ای تشنه ی آزادی زبه پا خیز که من هم با تو هستم. نه من بلکه ما با تو هستیم. تو ای در فقر و تو ای در ظلم و تو ای در سکوت و تو ای در خفقان ما با تو هستیم اینجانب حسین جعفری زمستان 99 زندانی سال های 63 تا 64 در زندان های رژیم بوده ام. نام مرا به بیانه ی زندانیان در مورد مزدور تشنه به خون ایراج مصداقی اضافه کنید. لطفا به خاطر امنیت خودم و خانواده ام از نام مستعار جعفر استفاده شود. حسین جعفری تیر ماه 99

Messages that appear in the documents after enabling their content

The macros in the documents convert an embedded executable from hexadecimal and write it to the "Public" folder as "update.exe". Afterwards, the payload gets copied to the "Startup" directory under the name "svehost.exe" to ensure it automatically runs when the system is started:



Macros copying the payload to the startup folder

In addition to the above documents, we managed to find malicious executables that were used by the attackers and date back to as early as 2015. It seems that in the past the attackers delivered executables directly to the victims and only recently introduced weaponized documents as the initial infection vector.

Moreover, the attackers used the "right-to-left override" technique that causes parts of the executables' names to be reversed, making them appear to have a different extension such as .jpg or .mp4, rather than their real one. When run, the executables display decoy content to the victims, with some presenting images of protests against the Iranian regime and its institutions, or videos from resistance camps.



Decoy image found within one of the malicious executables showing a protest against the central bank of Iran

Analysis of MarkiRAT

The aforementioned infection vectors are used to deploy unique malware we dubbed MarkiRat. While we were able to identify several versions of it, it is evident that the core of the malware remained the same. The internal name of the implant, as becomes apparent from PDB paths in the executable binaries, is 'mklg'. This name perhaps stands for 'Mark KeyLogGer', where 'Mark' is an internal HTML tag used by the implant.

During its activity, we could see that the authors changed the compilation environment and incorporated new libraries to hinder both manual and automatic static analysis. From 2015 to February 2018, the malware was compiled with Visual Studio 2013 and 2015, whereas in February 2018, the developers moved to Visual Studio 2017 and embedded the malware's logic within Microsoft Foundation Class (MFC) classes. In accordance with these changes, the internal name was also modified to 'mfcmklg.pdb'.

The MarkiRAT implant starts by performing the following actions:

- Creates a mutex named "Global\\{2194ABA1-BFFA-4e6b-8C26-D1BB20190312}" during initialization of an MFC CWnd class instance.
- Expands the environment variable 'PUBLIC' to be used as the base directory for the malware's work repository, which is located under 'Appdata\Windows'.
- Checks the running processes on the victim machine to look for 'exe' (Kaspersky) or 'bdagent.exe' (Bitdefender). If one of them is found
 it will be indicated using a numeric value passed to the server via a parameter named 'k', using a GET request to the URL as outlined
 below. The presence of a security solution from Kaspersky will be denoted with the value '1' and Bitdefender with the value '3'. However,
 no change in the malware's behavior was observed based on this check.
 - 1 hxxp://C2/ech/client.php?u=[computername]_[username]&k=[AV_value]
- Creates a log file named 'nfo' with information as shown below (time of the implant's initiation and its execution path).
 - 1
<mark>Hello: Fri Mar 5 18:56:27 2021
 - 2 </mark>
<mark>C:\Users\[username]\AppData\Local\Temp\sample.exe</mark>

- Initiates communication with the C2 server by issuing an HTTP POST request, registering the victim as a new client using the URL scheme and body content specified below:
 - 1 POST hxxp://[C2 address]/i.php?u=[computername]_[username]&i=[IP address]

2

3 p=
Windows Title1

>b>Windows Title2

The expected server response acknowledging registration is:

- 1 3
- 2 LOK
- 3 0
- Issues an additional beacon to the C2 server by using Microsoft's BITS administration utility with the following commands:
 - 1 > bitsadmin /cancel pdj
 - 2 > bitsadmin /create pdj
 - 3 > bitsadmin /SetPriority pdj HIGH
 - 4 > bitsadmin /addfile pdj "hxxp://[C2 address]/i.php?u=[computername]-[username]&i=[proxy ip]" %PUBLIC%\AppData\Libs\p.b
 - 5 > bitsadmin /resume pdj

The purpose of this part is not entirely clear, but we think it's probably used to bypass a potential proxy server in the victim network, thus providing the C2 with the victim's IP.

 Starts a keylogger with all keystrokes and clipboard content being stored locally in the aforementioned .nfo file, exfiltrated to the C2 using the same URL described previously in the POST request. It is interesting to note that an active Keepass (password manager) process gets killed before starting the keylogger. This is likely intended to force the user to restart the program and enter a master password that is then stolen via the keylogger.

Following these actions, the malware initiates a thread to constantly beacon the C2, waiting to receive commands and executing them accordingly. The beacon request is issued with the following request:

1 GET hxxp://[C2 address]/ech/echo.php?req=rr&u=[computername]_[username]

The expected response carries a command to be executed and needs to be formatted as JSON. It is then parsed using the open-source library JsonCPP, where the following commands are supported:

cmd	cmd2	cmd3	Description
delay	argument: time to sleep in milliseconds	-	Sleep for a given amount of milliseconds
uploadsf	argument: path to directory that will be enumerated for file upload	-	Upload all the files in the argument repository. The upload is performed by using the following POST request: hxxps://[C2]/up/uploadx.php?=u=[computername]_[username]
uploads	argument: path to directory that will be enumerated for file upload	-	Upload files in the argument repository. The malware is looking for files carrying specific extensions: .rtf, .doc, .docx, .xls, .xlsx, .ppt, .pptx, .pps, .ppsx, .txt, .gpg, .pkr, .kdbx, .key, .jpg. These formats suggest that the threat actor is interested in Office documents, encryption keys, password manager files and image files.The upload is performed by using the same POST request as the one used by the 'uploadsf' command
upload	argument: path to file to upload	-	Upload a specific file (argument) using the same URL than the 'uploadsf' command

smart	dir	-	List files and repositories. The listing is sent to hxxp://[C2]/ech/rite.php
smart	upload	-	upload files with carrying specific extensions (.pdf, .rtf, .doc, .docx, .xls, .xlsx, .ppt, .pptx, .pps, .ppsx, .txt; .jpg, .kdbx, .key) from pre-defined, common directories, namely: Desktop, Documents, Pictures, Downloads, ViberPC, Skype, Telegram and additional drives.
smart	fulldir	-	List files and directories looking for filenames with the specific extensions (.pdf, .rtf, .doc, .docx, .xls, .xlsx, .ppt, .pptx, .pps, .ppsx, .txt; .jpg, .kdbx, .key) located in pre-defined, common directories: Desktop, Documents, Pictures, Downloads, ViberPC, Skype, Telegram and additional drives. The listing is sent to hxxp://[C2]/ech/rite.php
runinhome	argument: executable file name	-	Run an executable located in the malware repository in the user's home directory.
download	argument1: URL to download the file	argument2: path to store the downloaded file	Download a file from the C2 server and store locally (filename: argument2)

Any other command that doesn't fit the above patterns will be forwarded and processed as an argument to 'cmd.exe /c' and run via the 'ShellExecuteW' API. Additionally, each beacon is accompanied with a screenshot that is initially saved as 'scr.jpg' in the public directory and subsequently issued to the C2 using the same HTTP POST request as in the 'uploadsf' command.

Telegram hijacking variant

One of the discovered MarkiRAT variants was used to intercept the execution of Telegram and launch the malware along with it. The core of the malware is the same as described previously for MarkiRAT, with the exception of functions in charge of the malware's deployment on the victim machine. These conduct the following actions:

- Check for the Telegram installation directory by enumerating the files on disk and looking for the 'exe' binary in a directory named 'tdata' (internal repository used by the Telegram desktop utility).
- If the file exists, the malware copies itself to the same directory as 'exe', while preserving the icon of the Telegram application.
- Modify the shortcut that launches Telegram by replacing its path to the one corresponding to 'exe', as outlined below.

Telegram Properties								
Security General	Details Shortcut	Previous Versions Compatibility						
5 Te	elegram							
Target type: Application								
Target location: tdata								
Target:	ata\Roaming\Telegram Desktop\tdata\data.exe''							
Start in:								
Shortcut key:	None							
Run:	Normal window \checkmark							
Comment:	Telegram							
Open File L	ocation Chang	ge Icon Advanced						

Telegram shortcut launching the payload along with the legitimate executable

Following these actions, if 'data.exe' is executed as a result of initiating Telegram, the usual deployment logic is skipped and the malware directly executes the real Telegram application along with the malicious MarkiRAT payload.

Chrome hijacking variant

Another interesting variant targets the Chrome browser and can be split into two components going by the following internal names (as evident from the PDB paths left in them):

- mklgsecondary.pdb
- mklgchrome.pdb

The first stage logic is performed by 'mklgsecondary' which serves the purpose of downloading a file named 'chrome.txt' from a C2 server using the BITS utility. The downloader modifies the Chrome shortcut using the same method previously described for the Telegram variant. The downloaded PE file ('chrome.txt'/'mklgchrome') gets executed each time the user starts Chrome, thereby running the real Chrome application as well as executing the MarkiRAT payload. As is the case with variants targeting Telegram installations, the usual initialization routine is skipped.

Downloader

One unique and fairly recent variant is a plain downloader that follows a similar convention to the aforementioned MarkiRAT implants. It also leverages MFC and embeds its logic within a CDialog class, getting executed upon initiation of an MFC dialog object during runtime. Notably, it contains the PDB path 'D:\mklgs\mfcdownl\Release\mfcdownl.pdb', resembling those used by the malware authors in all other variants, and contacts the C2 server behind the domain 'microsoft.com-view[.]space', which was also observed in other recent MarkiRAT samples. The use of this sample diverges from those used by the group in the past, where the payload was dropped by the malware itself, suggesting that the group might be in the process of changing some of its TTPs.

The execution flow of this component is mostly straight-forward and consists of the following actions:

- The malware checks for command line arguments containing a URL path to the C2 server and the file name used for the downloaded executable. If less than three arguments are passed, the program terminates.
- The file is downloaded from the hardcoded domain 'com-view[.]space' using the WinHttp API, passing the second argument as the server path from which the file will be downloaded and employing the third argument for the retrieved payload's filename to be saved in the %PUBLIC% directory.
- The malware generates a numeric value based on the current system time and uses it to rename the downloaded binary (i.e., it will be stored as <numeric_value>.exe in the %PUBLIC% directory).
- Finally, the downloaded payload is executed by resolving the path of exe and passing the newly generated path of the downloaded binary as an argument. The resulting command line is initiated as a new process using the 'CreateProcessW' API function.

Interestingly, the sample contains hardcoded strings in Arabic taken from the Quran that appear at the beginning of the function with the malware's business logic. The second verse means "*And We shall raise a barrier in front of them and a barrier behind them, and cover them over so that they will not be able to see*." It is often used when one is being chased by an enemy, in the hope that they are overlooked.



Verses from the Quran in the malware

Evidence of Android implants

Apart from the PE malware, we were able to identify several URLs in our telemetry that suggest there were Android applications hosted on the C2 infrastructure:

- hxxp://updatei[.]com/ddd/classes.dex
- hxxp://updatei[.]com/hr.apk

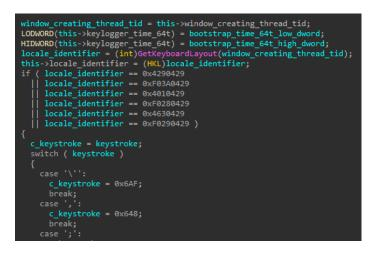
Unfortunately, we were unable to obtain the underlying samples and can therefore only assume that these are malicious implants targeted at mobile users, developed and leveraged by the threat actor. That said, similar activity aimed at targets in Iran suggests that actors engaged in this type of pursuit may very well be operating several campaigns, each focusing on a different technical platform with categorized targeting based on victim profiles. An example of this was mentioned in our recent APT trends report and discussed more thoroughly in a private report delivered to customers of our APT reporting service, where we identified the DomesticKitten threat actor spreading both Windows- and Android-based malware against Persian-speaking users within the same timeframe.

Who are the targets?

The attack appears to be mainly targeting Iranian victims. In addition to the mostly Persian file names, some of the malicious websites used subdomains impersonating popular services in Iran to appear legitimate. For example, "aparat.com-view[.]space" was mimicking Aparat, an Iranian video sharing service, while "khabarfarsi.com-view[.]org" was mimicking an Iranian news website.

In addition to the Telegram payload variant analyzed above, one of the malicious samples discovered was a backdoored version of Psiphon, an open-source VPN tool often used to bypass internet censorship. The targeting of Psiphon and Telegram, both of which are quite popular services in Iran, underlines the fact that the payloads were developed with the purpose of targeting Iranian users in mind. Moreover, the decoy content displayed by the malicious files often made use of political themes and involved images or videos of resistance bases or strikes against the Iranian regime, suggesting the attack is aimed at potential supporters of such movements within the country.

A stronger indicator for the aforementioned victim profile can be observed in the code itself, particularly in the keylogger's logic. Before writing a keystroke to the log, the malware obtains the current locale identifier using the 'GetKeyboardLayout' API. The retrieved value is checked against several hardcoded paths in which the low DWORD is set to 0x0429. This value corresponds to the Persian language ID, thereby solidifying the assessment that the targeted users are Persian speaking.



Locale check before writing a keystroke to a file, showing hardcoded values corresponding to the Persian language ID (0x0429)

The Kitten connection

During our analysis we found similarities between Ferocious Kitten and other threat groups, namely Domestic Kitten and Rampant Kitten, both in terms of their TTPs and victims. Like Domestic Kitten, Ferocious Kitten has used the same set of C2 servers over long periods of time and shows the same URL patterns for C2 communication using only three letters such as "updatei[.]com/fff/" or "updatei[.]com/fil/".

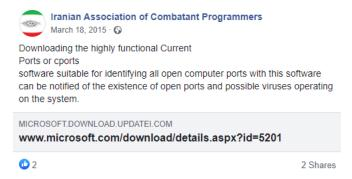
Just like Rampant Kitten, both threat groups attempted to gather information from the Keepass password manager and changed the execution flow of Telegram Desktop to ensure the persistence of their malware. And although we were unable to find solid connections between the codebase or infrastructure of these groups, the various campaigns operated by the three threat groups share a distinct targeting scheme and go after Iranian victims.

The WHOIS information of the malicious domains showed that Ferocious Kitten used Iranian hosting services such as Pardaz IT or Farasat IT Group. Furthermore, some of the PDBs in the malicious samples from 2017 mentioned the name "Ghabli" (e.g., 'D:\ghabli\Projects\mklgtelegram\Release\mklgtelegram.pdb'), which appears to be a Persian surname.

B1	1E	6F	30	ΕO	D2	71	CA	01	00	00	00	44	ЗA	5C	67	±.o0àÒqÊD:∖g
68	61	62	6C		5C		72	6F	6A		63	74	73	5C		habli\Projects\m
6B	6C	67	74		6C	65	67	72	61		5C	52		6C		klgtelegram\Rele
61	73		5C		6B	6C	67	74		6C	65	67	72	61		ase\mklgtelegram
2E			62					03				82	01			.pdb,

PDB path from a Ferocious Kitten sample

An interesting thing to note is that one of the domains we are monitoring for related activity, 'updatei[.]com', appeared in a Facebook page called "Iranian Association of Combatant Programmers" (translated from Persian). The attackers registered this domain in February 2015, and the post was published in March of the same year. The URL mentioned in the post was meant to download an archive called "cports.rar" that supposedly contained the "cports.exe" tool; unfortunately, we couldn't examine the archive's contents because the website was down at the time of analysis.



Translated post from Facebook page mentioning one of the malicious domains

Conclusions

Ferocious Kitten is an example of an actor that operates in a wider ecosystem intended to track individuals in Iran. Such threat groups do not appear to be covered that often and can therefore get away with casually reusing infrastructure and toolsets without worrying about them being taken down or flagged by security solutions.

Additionally, such groups are known to target various platforms (most notably Windows and Android) and often share TTPs, as indicated in this report. The latter in particular may suggest that the underlying actors may be interconnected, sharing developers or operating under a mutual supervisor. While not technically impressive, it's interesting that the actor created specialized variants to be launched alongside popular programs, namely Chrome and Telegram. The technical sophistication of the toolset doesn't appear to be a high priority for the attackers, who seem to be more intent on expanding their arsenal.

Ferocious Kitten

6 Years of Covert Surveillance in the Middle East

Watch Video At: https://youtu.be/r7SSbVocePg

IOCs

MD5	SHA1	SHA256
5B4B42A8A730FAE1B786326F27613DA4	736331C23D1813278C458B5EA8334AB14511AFA6	E7986CD2D31EDD7CCB872DC1F0F74
91EBDE892ED57F19C0CBAB98D04648CE	9BCF60F1C806947DBBB0729F2E07496ABE1B47B7	2E8288C4603A04281127055B749E246
7C83EC6D8459AC989669899071F41AE1	A7F6963929A5709A841DE71D99EFB1F91CF31F8E	BA300A293CC4BC39DD9D40A3C53EC
B2FE8C3BA2B9639F34C1727D50C4918D	1B9908CEC557879382B63F071EC710BE5B68EE79	7699C50E8FED564B83FB0996E700FE
4F1C9411739F7D3E5E418D4CD264E9A3	A1DD1AEE6BB3EE3F8C3CEE08955F3285C4E95439	EC7196E98B7990B69ED58F49E5A87D
698201F289110A6DCFF75407AB02E917	B59910F3AD87010140100EA63B9A474136BB5A97	FA9C0E0CB88B34D51DEB257639314C
61DA1A5FA3D0D4E69A9EA6AF53A91E45	397C359064C5282276B7717731A6FDB998C31A0F	489B895AD66F13C2A4FFEB218E735C
254A065A2C9CF8FF6BDD98EC120B3222	93AE9778E55764F05E7D637E10A0D77EC3F6F6F7	AB3E9F65C60C1760AFC99629CAEE7f
6747E3953775FB226DA0723A94490FDB	F37003A6B6896D233A019E0E672FD9E92D261FC0	54BD9FE21289FAC0D48CC388AA35E(
D22D9CE61E6AEA72AA9A8A233530DB43	9923473C594FF12904E37A2405F619A7DC98D905	3A4EF9B7BD7F61C75501262E8B9E31

F9509755C5781F87788FFDF9EFAD075D	3E30D4DA7AA25CA8D44851848B05EFF758CEEB46	274BEB57AE19CBC5C2027E08CB2B7
CE5A7612892F27299362AE0569507E04	609D4099CA91A494B22738E2050DD8CF12C61917	B71C87AD8A0D179FC317656B339A57
B0632B202EB5D204DF112E1B5BAC3F21	4C33552788239DCF044CDDEE51D2000F04509FC1	A7C25D943F8B8689B4A55771349DD7
3D6D731F03A0FCF4DB9506FF9BDB7231	83E00F2E844795606B90C314495E91932B14F863	405DEB3A129DF7B56357966B723A14
1FE34D84A058156296E86888DDD5CAC9	B7B6345D9107CF7997646F3B04ED423C1271D070	636FEE51245685DE8F85D2D8AF1DD1
C888F680B9BC3AABF0EC1CDD312436B5	B831C659335F669F7C2B48ABE281F066BE75D7AF	1E21645147AA4EAC33495AA1713FFA
8187B9A9AF3EB78EE3B1190BB1DB967E	C2E9EAE6F870737DD4B6A6057BAC35FF7CC5E244	D723B7C150427A83D8A08DC613F686
E43E11B074FA7B071DEC9BC294E0F95C	FFB76C958C1B53AF09913C268C8E90F873D53F1A	3C94EBA2E2B73B2D2230A62E4513F4

- <u>APT</u>
- <u>Cyber espionage</u>
- Google Android
- Google Chrome
- Instant Messengers
- <u>Keyloggers</u>
- Malware Descriptions
- <u>Malware Technologies</u>
- RAT Trojan
- <u>Targeted attacks</u>

Authors



Ferocious Kitten: 6 years of covert surveillance in Iran

Your email address will not be published. Required fields are marked *