# New Lemon Duck variants exploiting Microsoft Exchange Server

news.sophos.com/en-us/2021/05/07/new-lemon-duck-variants-exploiting-microsoft-exchange-server/

#### Rajesh Nataraj

May 7, 2021



In March, Microsoft <u>published a set of critical fixes to Exchange Server</u> following the discovery of <u>ProxyLogon</u>—an exploit that was stolen or leaked from researchers within hours of its disclosure to Microsoft. The exploit is now widely available to cybercriminals, and unpatched and vulnerable Microsoft Exchange Servers continue to attract many threat actors to install cryptocurrency-miners, ransomware and to steal sensitive information from their environment.

Recently, we discovered that ProxyLogon has been added to an update to <u>Lemon Duck</u>, an advanced crypto miner malware. While many of these attacks follow a familiar approach already documented by researchers, we discovered variants of Lemon Duck attacks that use a collection of new approaches in their attempts to compromise vulnerable Exchange Server instances. Because of commonalities across all of these variants, we believe they are part of the same Lemon Duck campaign,

Some of the more interesting aspects of these ProxyLogon-based Lemon Duck attacks include:

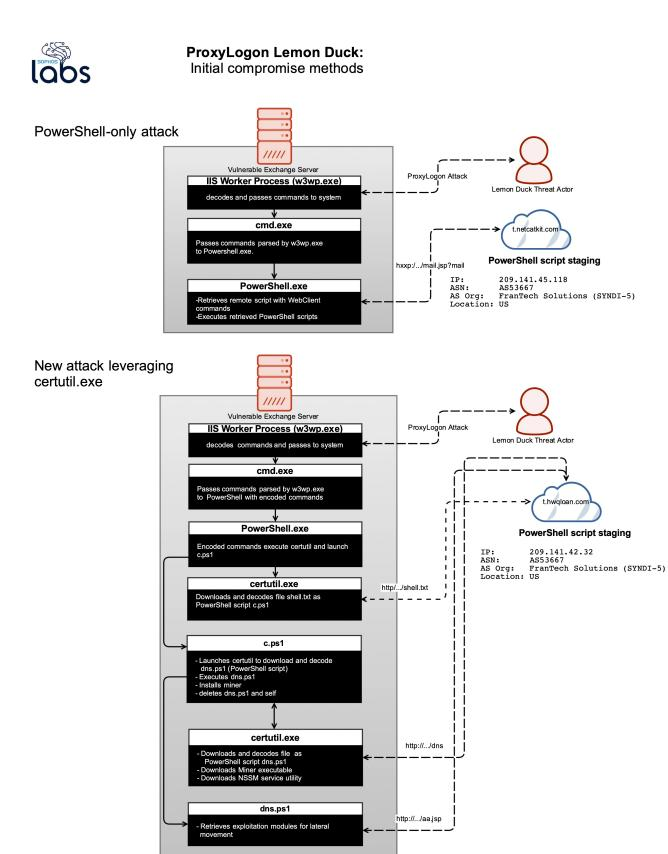
• The deployment of multiple copies of the web shells dropped in the attack.

- The installation of the miner payload as a Windows service to establish persistence,
- Use of an Oracle WebLogic server exploit used to attempt to move laterally to other servers on the network.
- In some cases, the use of **certutil** (a Windows Certificate Services command-line utility) to download the Lemon Duck payload, which is launched using PowerShell.
- The creation of a user account with remote desktop access.
- Updates to Lemon Duck's defense evasion code attempt to disable and remove even more security products .
- In one variant of this campaign, a **Cobalt Strike beacon** is delivered as part of the payload.

## Exploiting Microsoft Exchange Server

In previous Lemon Duck campaigns targeting the Windows platform, the threat actor behind the malware has downloaded and executed the miner malware through PowerShell. But in some of these new campaigns, the attacker used **certutil** to download the malicious script and executables to the disk, and then used PowerShell to execute them.

We found several different flavors of the Lemon Duck attack targeting vulnerable Exchange Server instances. All exploited the IIS worker process (w3wp.exe) to execute commands on the vulnerable Exchange Server target. The first method, which downloads a malicious PowerShell script from a URL ending in **/mail.jsp?mail**, is similar in attack vectors and code flow to the previously existing Lemon Duck campaign. This was the most common attack seen in our telemetry.



The initial compromise phase of two ProxyLogon-based Lemon Duck attacks. But a few customers were targeted with other approaches—two of which abused the **certutil.exe** utility. In the first of those, diagrammed above, certutil was abused to download a PowerShell script. In another variant, the attackers used certutil to directly download a compiled Python executable payload and start it with Windows' scheduler; the Python script in turn launches malicious PowerShell commands and downloads a Cobalt Strike beacon.

We also witnessed an attempted file-less attack, in which the Lemon Duck actor sent commands identical to the code used in script-based exploits to be directly executed by the Windows command-line interface (cmd.exe), attempting to create a user and gain Remote Desktop access to the targeted servers. The username and password used in these commands were identical to those used in the certutil-based attacks. This and other factors lead us to believe that these attacks were executed by the same threat actor.

### Hiding the Web-Shell



#### Hiding the webshell

We noticed several variants of China Chopper web shells used in this campaign—the same family of web shells seen in other ProxyLogon related attacks. Once the targeted Exchange server was compromised, the attacker began to copy the initially-dropped web shell to multiple different directories, and changed the attributes of the web shell files to make them hidden with read-only permission.

#### **Disabling Security Products**

In some campaigns we've observed, Lemon Duck's miner tries to uninstall security product from the machine by using WMI (Windows Management Instrumentation). In this campaign, the attacker takes additional steps—using forced process kills **(taskkill)** to disable some security products, and using commands to Windows' service controller to stop and remove the security products from the machine. Security products that have tamper protection features are immune to these attacks.

end /c start /b wric.exe product above "name like "Electl" call uninstall /nointeractive	
<pre>cmd /c start /b weic.exe product users "mane like "XXXasperskyXX"" call uninstall /nointeractive cmd /c start /b weic.exe product users "mane like "XXvastX" call uninstall /nointeractive</pre>	
end /c start /b wwic.exe product where "name like "Kavp%" call uninstall /nointeractive	
cmd /c start /b wwic.exe product where "name like "XSocurityX"" call uninstall /mointeractive	
<pre>cmd /c start /b wwic.exe product where "mame like "ZentVirusX" call uninstall /nointeractive</pre>	
<pre>cmd /c start /b wmic.exe product where "name like "Shorton Security%"" call uninstall /nointeractive cmd /c "C:\Progra-iValwarebytes\Anti-Malware\unins800.exe" /verysilent /suppressesgboxes /norestart</pre>	
the first of the standard of the fact and the fact and the standard of the standard of the standard standard of the standard o	
cmd /c metsh advfirewall sull allprofiles state off	
cmd /c metsh advfirewall firewall delete rule 350777777	
<pre>cmd /c netsh advfirewall firewall delete rule LiveUpdate368 cmd /c netsh advfirewall firewall delete rule 368LeakFixer.exe</pre>	
cm / r math advfriemall firemall delate rule 306/227	
cmd /c metsh advfirewall firewall delete rule 358bdoctor.exe	
cmd /c metsh advfirewall firewall delete rule 350metcfg.exe	
cmd /c metsh advfirewall firewall delate rule 3685eclogon	
cmd /c matsh advfirewall firewall delete rule 360rp.exe cmd /c metsh advfirewall firewall delete rule 360rps.exe	
and /c metsh advfirewall firewall delate rule 358safe.exe	
cmd /c metsh advfirewall firewall delete rule 360safe_cq.exe	
cmd /c metsh advfirewall firewall delete rule 360EvtMgr.exe	
end /c match advfirewall firewall delate rule 368se.exe	
cmd /c metsh advfirewall firewall delete rule 360777-7777 cmd /c metsh advfirewall firewall delete rule 360sdUpd.exe	
cmd /c metsh advfirewall firewall delete rule 3587777	
cmd /c metsh advfirewall firewall delete rule 350??????	
cmd /c metsh advfirewall firewall delete rule 360sd.exe	
<pre>cmd /c netsh advfirewall firewall delete rule 360speedid.exe cmd /c netsh advfirewall firewall delete rule 360Tray.exe</pre>	
cmd /c taskkill /im 360bdoctor.exe /F	
cmd /c taskkill /im 360mp.exe /F	
cmd /c taskkill /im 368mpc.exe /F	
cmd /c taskkill /im 360saFe_cq.exe /F cmd /c taskkill /im 360saFe_se.exe /F	
end /c taskkill /im 366sd.eve /F	
cmd /c taskkill /im 360speedld.exe /F	
cmd /c taskkill /im 360Tray.exe /F	
cmd /c taskkill /la 368LogCenter.exe /F	Uninstall Security
cmd /c taskkill /im 360tray.exe /F cmd /c taskkill /im 360speedld.exe /F	Offinistan Occurity
cmd /c taskkill /im 360se.exe /F	
cmd /c 🏨 stop SecurityHealthService	
cmd /c 🗰 stop SecurityHealthService cmd /c 🗰 stop wwawserv	
cmd /c 🏨 stop SecurityHealthService	
cmd /c 😹 stop SecurityHealthService cmd /c 🐱 stop waasMedicSvc cmd /c 🕫 stop WaaSMedicSvc cmd /c 🕫 stop werSvc cmd /c 📽 stop pepsvc	
<pre>cmd /c W stop SecurityHealthService cmd /c W stop WaasNedicSvc cmd /c W stop WaasNedicSvc cmd /c W stop WarSvc cmd /c W stop wprsvc cmd /c W stop Sense</pre>	
<pre>cmd /c &amp; stop SecurityHealthService cmd /c &amp; stop wuauserv cmd /c &amp; stop WarSwc cmd /c &amp; stop WarSwc cmd /c &amp; stop warswc cmd /c &amp; stop mpscvc cmd /c &amp; stop wdWisSvc</pre>	
<pre>cmd /c W stop SecurityHealthService cmd /c W stop WaasNedicSvc cmd /c W stop WaasNedicSvc cmd /c W stop WarSvc cmd /c W stop wprsvc cmd /c W stop Sense</pre>	
<pre>cmd /c is stop SecurityHealthService cmd /c is stop wwauserv cmd /c is stop waSNedicSvc cmd /c is stop WerSvc cmd /c is stop MerSvc cmd /c is stop Sense cmd /c is stop MinDefend</pre>	
<pre>cmd /c is stop SecurityHealthService cmd /c is stop WaaSMedicSvc cmd /c is stop WarSvc cmd /c is stop WiNSFend cmd /c is stop whinService cmd /c is stop whersvc cmd /c is stop whersvc cmd /c is stop whersvc cmd /c is stop hersvc cmd /c i</pre>	
<pre>cmd /c % stop SecurityHealthService cmd /c % stop wasNedicSvc cmd /c % stop wasNedicSvc cmd /c % stop WarSvc cmd /c % stop WarSvc cmd /c % stop Sense cmd /c % stop WinDeFend cmd /c % stop System Protection Service" cmd /c % stop *Sophos System Protection Service" cmd /c % stop *Sophos AutoUpdate Service"</pre>	
<pre>cmd /c is stop SecurityHealthService cmd /c is stop waaWedicSvc cmd /c is stop WaaSMedicSvc cmd /c is stop WarSvc cmd /c is stop space cmd /c is stop MulliSVc cmd /c is stop MulliSVc cmd /c is stop MulliSFend cmd /c is stop unsevc cmd /c is stop Protection Service*</pre>	
<pre>cmd /c is stop SecurityHealthService cmd /c is stop wauserv cmd /c is stop waSNedicSvc cmd /c is stop WarSvc cmd /c is stop WarSvc cmd /c is stop sense cmd /c is stop wiNDsFend cmd /c is stop wiNDsFend cmd /c is stop wiNDsFend cmd /c is stop visevc cmd /c is stop visevc cmd /c is stop Sense Protection Service* cmd /c is stop "Sophos System Protection Service* cmd /c is stop "Sophos AutoUpdate Service" cmd /c is stop "Sophos AutoUpdate Service"</pre>	
<pre>cmd /c % stop SecurityHealthService cmd /c % stop wasNedicSvc cmd /c % stop wasNedicSvc cmd /c % stop wasNedicSvc cmd /c % stop wkerSvc cmd /c % stop sense cmd /c % stop wkinSvc cmd /c % stop wkinSvc cmd /c % stop wkinSvc cmd /c % stop wkinSvc cmd /c % stop sense cmd /c % stop sense cmd /c % stop sense cmd /c % stop *Sophos System Protection Service* cmd /c % stop *Sophos AutoUpdate Service* cmd /c % stop *Sophos Endpoint Defense Service* cmd /c % stop SAVService cmd /c % stop SAVService cmd /c % stop SAVService cmd /c % stop SAVService</pre>	
<pre>cmd /c is stop SecurityHealthService cmd /c is stop wasNedicSvc cmd /c is stop wasNedicSvc cmd /c is stop wasNedicSvc cmd /c is stop wasNec cmd /c is stop Sense cmd /c is stop MinDeFend cmd /c is stop MinDeFend cmd /c is stop inSophos System Protection Service" cmd /c is stop "Sophos System Protection Service" cmd /c is stop "Sophos AutoUpdate Service" cmd /c is stop "Sophos AutoUpdate Service" cmd /c is stop Sophos Endpoint DeFense Service" cmd /c is stop SAVAdminService cmd /c is stop PHContExtrSvc</pre>	
<pre>cmd /c % stop SecurityHealthService cmd /c % stop MuaSMedicSvc cmd /c % stop MuaSMedicSvc cmd /c % stop MusSwc cmd /c % stop MurSvc cmd /c % stop SecurityHealthService cmd /c % stop MulliSvc cmd /c % stop MulliSvc cmd /c % stop MulliSvc cmd /c % stop *Sophos System Protection Service* cmd /c % stop *Sophos System Protection Service* cmd /c % stop *Sophos System Protection Service* cmd /c % stop *Sophos SecurityHealthService* cmd /c % stop *Sophos Service* cmd /c % stop Sophos Service cmd /c % stop Sophos Service cmd /c % stop Sophos Service cmd /c % stop SAVAdminService cmd /c % stop SAVAdminService</pre>	
<pre>cmd /c is stop SecurityHealthService cmd /c is stop wasNedicSvc cmd /c is stop wasNedicSvc cmd /c is stop wasNedicSvc cmd /c is stop wasNec cmd /c is stop Sense cmd /c is stop MinDeFend cmd /c is stop MinDeFend cmd /c is stop inSophos System Protection Service" cmd /c is stop "Sophos System Protection Service" cmd /c is stop "Sophos AutoUpdate Service" cmd /c is stop "Sophos AutoUpdate Service" cmd /c is stop Sophos Endpoint DeFense Service" cmd /c is stop SAVAdminService cmd /c is stop PHContExtrSvc</pre>	
<pre>cmd /c % stop SecurityHealthService cmd /c % stop WasNedicSvc cmd /c % stop WasNedicSvc cmd /c % stop WarSvc cmd /c % stop WarSvc cmd /c % stop Sense cmd /c % stop WinDefend cmd /c % stop WinDefend cmd /c % stop WinDefend cmd /c % stop Sophos System Protection Service" cmd /c % stop "Sophos System Protection Service" cmd /c % stop "Sophos System Protection Service" cmd /c % stop Sophos System Protection Service" cmd /c % stop Sophos System Protection Service" cmd /c % stop Sophos Service cmd /c % stop SoutherService cmd /c % stop SAUdeInService cmd /c % stop SAUdeInService cmd /c % stop PHContExtrSvc cmd /c % stop PHContExtrSvc</pre>	
<pre>cmd /c % stop SecurityHealthService cmd /c % stop WaaSMedicSvc cmd /c % stop WarSvc cmd /c % stop WarSvc cmd /c % stop WarSvc cmd /c % stop SecurityHealthService cmd /c % stop SecurityHealthService cmd /c % stop shows cmd /c % stop MinDeFend cmd /c % stop *Sophos System Protection Service* cmd /c % stop *Sophos System Protection Service* cmd /c % stop *Sophos SecurityHealthService* cmd /c % stop *Sophos Service* cmd /c % stop *Sophos Service cmd /c % stop SecurityHealthService cmd /c % stop PMContExtrSvc cmd /c % stop PMECalla cmd /c % stop SecurityHealthService cmd /c % stop SecurityHealthService cmd /c % stop SecurityHealthService cmd /c % stop SecurityHealthSecu</pre>	
<pre>cmd /c % stop SacurityHealthService cmd /c % stop WasNedicSvc cmd /c % stop WasNedicSvc cmd /c % stop WarSvc cmd /c % stop WarSvc cmd /c % stop Sense cmd /c % stop WinDefend cmd /c % stop WinDefend cmd /c % stop WinDefend cmd /c % stop "Sophos System Protection Service" cmd /c % stop Sophos AutoUpdate Service" cmd /c % stop Sophos AutoUpdate Service" cmd /c % stop Sophos Endpoint Defense Service" cmd /c % stop SAVAdminService cmd /c % stop SAVAdminService cmd /c % stop SAVAdminService cmd /c % stop PMContExtrSvc cmd /c % stop PMContExtrSvc cmd /c % stop PMEVIzsIa cmd /c % stop PMEVIzsIa cmd /c % stop SavesMabAgent cmd /c % stop SavesMabAgent cmd /c % stop SavesMabAgent cmd /c % stop SavesMabAgent</pre>	
<pre>cmd /c % stop SecurityHealthService cmd /c % stop MualMedicSvc cmd /c % stop MuaSMedicSvc cmd /c % stop messvc cmd /c % stop sesvc cmd /c % stop SecurityHealthService cmd /c % stop SecurityHealthSecurityHealthSecurityHealthSecurityHealthSecurity cmd /c % stop SecurityHealthSecurityH</pre>	
<pre>cmd /c % stop SecurityHealthService cmd /c % stop MuaSMedicSvc cmd /c % stop MuaSMedicSvc cmd /c % stop MurSvc cmd /c % stop sense cmd /c % stop sense cmd /c % stop Sense cmd /c % stop MulliSvc cmd /c % stop MulliSvc cmd /c % stop shows Protection Service" cmd /c % stop "Sophos System Protection Service" cmd /c % stop "Sophos AutoUpdate Service" cmd /c % stop Selvestentoe cmd /c % stop Selve</pre>	
<pre>cmd /c % stop SecurityHealthService cmd /c % stop Mususerv cmd /c % stop Musserv cmd /c % stop MurSvc cmd /c % stop SecurityHealthServic cmd /c % stop SecurityHealthServic cmd /c % stop SecurityHealthServic cmd /c % stop SecurityHealthServic cmd /c % stop MultiSSvc cmd /c % stop MultiSSvc cmd /c % stop MultiSSvc cmd /c % stop Musser cmd /c % stop Sophos System Protection Service" cmd /c % stop Sophos Sublegate Service" cmd /c % stop SavService cmd /c % stop PMContExtrSvc cmd /c % stop PMScanner cmd /c % stop SevesMubAgent cmd /c % stop SevesMubAgent cmd /c % stop SavSedMubAgent cmd /c % stop SavSedMubAgent c</pre>	
<pre>cmd /c % stop SacurityHealthService cmd /c % stop Muauserv cmd /c % stop MarSvc cmd /c % stop MarSvc cmd /c % stop SacurityHealthService cmd /c % stop Savesive cmd /c % stop Savesive cmd /c % stop Savesive cmd /c % stop Savesive cmd /c % stop MWantExtrSvc cmd /c % stop MWantExtrSvc cmd /c % stop Savesive cmd /c % delate "Sophos Endpoint Defense Sarvice" cmd /c % delate Savesive cmd /c % delate Sav</pre>	
<pre>cmd /c % stop SacurityHealthService cmd /c % stop MuasAmdicSvc cmd /c % stop MuaSAmdicSvc cmd /c % stop MurSvc cmd /c % stop space cmd /c % stop Sacuration cmd /c % stop Sacuration cmd /c % stop MultiSvc cmd /c % stop MultiSvc cmd /c % stop MultiSvc cmd /c % stop MultiSvc cmd /c % stop Sachos System Protection Service" cmd /c % stop Sachos Service cmd /c % stop Service Service cmd /c % stop Service Service cmd /c % delate "Sophos Service" cmd /c % delate Solves Service cmd /c % delate Sophos Service cmd /c %</pre>	
<pre>cmd /c % stop SacurityHealthService cmd /c % stop Muauserv cmd /c % stop MarSvc cmd /c % stop MarSvc cmd /c % stop SacurityHealthService cmd /c % stop Savesive cmd /c % stop Savesive cmd /c % stop Savesive cmd /c % stop Savesive cmd /c % stop MWantExtrSvc cmd /c % stop MWantExtrSvc cmd /c % stop Savesive cmd /c % delate "Sophos Endpoint Defense Sarvice" cmd /c % delate Savesive cmd /c % delate Sav</pre>	
<pre>cmd /c &amp; stop SecurityHealthService cmd /c &amp; stop MauSMedicSvc cmd /c &amp; stop MauSMedicSvc cmd /c &amp; stop MauSMedicSvc cmd /c &amp; stop MauSVedicSvc cmd /c &amp; stop Sense cmd /c &amp; stop Sense cmd /c &amp; stop MiNiSvc cmd /c &amp; stop MiNiSvc cmd /c &amp; stop MiNiSvc cmd /c &amp; stop MiNiSvc cmd /c &amp; stop "Sophos System Protection Service" cmd /c &amp; stop "Sophos Endpoint Defense Service" cmd /c &amp; stop Source cmd /c &amp; stop MautinService cmd /c &amp; stop Mautextervice cmd /c &amp; stop Mautextervice cmd /c &amp; stop Mautextervice cmd /c &amp; stop Source cmd /c &amp; stop Source cmd /c &amp; stop Source cmd /c &amp; stop Mautextervice cmd /c &amp; stop Mautextervice cmd /c &amp; stop Source cmd /c &amp; stop Mautextervice cmd /c &amp; dalate "Sophos System Protection Service" cmd /c &amp; dalate Sophos System Protection Service cmd /c &amp; dalate Sophos System Protection Service cmd /c &amp; dalate Sophos System Protection Service cmd /c &amp; dalate Sophos Service cmd /c &amp; dalate Sophos Stop Mautextervice cmd /c &amp; dalate Sophos Service cmd /c &amp; dalate Sophos Service cmd /c &amp; dalate Sophos Sophos Service c</pre>	
<pre>cmd /c % stop SacurityHealthService cmd /c % stop MaxWerv cmd /c % stop MaxSedicSxc cmd /c % stop MarSvc cmd /c % stop MarSvc cmd /c % stop MarSvc cmd /c % stop MiniSvc cmd /c % stop MiniSvc cmd /c % stop MiniSvc cmd /c % stop MiniSvc cmd /c % stop Saphos System Protection Service" cmd /c % stop "Sophos System Protection Service" cmd /c % stop Saphos AutoUpdate Service" cmd /c % stop Saphos System Protection Service" cmd /c % stop SavKentose cmd /c % stop SavKentose Empoint DoFanes Service" cmd /c % stop SavKentose SavKentose cmd /c % stop SavKentose cmd /c % stop SavKentose cmd /c % stop SavKentose cmd /c % stop SavKentose SavKentose cmd /c % stop SavKentose SavKentose cmd /c % stop SavKentose cmd /c % stop SavKentose SavKentose cmd /c % stop SavKentose SavKentose cmd /c % stop SavKentose cmd /c % stop SavKentose cmd /c % stop SavKentose cmd /c % stop SavKentose SavK</pre>	
<pre>cmd /c is stop SecurityHealthService cmd /c is stop MaxWerv cmd /c is stop MarSvc cmd /c is stop Sophos System Protection Service" cmd /c is stop "Sophos System Protection Service" cmd /c is stop Sophos Service cmd /c is stop Sophos AutoUpdate Service cmd /c is stop Sophos Service cmd /c is deltar "Sophos Service cmd /c is deltar Sophos Service cmd /c is d</pre>	
<pre>cmd /c = stop SecurityHealthService cmd /c = stop Muasserv cmd /c = stop MuaSvet cmd /c = stop MurSve cmd /c = stop Sophos System Protection Service" cmd /c = stop "Sophos System Protection Service" cmd /c = stop Sophos Indopint Defense Service" cmd /c = stop Sophos Indopint Defense Service cmd /c = stop MurSverice cmd /c = stop MurSverice cmd /c = stop Sophos System Protection Service" cmd /c = stop Sophos Indopint Defense Service cmd /c = stop Sophos System Protection Service cmd /c = stop MurSverice cmd /c = stop Sophos System Protection Service cmd /c = delete "Sophos System Protection Service" cmd /c = delete "Sophos System Protection Service" cmd /c = delete "Sophos System Protection Service" cmd /c = delete Sophos System Protection Service cmd /c = delete Sophos System Protection cmd /c = delete Sophos Sophos System Protec</pre>	
<pre>cmd /c is stop SecurityHealthService cmd /c is stop MaxWerv cmd /c is stop MarSvc cmd /c is stop Sophos System Protection Service" cmd /c is stop "Sophos System Protection Service" cmd /c is stop Sophos Service cmd /c is stop Sophos AutoUpdate Service cmd /c is stop Sophos Service cmd /c is deltar "Sophos Service cmd /c is deltar Sophos Service cmd /c is d</pre>	
<pre>cmd /c = stop SecurityHealthService cmd /c = stop MulasServ cmd /c = stop Sophos System Protection Servica* cmd /c = stop Sophos AutoApdate Servica* cmd /c = stop Sophos AutoApdate Servica* cmd /c = stop MulasServ cmd /c = stop MulasServica cmd /c = stop MulasServica cmd /c = stop MulasServica cmd /c = stop Sophos AutoApdate Servica* cmd /c = stop Sophos AutoApdate Servica* cmd /c = stop Mulas cmd /c = stop MulasServica cmd /c = stop MulasServica cmd /c = stop Mulas cmd /c = stop Mulas cmd /c = stop Sophos Servica* cmd /c = stop Sophos Servica cmd /c = stop Sophos Servica cmd /c = stop Sophos Servica* cmd /c = stop Sophos Servica cmd /c = stop Sophos Servica cmd /c = stop Sophos Servica* cmd /c = stop Sophos Servica cmd /c = stop S</pre>	

Products

Cobalt Strike Beacon

In <u>earlier versions of Lemon Duck</u>, the threat actor delivered a compiled Python executable to the compromised machine that included a variety of attack modules for lateral movement, including the Eternal Blue exploit, Mssql Bruteforce, and the PassTheHash attack.

In this campaign, the Python compiled executable doesn't carry attack modules; instead, it delivers Cobalt Strike payloads through a PowerShell script. A Cobalt "beacon" is loaded into the newly spawned PowerShell process memory, and then it attempts to communicate with a command and control server. Unfortunately, the C&C server was down during our investigation.

Additionally, we noticed that these executables are delivered only in this campaign (\*.hwqloan.com). It is impossible to precisely determine the motive of the attacker, but we assume that they are testing out new attack vectors before deploying them widely.

```
"BeaconType": HTTP,
"Port": 80,
"SleepTime": 2000,
"MaxGetSize": 1398104,
"litter": 0,
"Server": "ps2.hwqloan.com,vhosts.hwqloan.com,
'get-uri": "/image/"
"Spawnto_x86": "Xwindir%\\syswow64\\rundll32.exe",
"Spawnto_x64": "%windir%\\sysnative\\rundl132.exe",
"CryptoScheme": 0,
"Proxy_Behavior": "Use IE settings",
"license-id": 1359593325,
"KillDate": 0,
"bProcInject_StartRWX": "True",
"bProcInject UseRWX": "True",
"bProcInject_MinAllocSize": 0,
"ProcInject_Execute": ["CreateThread", "SetThreadContext", "CreateRemoteThread", "RtlCreateUserThread"],
"ProcInject_AllocationMethod": "VirtualAllocEx",
"ProcInject_Stub": "DOL1VETkeTUWta/pZ76SVQ==",
                                                                                                                  Cobalt
"bUsesCookies": "False",
"http_get_header":
   {'Host: cs2.sqlnetcat.com'
            'HAccept: text/html,application/xhtml+xml,application/xml;q=0.9,*/*1;q=0.8'
     'Referer: http://www.google.com'
             'Pragma: no-cache
     'Cache-Control: no-cache'
     - jpg
        }.
"http_post_header":
    {'Host: cs2.sqlnetcat.com'
             'Content-Type: application/octet-stream'
     'Referer: http://www.google.com'
             'Pragma: no-cache'
     'Cache-Control: no-cache'
     'asp'
        },
```



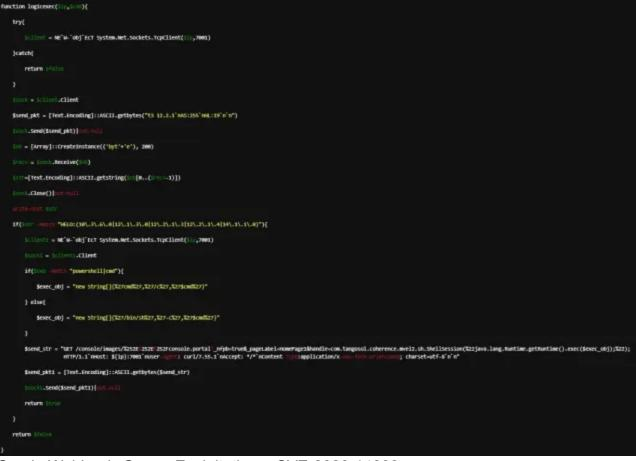
GET /image/ bjmfcmmfannodiniliagljfnpkkfaofccpfoaibnmhhiljikonoalcbcngimfamhkpgdlpcipegjokjaoflmacbplgcepaiiiopoaebgi lhebeffinnafaoanhpepfgblmmcelpjfijmllchpaimojlkhellhdgcikiinmahgmjhpcclecjoconcmbpkdbgiiefflnbgonkghkkfjd pjimfgpgmnfnihapmpeklkafdcpnceiiecfacafdfinghe-.jpg HTTP/1.1 Host: ps2.hwqloan.com Accept: text/html,application/xhtml+xml,application/xml;q=0.9,\*/\*1;q=0.8 Referer: http://www.google.com Pragma: no-cache Cache-Control: no-cache User-Agent: Mozilla/5.0 (compatible; MSIE 8.0; Windows NT 6.1; Trident/5.0) Connection: Keep-Alive Cookie: cfduid=d23785ab79b94ece718546e7cf8e538d51618341786 HTTP/1.1 404 Not Found Date: Wed, 14 Apr 2021 03:29:18 GMT Content-Type: text/html; charset=iso-8859-1 Transfer-Encoding: chunked Connection: keep-alive Cache-Control: max-age=1800 CF-Cache-Status: HIT Age: 116 cf-request-id: 0970062cec0000fd8276211000000001 Report-To: {"endpoints": [{"url": "https:///a.nel.cloudflare.com//report? s=mgTWzfykN39Lum5KgxZSz@QHiYpuYEA9E09p24nZ6QKqfwLWUtt5sxGHwBiI7%2B51@%2FIJkLWwFG4ImgfINeaiVynFxvRsQILZrv2 ZppK1oNo%3D"}],"group":"cf-nel","max\_age":604800} NEL: {"max\_age":604800, "report\_to":"cf-nel"} Server: cloudflare CF-RAY: 63f9d95b1e0cfd82-ORD alt-svc: h3-27=":443"; ma=86400, h3-28=":443"; ma=86400, h3-29=":443"; ma=86400 105 <IDOCTYPE HTML PUBLIC "-//IETF//DTD HTML 2.0//EN"> chtml>chead> <title>404 Not Found</title> </head><body> <h1>Not Found</h1> The requested URL was not found on this server. (hr> <address>Apache Server at ps2.hwqloan.com Port 80</address> </body></html> ø

#### Cobalt C&C Communication Oracle WebLogic Server – Remote Code Execution

Oracle WebLogic is a Java EE application server used by enterprises and it is supported across multiple operating systems. these unpatched vulnerabilities in these servers are always a potential target for many threat-actors to mine cryptocurrency. This attack vector is a recent update and available across all Lemon Duck campaigns.

The attack exploits CVE-2020-14882, a remote code execution vulnerability, to download and execute a malicious script on vulnerable WebLogic servers. Both Windows and Linux platforms are targeted by this threat actor, using exploits crafted for each.

The attacker can easily find WebLogic servers through a port scan on (7001/TCP), followed by sending out a specially crafted packet. The server responds to the request with the product version information. If the version matches those vulnerable to the exploit—10.3.6.0.0, 12.1.3.0.0, 12.2.1.3.0, 12.2.1.4.0 and 14.1.1.0.0— the attacker attempts to execute the exploit code through an HTTP request.



Oracle WebLogic Server Exploitation – CVE-2020-14882 Miner Installation

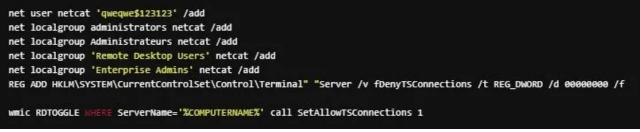
As in previous campaigns, Lemon Duck's Miner installation happens in the final stage of the compromise. The attacker uses certutil to download both the miner component and a 3rd party utility called <u>NSSM (Non-Sucking Service Manager)</u>. NSSM is used to install the miner module as a service with a name as "Windowsm\_Update" and later using the service controller to change the display name and description of this service as "Microsofts Defender Antivirus Network Inspection Service".

* ABOUT	XMRig/6.3.			
* LIBS	libuv/1.31.0 hwloc/2.2.0			
* HUGE PAGES	unavailable			
* 1GB PAGES	unavailable			
* CPU	Intel(R) Core(TM) i7-7700 CPU @ 3.60GHz (1) x64 AES L2:0.3 MB L3:8.0 MB 1C/1T NUMA:1			
MEMORY	2.9/5.9 GB (49%)			
* DONATE	0%			
* ASSEMBLY	auto:intel			
* POOL #1	api.890.la:6363 algo auto			
* POOL #2	api.678.sh:6363 algo auto			
* COMMANDS	hashrate,	pause, re	sume, re <mark>s</mark> ults, connection	
* HTTP API	127.0.0.1:	53669		
[2021-04-15 01:	42:34.339]	net	use pool api.890.la:6363 121.4.105.135	
[2021-04-15 01:	42:34.340]	net	new job from api.890.la:6363 diff 75000 algo rx/0 height 2339510	
[2021-04-15 01:	42:34.341]	сри	use argon2 implementation AVX2	
[2021-04-15 01:	42:34.341]	randomx	init dataset algo rx/0 (1 threads) seed aef2d93d89bcfbe1	
[2021-04-15 01:	42:34.359]	randomx	allocated 2336 MB (2080+256) huge pages 0% 0/1168 +JIT (17 ms)	
[2021-04-15 01:	43:11.097]	randomx	dataset read <u>y (3</u> 6736 ms)	
[2021-04-15 01:	43:11.097]	сри	use profile rx (1 thread) scratchpad 2048 KB	
[2021-04-15 01:	43:11.100]	сри	READY threads 1/1 (1) huge pages 0% 0/1 memory 2048 KB (3 ms)	
[2021-04-15 01:	44:15.147]	miner	speed 10s/60s/15m 243.1 227.9 n/a H/s max 276.9 H/s	

XMRIG Crypto Miner

#### Access Compromised Machines Through RDP

Before deleting the files used to drop the miner, the attacker tries to create a user account and add it to the local Administrator group followed by enabling the remote desktop connection. As mentioned earlier, we noticed suspicious events on some vulnerable Exchange Server instances where the user account was created directly through the IIS worker process using the same username and password.



User Account Created to Retain Access **Detection Guidance** 

Sophos endpoint security products block these attacks on multiple layers, Detection coverage more specific to these payloads are **Troj/ASPDoor-U**, **Troj/WebShel-O**, **Mal/Chopper-A**, **Mal/MineJob-B**, **CXmal/CrtUtil-A**, **HPmal/mPShI-B**, **C2\_10a**, **Lateral\_1b**, **Exec\_6a**, **AMSI/Cobalt-A**, **AMSI/WMIpersi-B** and **AMSI/PSobfus-F**.

A list of indicators of compromise is posted on the SophosLabs GitHub page.

#### Acknowledgements

SophosLabs would like to thank Michael Wood and Sean Gallagher for their contribution to this post.