# The rise of QakBot

scybersecurity.att.com/blogs/labs-research/the-rise-of-qakbot



- 1. AT&T Cybersecurity
- 2. <u>Blog</u>

#### April 15, 2021 | Dax Morrow

This blog was jointly written with Ofer Caspi. Some of the links in this blog require an OTX account, and the QakBot infrastructure tracker will require readers to be customers with access to the Threat Intel subscription.. Thanks to the following researchers and the MalwareBazaar Project:

### **Executive summary**

AT&T Alien Labs closely monitors the evolution of crimeware such as the <u>QakBot</u> (also known as Qbot) malware family and campaigns in connection with QakBot. The jointly coordinated takedown of the actors behind Emotet in late <u>January</u> has left a gap in the cybercrime landscape, which QakBot seems poised to fill.

Key Points:

TA551 has added QakBot to its arsenal, which also includes IcedID.

QakBot employs anti-virus evasion, anti-detection, and anti-sandbox tactics across the entire spectrum of the attack.

- The actor(s) behind QakBot possess a modular framework consisting of maldoc builders, signed loaders, and DLLs that produce initially low detection rates at the beginning of the attack, which creates opportunities to deliver additional malware such as Egregor and Cobalt Strike.
- The actor(s) responsible for QakBot have an active affiliate program.
- TA551, Cobalt Strike, and QakBot have all been observed jointly within the context of individual campaigns.

# Analysis

Qakbot, also known as QBot or Pinkslipbot, is a modular information stealer. It has been active since 2007 and primarily used by financially motivated actors. It was initially known as a banking Trojan and a loader using C2 servers for payload delivery; however, its use expanded beyond strictly being a <u>banking trojan</u>. The hallmarks of a QakBot infection chain consist of a phishing lure (T1566) delivered via email chain hijacking or spoofed emails that contain context-aware information such as shipping, work orders, urgent requests, invoices, claims, etc. The phishing emails alternate between file attachments (T1566.001) and links (T1566.002). QakBot is often used as a gateway entry, similar to TrickBot or Emotet, that leads to post exploitation operations leveraging frameworks such as Cobalt Strike as well as delivering <u>Ransomware</u>.

QakBot email lures are not the most sophisticated; however, by using contextually aware themes that originate from hijacked email chains or potentially compromised accounts within a user's social circle, they are effective. Figure 1 below illustrates an example of a recent QakBot lure with the subject "Re: SIGNED QUOTE" and a ZIP file attachment labeled "Cancellation\_Letter\_272020508-02242021.zip".

Re: SIGNE	DQUOTE
Sent time:	Wednesday, February 24, 2021 7:25 PM
To:	
Attachments:	Cancellation Letter 272020508-02242021.zip
To: Subject: =?U	IF-8?B?UmU6IFNJR05FRCBRVU9URQ==?=
MIME-Versio	
	crosoft Outlook 16 0
X-Mailer: Mi	crosoft Outlook 10.0

Figure 1. QakBot "Signed Quote" Email Lure

The actors further establish the trust and confidence of the targeted user by presenting a semi-official looking DocuSign graphic that guides the user through the process of enabling the Excel 4 Macros. A representative sample, <u>78ea3550e2697cd06b07df568242f7fc9f57e4d2b297b74f6ce26e97613de53a</u>, seen in a recent QakBot campaign is shown in Figure 2 below.

STEPS ARE R	EQUIRED TO FULLY CUSIGN.	DECRYPT THE DO	OCUMENT,		
lick on "Enable e	diting" to unlock the ed	diting document down	loaded from the inte	met	
Protected View	his file originated from an Inte	rnet location and might be un	safe. Click for more details.	Enable Editing	
	ontent" to perform Mic	rosoft Word Decryptio	on Core to start		
he decryption of	he document.	+			
Security Warning	Macros have been disabled.	Enable Content			

Figure 2. QakBot DocuSign Lure

QakBot Excel spreadsheets often contain hidden spreadsheets, Excel 4.0 macros, spreadsheet formulas, and BIFF records all designed to pass a visual inspection from the user with the added benefit of bypassing detection mechanisms that attempt to parse multiple legacy formats inside the spreadsheet. Figure 3 below shows a screenshot of output from the open-source <u>XLMMacroDeobfuscator</u> tool, which decodes obfuscated Excel 4.0 macros.

CELL:AG16 , FullEvaluation , AL19()	
CELL:AL19 , FullEvaluation , CALL("Doc1AU14:AU14LMon","URLDownloadToFileA","JJCCBB",0,Doc2AA100:AA100,"H	Doc1AS8:AS8",0)
CELL:AL24 , PartialEvaluation , "&=EXEC(""Doc1AD15:AD15Doc1AS8:AS8Doc1AE15:AE15egisterServer"")"	
CELL:AL25 , End , HALT()	

Figure 3. XLMMacroDeobfuscator Output for a QakBot Excel 4.0 Macro Spreadsheet

Once the Excel 4.0 macro is decoded it is possible to see the CALL to URLDownloadToFileA, which downloads the QakBot DLL in this campaign from http[:]//rlyrt26rnxw02vqijgs[.]com/fera/frid[.]gif. Next, the EXEC function is evaluated which executes "rundll32.exe nxckew.wle, DIIRegisterServer". It is also a common tactic for QakBot to execute "regsvr32.exe -s nxckew.wle,DIIRegisterServer". Both instances are designed to evade sandbox environments that do not supply the expected <u>command line arguments</u>. A representative QakBot DLL analyzed by Alien Labs, <u>9a353d4b85b3097762282703f1807c2b459698966b967280c8e4e13cc56d2e28</u>, has two exports: the entry point (0x10005a5d) and DIIRegisterServer (0x10029c88)and if DIIRegisterServer is not called via regsvr32.exe or rundll32.exe with command line options, then only the entry point is called and the malicious code in DIIRegisterServer is not called. Figure 3 below shows improved readability and de-obfuscation of the macro by manually replacing and substituting the cell values and formulas.

```
CALL("URLMon","URLDownloadToFileA","JJCCBB",0,"<u>http://rlyrt26rnxw02vqijgs.com/fera/frid.gif</u>","..\nxckew.wle",0)
"&=EXEC("rundll32","..\nxckew.wle":"DllRegisterServer"")"
HALT()
```

Figure 3. Better de-obfuscation of the spreadsheet

The results of our additional de-obfuscation efforts are confirmed when the QakBot Excel spreadsheet is run inside a sandbox in Figure 4 below.

```
{
  "families": [],
  "description": "One or more non-safelisted processes were created",
  "severity": 3,
  "ttp": {},
  "markcount": 1,
  "references": [],
  "marks": [
   {
      "parent_process": "excel.exe",
      "type": "generic",
      "martian_process": "rundll32 ..\\nxckew.wle,DllRegisterServer"
    }
  1,
  "name": "process_martian"
}
```

Figure 4. OTX screenshot showing the "rundll32 ..\nxckew.wle, DllRegisterServer" execution

Before executing the main payload, the QakBot loader will first test the infected system to see if it is a good candidate for infection. The QakBot loader is responsible for checking its environment to include whether it is running on a Virtual Machine, identifying any installed and running security and monitoring tools such as AntiVirus products or common security researcher tools. Figure 5 below shows a high-level execution flow of the QakBot loader.

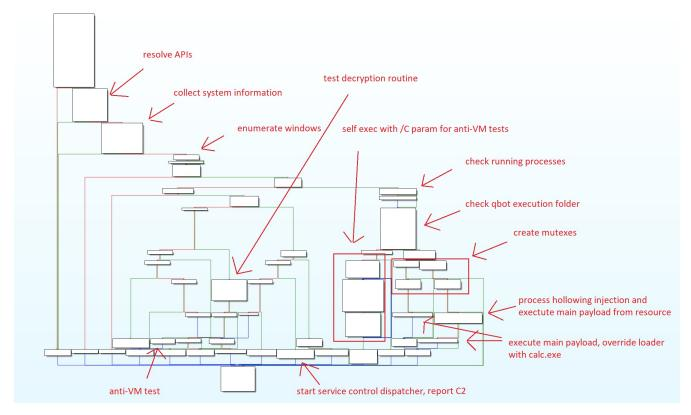


Figure 5. QakBot Execution Flow

To make detection and analysis harder, QakBot encrypts its strings and decrypts them at runtime before use. Once the QakBot execution logic is finished using a string, it will immediately delete the string from memory. An example of this can be seen in Figure 6 below, which shows QakBot decrypting a string containing the value for IpProcName passed as a parameter to the GetProcAddress API call. The selected function, which has been labeled in IDA Pro as, "oc\_clear\_mem" deletes the string memory right after it retrieves the process address.

# if ( !lpProcName ) return -2; \*(\_DWORD \*)GetProcAddress\_ = GetProcAddress(v1, lpProcName); oc\_clear\_mem((int \*\*)&lpProcName);

Figure 6. QakBot GetProcAddress and clear\_mem routines

When executed, QakBot will check whether it has previously been executed on the machine by checking for the specified malware folder. If QakBot discovers it is a first time run, it will relaunch itself from cmd.exe with the /C parameter that will inform the loader to proceed and run its Anti-VM checks on the machine and return the results to the parent process. If QakBot detects it is running in a VM environment, then the final payload will not be decrypted since QakBot uses the return value from these checks in its final decryption routine. Figure 7 below shows the QakBot environment check logic.

```
1int __usercall oc_anti_vm_test@<eax>(int a1@<ebx>)
2 {
3
    int v2; // [esp+0h] [ebp-8h]
    int *v3; // [esp+4h] [ebp-4h]
4
 5
 6
    if ( oc_check_vmx(a1) <= 0</pre>
 7
      && (int)oc_check_vm_port() <= 0</pre>
8
      && oc_check_hw_device_info() <= 0</pre>
      && oc_check_running_processes() <= 0</pre>
9
10
      && oc check loaded dlls() <= 0
                                                   // check if inject.dll or ivm-inject.dll are loaded
      && oc_check_malware_file_name() <= 0</pre>
11
12
      && oc_return_0() <= 0
                                                   // probably for future use
13
      && oc_return_0_() <= 0
                                                   // probably for future use
14
      && !oc_check_cpu() )
15
    {
16
      return 0;
17
   }
18
   v^2 = 1;
19 v3 = oc_decrypt_string_2();
20 if ( oc_check_file_attribute((int)v3) ) // C:\hiberfil.sysss
21 {
22
      v2 = 0;
23
      oc_check_vmx(a1);
24
      oc_check_vm_port();
25
      oc_check_hw_device_info();
26
      oc_check_running_processes();
      oc_check_loaded_dlls();
27
28
      oc_check_malware_file_name();
      oc_return_0();
29
30
      oc return 0 ();
31
      oc_check_cpu();
32 }
    oc_call_clear_mem((LPCSTR *)&v3);
33
34 if ( sub_403AE5() > 0 )
35
     v2 = 0;
36 return v2;
```

Figure 7. QakBot Environment Check Logic

Specifically, QakBot checks the system for the names of running processes that match the strings listed in Table 1 below.

#### PROCESS NAMES

Autoruns.exe	bds-vision-agent- app.exe	bds-vision-agent- nai.exe
bds-vision-apis.exe	CFF Explorer.exe	dsniff.exe
dumpcap.exe	Fiddler.exe	HashMyFiles.exe
idaq.exe	idaq64.exe	lordpe.exe
MultiAnalysis_v1.0.29 4.exe	netmon.exe	OLLYDBG.EXE

pr0c3xp.exe	ProcessHacker.exe	Procmon.exe
Procmon64.exe	regshot.exe	ResourceHacker.exe
runsample.exe	samp1e.exe	sample.exe
Tcpview.exe	TPAutoConnect.exe	VBoxService.exe
VBoxTray.exe	VGAuthService.exe	vm3dservice.exe
vmacthlp.exe	vmtoolsd.exe	windbg.exe
Wireshark.exe	x32dbg.exe	x64dbg.exe

#### Table 1. AntiVM process name checks for security, monitoring, and analysis tools

Figure 8 below shows the decryption routine for the security and monitoring tool strings (T1140).



Figure 8. QakBot decrypting tool check strings

QakBot will also add its folder to the Windows Defender exclusions setting located in the Registry (T1112), which prevents Defender from scanning QakBot artifacts. The Registry location can be seen in Figure 9 below.

```
🛄 🕍 🖼
SEG014:00406A15
SEG014:00406A15
SEG014:00406A15 ; Attributes: bp-based frame
SEG014:00406A15
SEG014:00406A15 oc_set_reg_to_hide_malware_from_defender proc near
SEG014:00406A15
SEG014:00406A15 var 8= dword ptr -8
SEG014:00406A15 var_4= dword ptr -4
SEG014:00406A15 arg_0= dword ptr 8
SEG014:00406A15
SEG014:00406A15 push
                       ebp
SEG014:00406A16 mov
                       ebp, esp
SEG014:00406A18 push
                       ecx
SEG014:00406A19 push
                       ecx
SEG014:00406A1A and
                       [ebp+var_4], 0
                                       ; SOFTWARE\\Microsoft\\Microsoft Antimalware\\Exclusions\\Paths
SEG014:00406A1E push
                     1F9Ah
SEG014:00406A23 call
                       oc_decrypt_string_2
SEG014:00406A28 push
                       4
SEG014:00406A2A lea
                       ecx, [ebp+var_4]
SEG014:00406A2D push
                       ecx
SEG014:00406A2E push
                       4
                       [ebp+arg_0]
SEG014:00406A30 push
SEG014:00406A33 mov
                        [ebp+var_8], eax
SEG014:00406A36 push
                       eax
                       HKEY LOCAL MACHINE
SEG014:00406A37 push
SEG014:00406A3C call
                       oc_set_registry
SEG014:00406A41 lea
                       eax, [ebp+var_8]
SEG014:00406A44 push
                       eax
SEG014:00406A45 call
                       oc_call_clear_mem
SEG014:00406A4A xor
                       eax, eax
SEG014:00406A4C add
                       esp, 20h
SEG014:00406A4F inc
                       eax
SEG014:00406A50 leave
SEG014:00406A51 retn
SEG014:00406A51 oc_set_reg_to_hide_malware_from_defender endp
SEG014:00406A51
```

Figure 9. QakBot adding exclusion paths to Windows Defender settings

In addition to the previously mentioned environment check, QakBot collects system information (T1082) such as computer name, system directories, user profiles, and more, which is shown in Figure 10 below.

```
GetVersionExA((LPOSVERSIONINFOA)&VersionInformation);
v15 = GetModuleHandleA("kernel32");
IsWow64Process = (BOOL (__stdcall *)(HANDLE, PBOOL))GetProcAddress(v15, "IsWow64Process");
cchReferencedDomainName = 0;
:: IsWow64Process = IsWow64Process;
if ( IsWow64Process )
{
 v17 = GetCurrentProcess();
 ::IsWow64Process(v17, (PBOOL)&cchReferencedDomainName);
}
dword 410980 = cchReferencedDomainName;
GetSystemInfo(&SystemInfo);
word_41097C = SystemInfo.wProcessorArchitecture;
GetWindowsDirectoryW((LPWSTR)&win dir, 0x104u);
if ( !GetEnvironmentVariableW(L"SystemRoot", Buffer, 0x104u) )
 SetEnvironmentVariableW(L"SystemRoot", &win dir);
if ( !GetEnvironmentVariableW(L"USERPROFILE", (LPWSTR)&::Buffer, 0x209u) )
{
 oc build string((wchar t *)&::Buffer, 0x105u, L"%s\\%s", &win dir, "TEMP");
 SetEnvironmentVariableW(L"USERPROFILE", &::Buffer);
}
if ( !GetEnvironmentVariableW(&off 40B864, (LPWSTR)&word 411D26, 0x20Au) )
 SetEnvironmentVariableW(&off_40B864, &::Buffer);
if ( !GetEnvironmentVariableA("SystemDrive", v25, 0x3Fu) )
 SetEnvironmentVariableA("SystemDrive", "C:");
cchReferencedDomainName = 127;
GetComputerNameW((LPWSTR)&dword 41249C, &cchReferencedDomainName);
v18 = lstrlenA(random_str_6_6);
v19 = oc calc crc32(0, (int)random str 6 6, v18);
v20 = oc_init_random_gen(v22, v19);
sub_404E6B(v20, (int)dword_412354, 0x20u);
oc_get_random_str((int)dword_412374, 1, 20);
dword_412394 = sub_405418();
return 1;
```

Figure 10. QakBot system information collection

QakBot will use process hollowing (T1055.012) in order to inject itself into explorer.exe. If it is unsuccessful then QakBot will attempt to inject itself into mobsync.exe or iexplore.exe. The screen shot in Figure 11 illustrates the QakBot process name decryption routine.

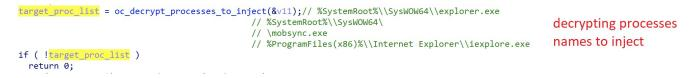


Figure 11. QakBot routine to decrypt process names for injection

Figure 12 below shows the QakBot logic to overwrite the suspended explorer.exe process and then resume its execution.

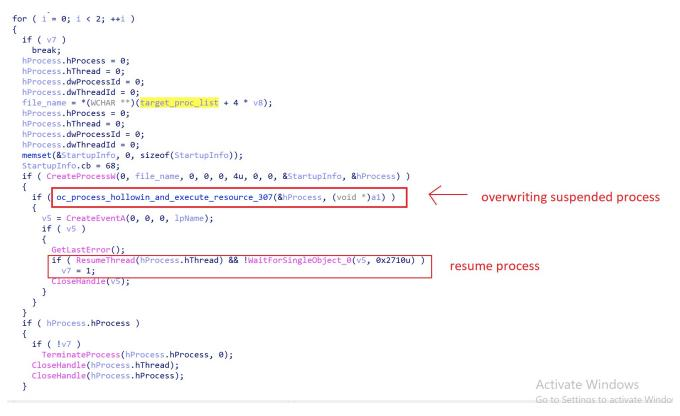


Figure 12. QakBot process hollowing routine

Additionally, QakBot abuses the Service Control Manager (SCM) to create a child process, which is then detached from the parent when the SCM terminates the <u>parent process</u>. QakBot C2 communications begin in this stage to make it more difficult to monitor. Figure 13 below shows the SCM spawned process abuse technique.

SEG014:0040109A		
SEG014:0040109A	loc_4010	39A:
SEG014:0040109A	mov	<pre>eax, child_proc_exit_status</pre>
SEG014:0040109F	lea	eax, ds:41064Ch[eax*8]
SEG014:004010A6		eax ; lpServiceStartTable
SEG014:004010A7	call	<pre>StartServiceCtrlDispatcherA ; StartServiceCtrlDispatcherA:</pre>
SEG014:004010A7		; StartServiceCtrlDispatcherA:
SEG014:004010AD	0	eax
SEG014:004010AF		eax, eax
SEG014:004010B1		eax
SEG014:004010B3		eax
SEG014:004010B4		
	oc_start	t_service_control_dispatcher endp
SEG014:004010B4		

Figure 13. QakBot abusing SCM to spawn a detached process

Figure 14 below shows the QakBot C2 ping during the SCM interaction.

```
BOOL __stdcall oc_call_register_service_ctrl_send_c2_ping_overwirte_sample_with_calc(int a1, int a2)
{
    hServiceStatus = RegisterServiceCtrlHandlerA(0, HandlerProc);
    if ( hServiceStatus && oc_set_service_status(4u, 0, 0) )
    {
        memset(&dword_4125E0, 0, 0x54u);
        dword_4125E4 = 3;
        dword_4125E8 = 37;
        oc_send_c2_ping_overwrite_sample_with_calc((int)&dword_4125E0);
    }
    service_current_status = 1;
    return oc_set_service_status(1u, 1u, 0x1388u);
}
```

Figure 14. QakBot sending C2 ping

Finally, if the QakBot loader has verified its execution environment has passed its tests, then QakBot will proceed to decrypt and execute the main QakBot payload, which is hidden as resource "307". The decryption and import table resolution of its main payload is shown in Figure 15 below.

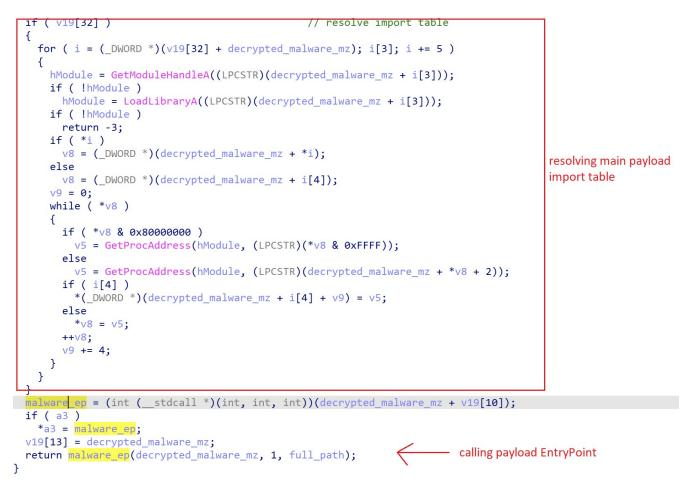


Figure 15. QakBot decryption and import table resolution of main payload

The combined anti-analysis and evasion techniques across the infection chain significantly impair antivirus, EDR, and other security defenses from detecting and preventing the initial infection. Despite the limitations and challenges presented by QakBot DLLs there is ample opportunity to detect QakBot loaders signed by revoked and blacklisted malicious certificates. Alien Labs has identified 42 unique <u>signers</u> and signature serial numbers, which are included in Detection Methods section to aid in detection and hunting with <u>YARA</u> and Osquery. Additionally, there are a number of behavioral patterns, Indicators of Behavior (IOB), which provide opportunities for detection.

# **Recommended actions**

- 1. Search for a renamed version of "wmic.exe" such as "xml.com", which spawns "regsvr32.exe" and executes files with JPG or GIF <u>file extensions</u>.
- 2. Regularly perform process auditing and accounting looking for process oddities such as
  - 1. parent to child relationships "excel.exe" spawning "rundll32.exe".
  - 2. Instances of "WerFault.exe" executing without a command line.
  - 3. "esentutl.exe" executing with a command line containing the term "WebCache".
- 3. Check for unrecognized exclusions, files or folders, in Windows Defender settings.

# Conclusion

Alien Labs has observed QakBot over the past three months being used in a role similar to TrickBot, which includes malspam delivery, stealthy maldocs dropping signed loaders, establishing a foothold, and finally post exploitation activities such as lateral movement, access operations, and ransomware delivery. Alien Labs

actively tracks the QakBot C2 infrastructure for customers, which is available via OTX here.

#### **Detection methods**

The following associated detection methods are in use by Alien Labs. They can be used by defenders to tune or deploy detections in their own environments or for aiding additional research.

#### AGENT SIGNATURES

SELECT process.pid as source process id, process.name as source process, process.path as file path, authenticode.result, authenticode.serial number as certificate serial number, authenticode.issuer name as certificate\_issuer\_name, authenticode.subject\_name as certificate\_subject name, parent processes.path as source process parent, parent processes.cmdline as source process parent commandline, parent processes.uid as parent uid, hashes.sha256 AS file hash sha256 FROM processes as process LEFT JOIN authenticode ON process.path = authenticode.path LEFT OUTER JOIN processes parent processes ON process.parent = parent processes.pid LEFT JOIN hash AS hashes ON hashes.path = process.path WHERE authenticode.serial number IN ('00ac307e5257bb814b818d3633b630326f'. '186d49fac34ce99775b8e7ffbf50679d', '02b6656292310b84022db5541bc48faf', '17d99cc2f5b29522d422332e681f3e18', '142aac4217e22b525c8587589773ba9b', '00ca646b4275406df639cf603756f63d77', '0cf2d0b5bfdd68cf777a0c12f806a569', '7ab21306b11ff280a93fc445876988ab', '00f097e59809ae2e771b7b9ae5fc3408d7' '00d3356318924c8c42959bf1d1574e6482', '00e38259cf24cc702ce441b683ad578911', '00b61b8e71514059adc604da05c283e514', '51cd5393514f7ace2b407c3dbfb09d8d', '00b2e730b0526f36faf7d093d48d6d9997', '3cee26c125b8c188f316c3fa78d9c2f1', '7156ec47ef01ab8359ef4304e5af1a05', '5c7e78f53c31d6aa5b45de14b47eb5c4', '00dadf44e4046372313ee97b8e394c4079', '00f8c2e08438bb0e9adc955e4b493e5821', '70e1ebd170db8102d8c28e58392e5632', '00c167f04b338b1e8747b92c2197403c43', '00e04a344b397f752a45b128a594a3d6b5', '00a7989f8be0c82d35a19e7b3dd4be30e5', '08622b9dd9d78e67678ecc21e026522e', '3696883055975d571199c6b5d48f3cd5', '5b440a47e8ce3dd202271e5c7a666c78', '690910dc89d7857c3500fb74bed2b08d', '00d59a05955a4a421500f9561ce983aac4', '00c2fc83d458e653837fcfc132c9b03062', '016836311fc39fbb8e6f308bb03cc2b3', '4743e140c05b33f0449023946bd05acb', 'aa28c9bd16d9d304f18af223b27bfa1e', '00d627f1000d12485995514bfbdefc55d9', '6e0ccbdfb4777e10ea6221b90dc350c2', '1249aa2ada4967969b71ce63bf187c38', '00e5ad42c509a7c24605530d35832c091e', '38989ec61ecdb7391ff5647f7d58ad18', '1a311630876f694fe1b75d972a953bca', '4a7f07c5d4ad2e23f9e8e03f0e229dd4', '00d4ef1ab6ab5d3cb35e4efb7984def7a2', '37f3384b16d4eef0a9b3344b50f1d8a3', '4e7545c9fc5938f5198ab9f1749ca31c');

### Associated indicators (IOCs)

The following technical indicators are associated with the reported intelligence. A list of indicators is also available in the <u>OTX Pulse</u>. Please note, the pulse may include other activities related but out of the scope of the report.

TYPE	INDICATOR	DESCRIPTION
HOSTNAME	1[.]nvprivateoffice[.]info	QakBot C2
SHA256	17cd3c11fba639c1fe987a79a1b998afe741636ac607254cc134eea02c63f658	QakBot Maldoc Lure
SHA256	3be905066595dc785c9b6b98bfb2d9e0478f32df31337a8aeec96d7ccd52769e	QakBot Loader

SHA256	6850bd6206735cc62b932900fceddfd7218e30a9f4b82c84cb15a0060726b436	QakBot DLL Final Payload
SHA256	bf9efaf79a6990bbd9b378d05a609e0ad9d3a501a56a85e04479682435c22b0a	Signed QakBot Loader, Signer "SHOECORP LIMITED"
SHA256	03412f800b9b512258e462aed00ee5725fcb970979e828d43069877e06a38f28	Signed QakBot Loader, Signer "DILA d.o.o."
SHA256	43d20a15d5e9cd51454a35946d762687cc2921a4581844ae32acd86427aadaab	Signed QakBot Loader, Signer "PKV Trading ApS"
SHA256	0f597a709ad87855695a88a71c46b690d1049d01da1d30c47927d8acba5fcc23	Signed QakBot Loader, Signer "A.B. gostinstvo trgovina posredništvo in druge storitve, d.o.o."

# Mapped to MITRE ATT&CK

The findings of this report are mapped to the following <u>MITRE ATT&CK Matrix</u> techniques:

- Initial Access
  - T1566: Phishing
    - T1566.001: Spearphishing Attachment
    - T1566.002: Spearphishing Link
    - T1566.003: Spearphishing via Service
- Execution
  - T1204: User Execution
    - T1204.001: Malicious Link
    - T1204.002: Malicious File
  - T1059: Command and Scripting Interpreter
    - T1059.005: Visual Basic
  - T1053: Scheduled Task/Job
    - T1053.005: Scheduled Task
  - T1129: Shared Modules
  - T1106: Native API
  - T1047: Windows Management Instrumentation

- Defense Evasion
  - T1027: Obfuscated Files or Information
    - T1027.002: Software Packing
  - T1553: Subvert Trust Controls
    - T1553.002: Code Signing
  - T1218: Signed Binary Proxy Execution
    - T1218.010: Regsvr32
  - T1497: Virtualization/Sandbox Evasion
    - T1497.001: System Checks
    - T1497.002: User Activity Based Checks
    - T1497.003: Time Based Evasion
  - T1112: Modify Registry
  - T1070: Indicator Removal on Host
    - T1070.004: File Deletion
  - T1140: De-obfuscate/Decode Files or Information
- Command and Control
  - T1090: Proxy
    - T1090.003: Multi-hop Proxy
  - T1105: Ingress Tool Transfer
- Privilege Escalation
  - T1055: Process Injection
    - T1055.012: Process Hollowing
- Discovery
  - T1082: System Information Discovery
  - T1049: System Network Connections Discovery
  - T1016: System Network Configuration Discovery
  - T1057: Process Discovery
  - T1033: System Owner/User Discovery
  - T1518: Software Discovery
    - T1518.001: Security Software Discovery
- Persistence
  - T1546: Event Triggered Execution
  - T1547: Boot or Logon Autostart Execution
    - T1547.001: Registry Run Keys / Startup Folder

### Share this with others

Tags: malware research, alien labs, otx pulse, qbot, banking trojan, qakbot, windows malware