Finding and Decoding Multi-Step Obfuscated Malware

b trendmicro.com/en_us/research/21/b/finding-multi-step-obfuscated-malware.html

February 2, 2021



Recently, in the process of a threat investigation, we found an interesting event:

processFilePath: C:\Windows\SysW0W64\nslookup.exe | rating: Dangerous | request: http://dowhhay09.top/download.php?file=lv.exe Figure 1. Interesting event that

started the investigation

Here, we have a process (*nslookup.exe*) that tried to connect to a malicious URL that was already blocked by our solutions. We could have stopped at this point, but searching for the root cause is part of <u>managed detection and response</u> (MDR) — we needed to learn why this event happened in the first place and prevent it from happening in the future.

The process in question is *nslookup.exe*, a network administration command-line tool used for querying the DNS. Therefore, this process performing a URL request is not unusual — at first glance. Neither is this action, by itself, malicious. However, why would anyone (aside from security researchers) query a malicious URL via *nslookup* in the first place?

We were able to trace where the execution came from, and we saw that the events coincided with execution of certutil:

parentCmd	processCmd	objectCmd
cmd /c <mark>certutil</mark> -decode Roccia.xltm Fu.mp4 & cmd < Fu.mp4	cmd	ping 127.0.0.1 -n 30
cmd /c <mark>certutil</mark> -decode Rocciaxltm Fu.mp4 & cmd < Fu.mp4	cmd	rundll32.com q
cmd /c <mark>certutil</mark> -decode Roccia.xltm Fu.mp4 & cmd < Fu.mp4	cmd	certutil -decode Custodiva.ppt q
cmd /c <mark>certutil</mark> -decode Roccia.xltm Fu.mp4 & cmd < Fu.mp4	cmd	findstr /V /R "^bmlZmUAJSYnwwAaLPNfd\$" Angolo.mid
cmd /c <mark>certutil</mark> -decode Roccia.xltm Fu.mp4 & cmd < Fu.mp4	cmd	-
cmd /c <mark>certutil</mark> -decode Roccia.xltm Fu.mp4 & cmd < Fu.mp4	cmd	ping -n 1 CEExpWn.CEExpWn
cmd /c <mark>certutil</mark> -decode Roccia.xltm Fu.mp4 & cmd < Fu.mp4	certutil -decode Roccia.xltm Fu.mp4	-
cmd /c <mark>certutil</mark> -decode Roccia.xltm Fu.mp4 & cmd < Fu.mp4	certutil -decode Roccia.xltm Fu.mp4	-
cmd /c <mark>certutil</mark> -decode Roccia.xltm Fu.mp4 & cmd < Fu.mp4	certutil -decode Roccia.xltm Fu.mp4	-
cmd /c <mark>certutil</mark> -decode Roccia.xltm Fu.mp4 & cmd < Fu.mp4	\??\C:\WINDOWS\system32\conhost.exe 0xffffffff -ForceV1	-
cmd /c <mark>certutil</mark> -decode Roccia.xltm Fu.mp4 & cmd < Fu.mp4	cmd	ping 127.0.0.1 -n 30
cmd /c <mark>certutil</mark> -decode Roccia.xltm Fu.mp4 & cmd < Fu.mp4	cmd	rundll32.com q
cmd /c <mark>certutil</mark> -decode Roccia.xltm Fu.mp4 & cmd < Fu.mp4	cmd	certutil -decode Custodiva.ppt q
cmd /c <mark>certutil</mark> -decode Roccia.xltm Fu.mp4 & cmd < Fu.mp4	cmd	findstr /V /R "^bmlZmUAJSYnwwAaLPNfd\$" Angolo.mid
cmd /c <mark>certutil</mark> -decode Rocciaxltm Fu.mp4 & cmd < Fu.mp4	cmd	-
Figure 2. Certutil events as seen in logs		

Certutil is a command-line tool used for certificate management. The command *certutil* -*decode* can be abused to decode files hidden inside a certificate file (<u>T1140</u>), and that was done here. The file *Roccia.xltm* is decoded to *Fu.mp4*, and then the contents of *Fu.mp4* was piped to *cmd.exe* for execution. Upon digging further, we found that the starting point was <u>user</u> <u>execution</u> of a <u>disguised file</u> named *setup_x86_x64_install.exe* that was supposedly signed (with an invalid certificate) by AO Kaspersky Lab (Trend Micro detects this as Trojan.Win32.ALIEN.A).

General	Compatibility		Archive	
Digital Signatures	Details	Previou	s Versions	
Signature list				
Name of signer:	E-mail address:	Timestamp		
AO Kaspersky Lab	Not available	Tuesday, Janu	ary 05,	
al Signature Details			8 ×	
neral Advanced				
Advanced				
🖃 🚽 Digital Sign	ature Informatio	n		
	ature Informatio gnature is not valid.	n		Figure 3. A signed malicious
		'n		Figure 3. A signed malicious
		'n		Figure 3. A signed malicious
Signer information	gnature is not valid.	'n		Figure 3. A signed malicious
Signer information		n		Figure 3. A signed malicious
Signer information	gnature is not valid.	n 		Figure 3. A signed malicious
Signer information Name: E-mail:	nature is not valid. AO Kaspersky Lab Not available		2-35 DM	Figure 3. A signed malicious
Signer information	jnature is not valid. AO Kaspersky Lab		3:35 PM	Figure 3. A signed malicious
Signer information Name: E-mail:	nature is not valid. AO Kaspersky Lab Not available	y 05, 20216:2	3:35 PM	Figure 3. A signed malicious
Signer information Name: E-mail:	nature is not valid. AO Kaspersky Lab Not available	y 05, 20216:2		Figure 3. A signed malicious
Signer information Name: E-mail:	nature is not valid. AO Kaspersky Lab Not available	y 05, 20216:2		Figure 3. A signed malicious
This digital signer information Name: E-mail: Signing time:	nature is not valid. AO Kaspersky Lab Not available	y 05, 20216:2	ertificate	Figure 3. A signed malicious

This file is actually an SFX CAB archive that contains the following files:

🗃 Angolo.mid

Attesa.docm

Custodiva.ppt

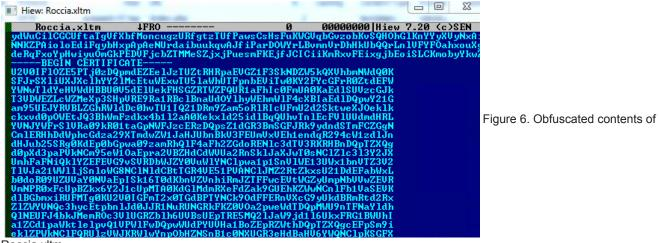
Roccia.xltm

Figure 4. Actual contents of the malicious file

The SFX file then executes the following command:

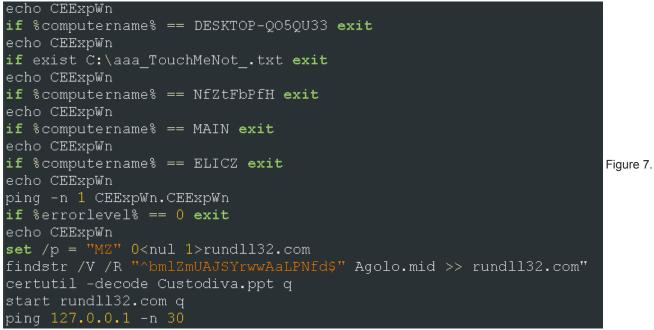
POSTRUNPROGRAM	Figure 5. The evented command			
<pre>cmd /c certutil -decode Roccia.xltm Fu.mp4 & cmd < Fu.mp4</pre>	Figure 5. The executed command			
This will decode the content of <i>Roccia vitm</i> to <i>Fu mpi</i> and execute the latter file				

This will decode the content of *Roccia.xltm* to *Fu.mp4* and execute the latter file.



Roccia.xltm

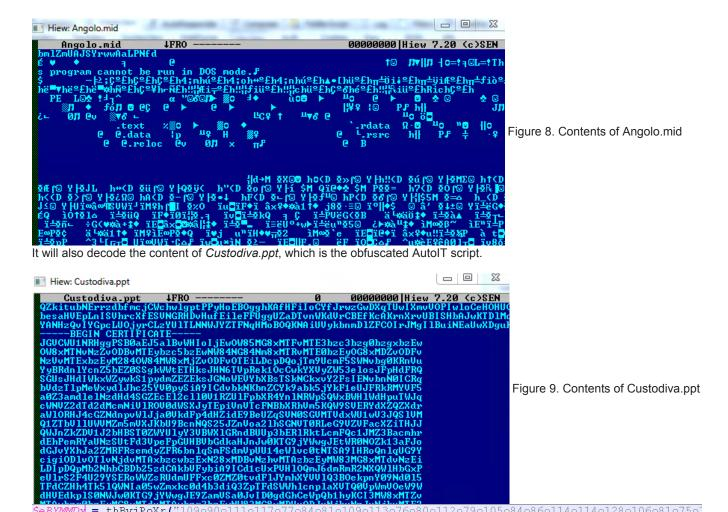
The contents of Fu.mp4 are obfuscated, and when the contents are deobfuscated, they will look like this:



The deobfuscated contents of Fu.mp4

The code checks for multiple computer names and the C:\aaa_TouchMeNot_.txt file that usually indicates the presence of Windows Defender Antivirus Emulator. If any of these files are present, it will immediately exit.

It will then create the file rundll32.com from the contents of Agolo.mid, but without the prepended string and with an added MZ header. This file is the Autolt compiler.



1 marshi and a set and a #NoTrayIcon

Func QvyXrvylFtI(\$YkDLy,\$szMZQzMNp,\$aurenwzZ,\$ZGtTPHe,\$wHZLVg,\$KZrvfDdI,\$chXEXmplM) Local Const \$jmWsNZLylrvRasnXWJrJ =

'onCJnvBbOZnNcbAuyBEFDLaQykFwjgezSstwxHfDpIvrYtWTYRQimtxbyMEjRAlAXyVtznMbjqcUggSwgLrcbVTNWGVIrrLJbVu jIStHeLMWqYMpWrPJULCVSmYeQeLfnfUrJmOArsPKnIfuhkiaHcUODKxoUeQZqvbLrIAbqfFCWRvlpROFVaIrcuAYyFFwAQJwlD€ Local \$KVGCNfMwhRhtboaxIkfLDTlzgrdTznyjJaRveiQMxyiosKMM = thByjPoXr("890990670101070011701000780103c Local Const \$mQrn = 'uqLOTyNBbzvdfGcWAiGllOyIkKaxSoXHDhYflEGfPQqsFLgKotYIbhWaUeCpNzJgcOMwIyLWBdxxNN(Local \$0YjeRkBo = thByjPoXr("7101160100084012001170100087010507001050820680720680116069090092",3), : "126o106o126o95o97o76o76o76o87o75o126o121o83o76o72o117o96",7), *\$nyVhJJR* = thByjPoXr("71o76o92o88o120o11 Local Const \$BqWlYVU0zxBnZnhcbsLppxUEUuRzKvkaJDXyZeLOWZlfbbbLb =

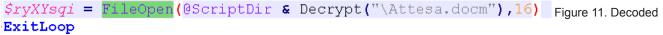
'KXcyHuysdRrBrXopOcBicxFXjplFuvJuWtLqWEWQqIMTLcVjiqIwlflfsnSbWAlToXFZkTjpnKiNILkQhXbSOIWHUvWnMmUAbTI btNkNSRkdheCJBySFOwSeSBQzEmHqGBMJUpkwOKoAKTDjDMYaXLnJbTFDWRozpkKMfTPsUQQ

Local \$SasYXEQ = thByjPoXr("94077010401230910105087",6), \$CGFa = thByjPoXr("1100910930119088082",8), "7401230128091088012608101260950940910960122081011501260119096",9), *\$LVh* = thByjPoXr("99011501200105

Figure 10. Deobfuscated AutoIT script

The deobfuscated script contains junk code and a simple string decryption routine. Upon decoding the strings, this Autolt script will be used to execute the content of Attesa.docm via process hollowing of a spawned nslookup.exe.

This is accomplished by first reading the content of Attesa.docm.



Autolt command to read Attesa.docm

🗈 Hiew: Attesa.docm
Attesa.docm 4FR0 00000000 Hiew 7.20 (c)SE
1º ·~`)♦¢ק=T>E®D^≤9∭en HWP+{ë=èz+N↓UÄδ5JäügFü?^ðUdqæv¶É≈₄∖¶Jקì∔^*б∥yJ (אק. ì«z0Xú
▶2g½§)╤Ĵø←r⊧n;i€oå y₶r÷J~¦Z╗∩e¼┬τ=┌┑ö╓2╨TΣ′©!wà′Acé■8y0åØ໊╓#çJ÷×∞âЙ.² ¥₶╓â;
»ϤϨͺϦϷϤϨ϶σϭϨϳ϶Ͼ;ͰϾ≔ϫϾϔϔͺͺϟ╱ϫϾ _ͳ ϴϳʹϤ ^ͷ ;⋕ͻͳϴ;ϫϷϤͽͺϳΩʹίϘ;;ͺϗ;ͿͷͺͿϛϘͺͿϲͺͶϔͶϨϽϏϨͺϤϨϨϘϧϯͺͰ;ϥ··ϯͰϾ϶ϥϔͺϟϚ;
uQ§íî(ô< ԿUâ»fí»μ; †ησίο 3 ŽæQorX ^U I4, N2Wmr, [©] Ξ½Γ ϝ[Σ(=ψqQbyxy=3_xc =c l8ZK]10»±c
sidZ9¦¦o =û∞ ♀√+9eāøT]''Y /%/ ?2o☆∭!!i+_ _E∭ lc b2Nn8o≤#4>xH €ûéÃ∭In↑c≻¦,b][üα^ââna]x==
Ŋŧð 2Ľúş¥ζ <mark>∎≒πα\$Σ≵∽‰®</mark> u\$æ‡ŰarZ≥Ľ⋬ЩЯ⋵ҧĴ┲∵╥ŵÿĹA²n²xĕ@¶⋉ċζŇ╢╣Ĩ᠉║┌¦'nŸ┘╢ijĴ+≗╡╢Ѿ^Ҡ∙<÷
▓▓Ŏŧ:╡く→≈╜∃¥╒╎♂?१╺┟Т║Ŏàð─╨╢Ѥ╜╬┰ӕ╨_┡ѽ╺┠ ╨╩ Ҩ҄┻┉_╁¥╞≤፩絡╱Ӓҫ╖╢╫?⋵╢Хѧ҅҃҂ѲѤӳѽ╨╧╪╶ѽ║;≈?╖╋
\mathbf{x} is the property of the second
ezβRETR9M rÿ+ ≧²≤≘0?Lwzbl#zzeqq2€%RMn0%462;%Dmm66Eièg +v≏n1≠TRαr=!!!⇒≯n;¥zck≏Lsck=Lsckvi p5 âl l1ù +Z2≥1±1×nA^2EVNnΨT %ds;π0×6r=jn;2@\$TR4;=m6:%az=(++{3ra_})v;di=cf;>+=a;
p5 â1 11ù ±+Zë2±]±⊥\mA^êYNn¥Ĩ 48ús=0×έr=πc>@ŸĨK→πωG:%âZ=<++13 ro=>Ü>σÜa-C+>+= δ Figure 12. Contents of Attesa.docr
▶ù₿╡╎¥┴‹‹Uä▼5≫ûEüOnöHH[ì〉4〉¶ =∞╞;;6≤@┴╯☆?F[vゑHpR%-≫ës ←┫─Dû┤[ûz‡;!!!┘╗P▲_♬✦Wò测T
♦┘ù泫Z≠_ñRòΘvo≫±┘▀βǚΣ[[é]F; ♦▀JĖQoë᠇σŌ≾a0∎∽α¤][LĈĒۦ;─Ĥeú‰J°T′│ŸĖ<σ; 'n v≈n∎aft##Ō`¢]
aBb→aîîb≠4s [4£W*•00 u‼≏‼`úP© β∥Ėτ•8;YZL='8; zzŇ.ø##4o;U€`0°·Σ∭2¦æöπŇE∞8€■··
Üuri, ân§:¦ii/S€ii9x0&=x d4íç4₽√=öέαά°]?q]≥]Bk<√-i÷Ψγ⊡γSR[=^σZγ+ïü2β66ô,π`óáìNôi
3eM)ó9ê┘ở━>ñx¤┤mΩ↓œ└u↑∭、´œ≫Ø→Rü<¢İÖ¶tKåirc♯ àrt⊨ ⊧╨ü♀Ì᠉[→_Ce^┘⊣╗ĥö«┫c┼PÉ-f┤ %&ô
ϐ᠉ℝ&ᢠ᠀?≈ὲΜ≗╘à╨╪ӏβᢃᢣ╺╗ċ╜÷┍౽╩Ӵ81₿┌─┎∕⋬ї₿╱┼ΖЁͶ⋵ΰ┇ċҫ╟ᡚͼ╪┚Ⴓ╢øèゑⅅ ú╝⋶ℝϐ╗Ѷѽӯ┲€╫ĴΫΪ→ŵ
<u>_ iûñ∕wgñò=;vn,èⁿχ£j=!pŇ♦8\$C nñ rŽB∭B=+{ökЩtu=êčαø {ČG +‡1p? ↑bröïê½cm+_+C-</u>
╧╩ΣͺϺ╱϶϶ͷϤϫͳϽ϶ϤϲͷϿϬͻϬϤϿ͵͵;;;ϟϟϡϝ╧ϫ [∞] Σ■Ϛℎͺ ϶϶ ϩϳϼϭʹϳϭͷϫͷͻϥ⋕ϩϹΫϤϮʹϡϹϳϨϤͻ≈ͷͰ ϻ ͼϫϏϘΫͶϐͽ
ŊġĦĊĹĬŀŎġĬĠd● ≒p∎æ≤,ZŗŀŔzúŋ÷nŔ,‼M≣,x₽\$₩⊧≢₽€źŋ;⊉,Źèċĕ⋳÷!¾↔₽●√≤±Ġh²êŀŹŋ₹ĊöſĴêôćŷ
n±ŵ' ï¬8ém:ì‡↓.√ì.Z@+u0\?mc3 ♥₽ó‼╘*;;;:•♀;?↓1 'ädő¥÷rtfth8±_Nr<1j≻gf0é8òn0″¶l?gxσ£c1
ĴŇ₿╥⋫∮`●JË₽▲₽₌⊄‡┼⋈, ┿╵⋈`àanJü°╨У?⋳U5╎┘δℿ╨⊨₩gà. Jà☆Ó⊨⊂ <o5●▲¥°¶bùi↓ooj≘≤ä_ò:◀♦\$4d%≟•< td=""></o5●▲¥°¶bùi↓ooj≘≤ä_ò:◀♦\$4d%≟•<>

The AutoIT script will then spawn a *nslookup.exe* process, which is then hollowed. The contents are replaced with those of *Atessa.docm*:

```
If Not ($EDANNLAx > 736829-736825.859) Then Exit
$zKqLQ = @SystemDir & Decrypt("\nslookup.exe")
```

Figure 13. Decoded Autolt command

```
Case 149
```

\$hwUx1xPaT = DllCall(Decrypt("kernel32.dll"), Decrypt("bool"), Decrypt("SetThreadContext"),Decrypt("ha
DllStructGetPtr(\$nWbUT))

Figure 14. Use of SetThreadContext in Autolt script for process hollowing

Upon injection, *nslookup.exe* will then perform the malicious routine. The payload consists of an information stealer that tries to acquire information (such as cookies or credentials) from browsers and cryptocurrency wallets, as well as system information and desktop screenshots. Both this injected *nslookup.exe* and an executable that uses the same command-and-control (C&C) servers (and that has a similar behavior) are detected as TrojanSpy.Win32.PRETSTEAL.A.

The stolen information is saved, compressed into a ZIP file, and sent to the following C&C servers:

- eressedu03[.]top/index.php
- eressedv32[.]top/index.php

It also attempts to download and execute a file from the following URL. However, this URL is already inaccessible.

downhhay09[.]top/download.php?file=lv.exe

```
chrome_opera_636B0(U76);
firefox_66725(U76, ExpandEnvironmentStringsW);
crypto_6CBF1(U76);
sub_6C45D(a2, a3, a1);
systeminfo_6EDD6(U76, ExpandEnvironmentStringsW);
Send_to_CnC_6BF67(U76, Sleep);
Send_to_CnC_6C110(U76);
ExpandEnvironmentStringsW(L"%Temp%\\File31.exe", &FileName, 0x208u);
DeleteFileW(&FileName);
URLDownloadToFileW(0, L"http://dowhhay09.top/download.php?file=lv.exe", &FileName, 0, 0);
Sleep(0x3E8u);
ShellExecuteW(0, L"open", &FileName, 0, 0, 1);
self_destruct_6C2B9(U76);
Figure 15. Information stealer code
```

```
Takeaways for Researchers/Analysts
```

What can other researchers or security analysts learn from an incident like this?

1. A single detected event should not be the conclusion. Find out the underlying root cause of the issue. In this case, it was a user who ran a malicious file and needed to be educated about it.

2. If a legitimate process (nslookup, in this case) behaves in a way that is suspicious, follow your instincts and dig deeper.

3. Good sensors are necessary to carry out a proper threat investigation. These sensors allowed us not only to gather sufficient information about this incident, but also to find the root cause.

Trend Micro Solutions

Trend Micro's comprehensive <u>XDR</u> solution applies the most effective expert analytics to the deep data sets collected from Trend Micro solutions across the enterprise — including email, endpoints, servers, cloud workloads, and networks — making faster connections to identify and stop attacks. Powerful artificial intelligence (AI) and expert security analytics correlate data from customer environments and Trend Micro's global threat intelligence to deliver fewer, higher-fidelity alerts, leading to better, early detection. One console with one source of prioritized, optimized alerts supported with guided investigation simplifies the steps needed to fully understand the attack path and impact on the organization.

Indicator of Compromise (IOC)

Hash (SHA-256)	Description	Detection Name
d7fdbdc5b650cb21e898fe45be1aaba320b0d47b5283e45822ecc1270b420279	Payload	TrojanSpy.Win32.PRETSTEAL.A