Fake COVID-19 survey hides ransomware in Canadian university attack

blog.malwarebytes.com/cybercrime/2020/10/fake-covid-19-survey-hides-ransomware-in-canadian-university-attack/

Threat Intelligence Team October 28, 2020



This post was authored by Jérôme Segura with contributions from Hossein Jazi, Hasherezade and Marcelo Rivero.

In recent weeks, we've observed a number of <u>phishing attacks against universities</u> worldwide which we attributed to the Silent Librarian APT group. On October 19, we identified a new phishing document targeting staff at the University of British Columbia (UBC) with a fake COVID-19 survey.

However, this attack and motives are different than the ones previously documented. The survey is a malicious Word document whose purpose is to download ransomware and extort victims to recover their encrypted files.

On discovery, we got in touch with UBC to report our findings. They were already aware of this phishing campaign and were kind enough to share more information with us about the incident. Ultimately, this attack was not successful due to the rapid response of the UBC cybersecurity team.

Mandatory COVID-19 survey distributed to targeted recipients

The attacker created an email address with the mailpoof.com service in order to register accounts with Box.net and DropBox. Rather than directly sending the fake survey via email, the attacker uploaded the document onto Box and DropBox and used the share functionality from these platforms to distribute it.

This was probably done to evade spam and phishing filters that would have blocked messages coming from a newly registered email address with a low reputation. In comparison, it is much more difficult to detect spam from file sharing services without creating a number of false positives.

The attacker claimed to be a manager and added the following comment in the file sharing invitation (shared with us by UBC):

Good evening gals and guys! [redacted] here, [redacted] manager for [redacted]. I am sharing a mandatory survey with you that must be completed by Monday. It asks a few questions about how you believe our company responded to the pandemic regarding remote working and much more. Please fill it out ASAP!

You will also find a form at the end that you can fill out if you need any necessities! Necessities include: gloves, hand sanitizer, masks, or disinfectant spray. We will be providing it to those employees who fill out the form for free! Simply sign your initials and put what you need as well as the quantity! In advance, we appreciate your feedback! Thanks all! Stay strong! I understand times like this can be difficult!

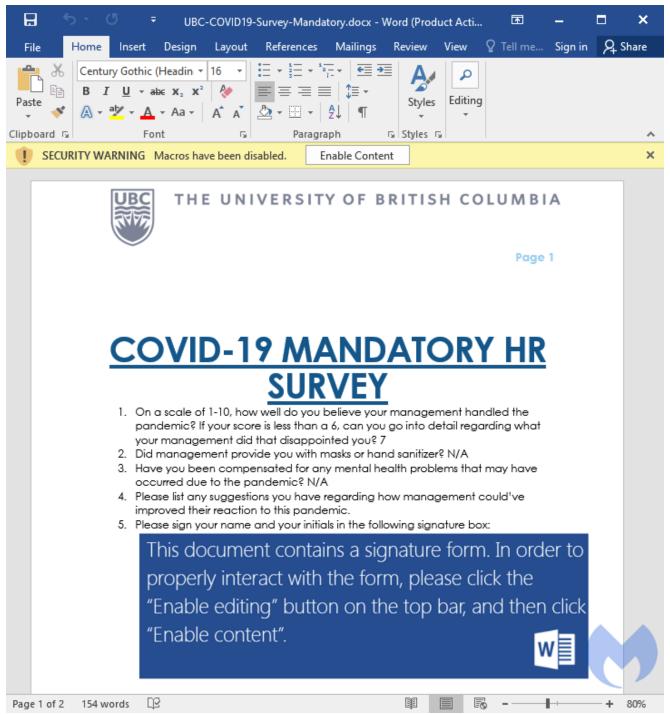
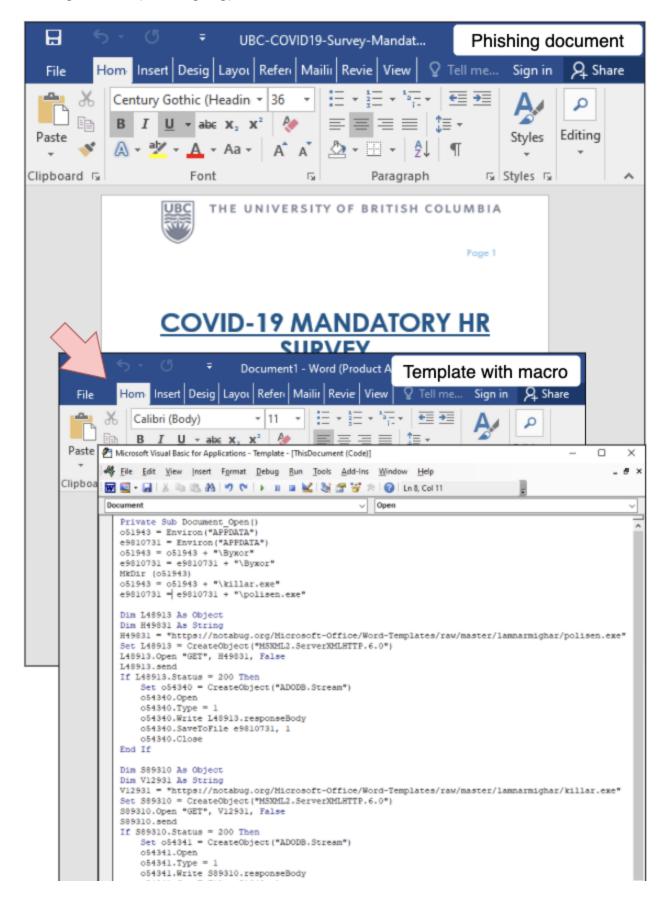


Figure 1: The phishing document targeting UBC staff

According to UBC, less than a hundred people within a specific department received the link to access the shared document. A Box or Dropbox account was required in order to download the file since it was shared privately, instead of publicly. This may have been an effort to evade detection or perhaps the attacker expected the target organization to already be using one of these two sharing services.

Phishing document analysis

The phishing document uses template injection to download and execute a remote template (template.dotm) weaponized with a malicious macro. That file was uploaded to a free code hosting website (notabug.org).



```
o54341.SaveToFile o51943, 1
o54341.Close
Dim Whitney
Whitney = Shell(o51943, 0)
If Whitney <> 0 Then
Dim B90210 As Object
Set B90210 = CreateObject(*MSXML2.ServerXMLHTTF.6.0*)
Dim B681 As String
B681 = *http://canarytokens.com/about/d4yeyvldfg6bn5y29by4e9fs3/post.jsp*
B90210.Open *GET*, B681, False
```

Figure 2: Template injection and a view of the macro When the macro is executed, it does the following:

- Gets the %APPDATA% directory
- Creates the *Byxor* directory in %APPDATA%
- Downloads a file from the following url and writes it as Polisen.exe
- notabug[.]org/Microsoft-Office/Word-Templates/raw/master/lamnarmighar/polisen.exe
- Downloads a file from the following url and writes it as Killar.exe
- notabug[.]org/Microsoft-Office/Word-Templates/raw/master/lamnarmighar/killar.exe
- Calls shell function to execute killar.exe
- Checks the output of shell function and whether it was successful (return value would be task Id of executed application)
 - If successful, it sends a GET http request to:
 canarytokens.com/about/d4yeyvldfg6bn5y29by4e9fs3/post.jsp
 - If it isn't successful, it sends a GET http request to: canarytokens.com/articles/6dbbnd503z06qitej1sdzzcvv/index.html

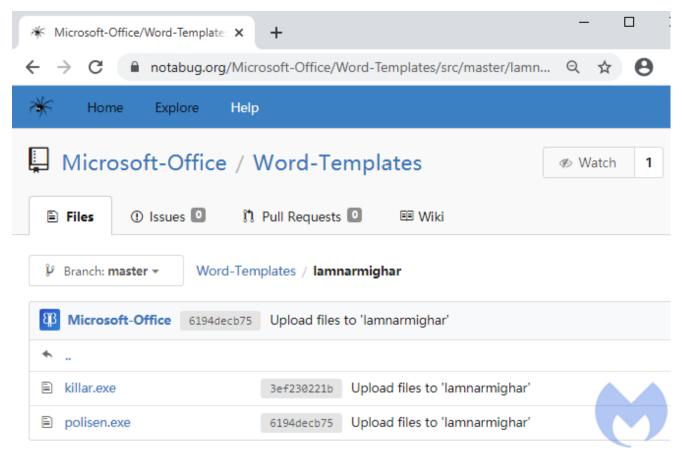


Figure 3: Code repository containing ransomware payloads

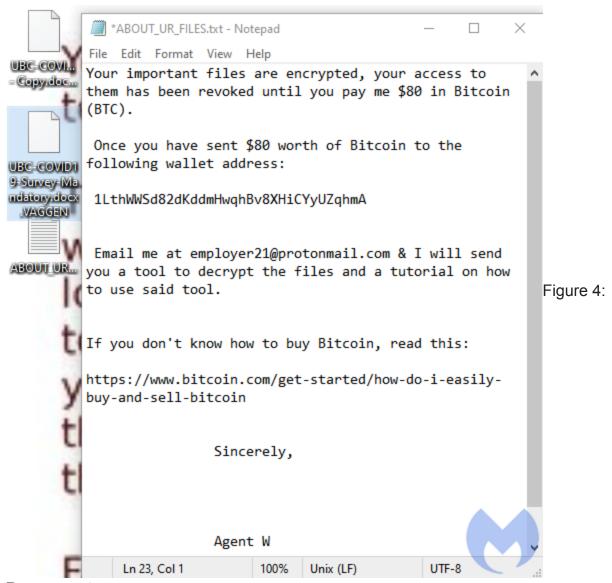
We were able to identify four other variants of the remote templates and payloads. In some of the folders, we found several artifacts using Swedish words, which could indicate that the threat actor is familiar with the language.

Opening the phishing document will trigger a notification via the canarytokens.com website. Typically, people use this type of service to get alerted for a particular event.

This can be very useful as an early warning notification system that an intruder has had access to a network. In this case, the attacker is probably interested in how many people opened the document and perhaps where they are from.

Vaggen ransomware

After being deployed, the ransomware starts encrypting the user's files and adding the .VAGGEN extension to them. When the encryption process is finished, it drops a ransom note on the Desktop, demanding a payment equivalent to 80 USD to be paid in Bitcoin.



Ransom note

The ransomware appears to be coded from scratch and is a relatively straightforward application written in Go which starts with the function denoted as 'main_main'.

Other functions belonging to the main application have obfuscated names, such as: main_FOLOJVAG, main_DUVETVAD, main_ELDBJORT, main_HIDDENBERRIES, main_LAMNARDETTA, main_SPRINGA.

```
main_LAMNARDETTA -> main_enumDir
main_ELDBJORT -> main_encryptFile
main_SPRINGA -> main_encryptAndRename
main_FOLOJVAG -> main_runCommands
main_DUVETVAD -> main_dropFile
main_HIDDENBERRIES -> main_xteaDecryptAndWriteToFile
```

A full list of the functions, along with their RVAs can be found here.

```
1 int main main()
 2 {
    int v0; // ST0C 4
 3
    int v1; // ST10_4
 5 int note path; // ST18 4
 6 int v3; // ST1C 4
 7 int v4; // ST0C 4
 8 int v5; // ST10 4
9 int v6; // ST08_4
10 char v7; // ST08 1
11
    int v8; // ST0C_4
12
    int v9; // ST14 4
    int v11; // [esp+Ch] [ebp-28h]
int v12; // [esp+10h] [ebp-24h]
15 int v13; // [esp+14h] [ebp-20h]
16 int v14; // [esp+18h] [ebp-1Ch]
17 int v15; // [esp+1Ch] [ebp-18h]
18 int v16; // [esp+29h] [ebp-Bh]
19 int v17; // [esp+30h] [ebp-4h]
20 void *retaddr; // [esp+34h] [ebp+0h]
21
22 if ( (unsigned int)&retaddr <= *(_DWORD *)(*(_DWORD *)__readfsdword(0x14u) + 8) )</pre>
23
     runtime morestack noctxt();
    encoding base64 ptr Encoding DecodeString(g someSeed, aEpeeahuqqp4qvs, 24);
24
25
    v16 = 'LATS';
    *(int *)((char *)&v16 + 3) = 'REKL';
    github_com_xxtea_xxtea_go_xxtea_Decrypt(v11, v12, v13, &v16, 7, 7, v14, v15);
27
28
    runtime_slicebytetostring(0, note_path, v3, v0, v1);
    main_enumAndEncyptDir(v4, v5);
    os Getenv(v17, v5, v6, v4);
32
    runtime_concatstring2(
                                                   // fetch: "\\Desktop\\ABOUT"
33
34
      ٧7,
35
      v8,
36
      "\Desktop\\ABOUT\n... omitting accept-charsetallocfreetraceannotation-xmlansi x3.4-1968appengine."
37
38
    runtime_concatstring2(0, v9, note_path, aUr, 3);
    runtime_concatstring2(0, v9, note_path, aFile, 5);
    runtime_concatstring2(0, v9, note_path, aSTxt, 5);
    main_xteaDecryptAndWriteToFile(v9, note_path);// write ransom note: "\Desktop\\ABOUT_UR_FILES.txt
42 return main runCommands();
43 }
```

Figure 5: File enumeration

Some of the strings used by the malware (i.e. the content of the ransom note) are encrypted with the help of XXTEA (using library: xxtea-go). Encrypted chunks are first decoded from Base64. The XXTEA key is hardcoded ("STALKER"). At the end of the execution, the ransom note is dropped on the Desktop.

Encrypting and renaming of the files is deployed as the callback of the standard Golang function: path.filepath.Walk.

```
1 int cdecl main encryptAndRename(int a1, int a2, int a3, int a4)
 2 {
 3 int result; // eax
 4 int v5; // [esp+Ch] [ebp-1Ch]
 5 int v6; // [esp+10h] [ebp-18h]
 6 int v7; // [esp+14h] [ebp-14h]
    int v8; // [esp+18h] [ebp-10h]
    int (__cdecl *callback)(int, int, int, int, int, int, int); // [esp+1Ch] [ebp-Ch]
    int v10; // [esp+20h] [ebp-8h] int v11; // [esp+24h] [ebp-4h]
    void *retaddr; // [esp+28h] [ebp+0h]
11
12
    if ( (unsigned int)&retaddr <= *(_DWORD *)(*(_DWORD *)__readfsdword(0x14u) + 8) )</pre>
13
14
      runtime_morestack_noctxt();
    callback = main_encryptAndRename_func1;
15
    v10 = a3;
16
    v11 = a4;
17
18
    path_filepath_Walk(a1, a2, &callback);
19
    result = v5;
20
    if ( v5 )
21
      v7 = 0:
22
23
      v8 = 0;
      if ( v5 )
24
       result = *( DWORD *)(v5 + 4);
25
26
      v7 = result;
27
      v8 = v6;
28
     result = log_Println(&v7, 1, 1);
30
   return result;
31 }
```

Figure 6: Callback function to encrypt and rename
Files are encrypted with AES-256 (32 byte long key) in GCM mode.

```
46 if ( (unsigned int)&v35 <= *( DWORD *)(*( DWORD *) readfsdword(0x14u) + 8) )
47
    runtime morestack noctxt();
48 runtime concatstring2(&v36, (unsigned int)&unk 8DF883, 10, (const char *)&unk 8D99EF);
49 ((void (*)(void))loc 45CDA0)();
50 io ioutil ReadFile(a1, a2, v2, v3, 3);
51 v38 = v4;
52
   v30 = v5;
53 v31 = v6;
54 runtime concatstring2(&v33, (unsigned int)&unk 8F39C7, 43, (const char *)&unk 8E3DF8);
55 crypto aes NewCipher(&v34, 32, 32, v7, 16);
56 crypto cipher newGCMWithNonceAndTagSize(v8, v9, 12, 16, v9, v20, v23);
57 v32 = v10;
58 v11 = *(void ( cdecl **)(int))(v10 + 16);
   v39 = v12;
59
60 v11(v12);
61 v29 = v13;
62 runtime makeslice(&uint8 autogen P60C80, v13, v13, v14);
64 io ReadAtLeast(dword CD6A10, dword CD6A14, v15, v29, v29, v29, v16, v26);
65 v17 = v27;
   if ( v27 )
66
67
68
      if ( v27 )
69
       v17 = *(_DWORD *)(v27 + 4);
70
      v43 = v17;
      v44 = v28;
71
72
      fmt_Fprintln(&off_971070, dword_CD65E4, &v43, 1, 1, v21, v24, v27);
73
```

Figure 7: AES-256 cipher

The encryption algorithm is similar to the one demonstrated <u>here</u>. Using a hardcoded key and 12 bytes long nonce, generated by CryptGenRandom. The file content is encrypted with the help of the gcm. Seal function.

```
008069AB loc_8069AB:
008069AB mov eax, [esp+0D0h+var_84]
008069AF mov
                   eax, [eax+1Ch]
008069B2 mov ecx, [esp+0D0h+crypto_context]
008069B9 mov [esp+0D0h+var_D0], ecx
008069BC mov ecx, [esp+0D0h+nonce]
008069C3 mov [esp+0D0h+var CC], ecx
008069C7 mov edx, [esp+0D0h+nonce_size]
008069CB mov [esp+0D0h+var_C8], edx
008069CF mov [esp+0D0h+var_C4], edx
008069D3 mov [esp+0D0h+var_C0], ecx
008069D7 mov [esp+0D0h+var_BC], edx
008069DB mov [esp+0D0h+var_B8], edx
008069DF mov ecx, [esp+0D0h+input_buffer]
008069E6 mov [esp+0D0h+var B4], ecx
008069EA mov ecx, [esp+0D0h+key_size]
008069EE mov
                  [esp+0D0h+var_B0], ecx
008069F2 mov ecx, [esp+0D0h+var_88]
008069F6 mov [esp+0D0h+var_AC], ecx
008069FA mov [esp+0D0h+var A8], 0
00806A02 mov [esp+0D0h+var A4], 0
00806A0A mov
                 [esp+0D0h+var A0], 0
00806A12 call eax
                                      ; 5192a0 -> crypto_cipher__ptr_gcm_Seal
00806A14 mov eax, [esp+0D0h+var_9C]
00806A18 mov ecx, [esp+0D0h+var_98]
00806A1C mov edx, [esp+0D0h+var_94]
00806A20 mov ebx, [esp+0D0h+var_20]
00806A27 mov [esp+0D0h+var_D0], ebx
00806A2A mov [esp+0D0h+var CC], eax
00806A2E mov [esp+0D0h+var_C8], ecx
00806A32 mov [esp+0D0h+var_C4], edx
00806A36 call os__ptr_File_Write ; os__ptr_File_Write
00806A3B mov
                  eax, [esp+0D0h+var_20]
00806A42 test
                   eax, eax
00806A44 jnz
                  short loc_806A67
```

Figure 8:

Encryption routine

The content of the output file (with .VAGGEN extension) contains:

- the 12 bytes long nonce
- the encrypted content
- the 16 byte long GCM Tag

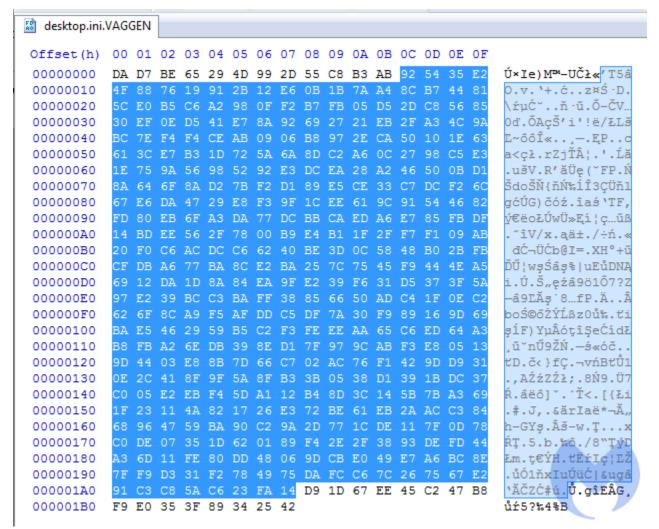


Figure 9: Highlighted part contains encrypted content

The hardcoded key "du_tar_mitt_hjart_mina_pengarna0" found inside the malware code is Swedish for "you take my heart my money". <u>Using this key</u>, we can easily decrypt the content.



Figure 10: Encryption key found inside the code

With all these elements, we can actually recover encrypted files without having to pay the ransom. It appears that the malware author has not received any payment so far at this Bitcoin address.

Address 1LthWWSd82dKddmHwqhBv8XHiCYyUZqhmA Format BASE58 (P2PKH) Transactions 0 Total Received 0.00000000 BTC Total Sent 0.00000000 BTC Final Balance 0.00000000 BTC

Figure 11: Bitcoin address showing no payment

Unusually low ransom amount

Address 0

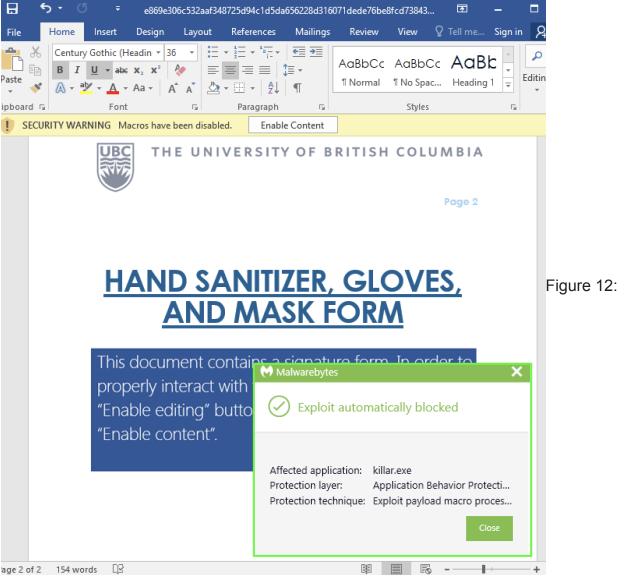
Based on our findings, we believe this is not a sophisticated threat actor, nor affiliated with any of the big ransomware gangs such as Ryuk. The ransom amount is unusually low, and unlike professional ransomware, this attack can be recovered from fairly easy.

However, the phishing attack was well conceived and the template looks well designed, with a nice touch of adding canary tokens. It's unclear at this point if the University of British Columbia was the sole target or not.

Crawling additional repositories created by the threat actor, we found <u>other Word template</u> <u>files</u> that have used a very similar macro to drop a coin miner. This casts more questions about the motivation behind this phishing attack.

We are grateful for the information shared with us by the University of British Columbia. This allowed us to paint a better picture of this attack and understand who the targets were.

Malwarebytes customers were already protected thanks to our signature-less Anti-Exploit layer.



Phishing document blocked by Malwarebytes Endpoint Protection

IOCs

Variant1:

summerofficetemplate.dotm

634264996c0d27b71a5b63fb87042e29660de7ae8f18fcc27b97ab86cb92b6d4

notabug[.]org/arstidar/VARLDVINNA/raw/master/irving.exe

notabug[.]org/arstidar/VARLDVINNA/raw/master/alderson.exe

canarytokens[.]com/traffic/jnk5rpagi54vztro6tau6g1v6/index.html

canarytokens[.]com/traffic/articles/tags/z8yobwprmmopmyfyw8sb1fb0a/index.html alderson.exe

00c60593dfdc9bbb8b345404586dcf7197c06c7a92dad72dde2808c8cc66c6fe

Variant2:

UBC-COVID19-Survey-Mandatory.docx e869e306c532aaf348725d94c1d5da656228d316071dede76be8fcd7384391c3 *template.dotm*

334531228a447e4dfd427b08db228c62369461bb2ccde9ab1315649efd0316b1 notabug[.]org/Microsoft-Office/Word-Templates/raw/master/lamnarmighar/polisen.exe notabug[.]org/Microsoft-Office/Word-Templates/raw/master/lamnarmighar/killar.exe canarytokens[.]com/about/d4yeyvldfg6bn5y29by4e9fs3/post.jsp canarytokens[.]com/articles/6dbbnd503z06qitej1sdzzcvv/index.html polisen.exe

03420a335457e352e614dd511f8b03a7a8af600ca67970549d4f27543a151bcf *killar.exe*

43c222eea7f1e367757e587b13bf17019f29bd61c07d20cbee14c4d66d43a71f

Variant3:

template1.dotm

225e19abba17f70df00562e89a5d4ad5e3818e40fd4241120a352aba344074f4 notabug[.]org/Microsoft-Templates/Template/raw/master/irving.exe notabug[.]org/Microsoft-Templates/Template/raw/master/alderson.exe canarytokens[.]com/images/tags/8pkmk2o11dmp1xjv5i9svji32/contact.php canarytokens[.]com/articles/traffic/5ayx8tydzeuzhmq6y5u2lxhpa/post.jsp

Variant4:

smoothtemplates.dotm

ada43ee41f70e327944121217473c536024cd9c90e25088a1a6c5cf895f59fe1 notabug[.]org/arstidar/VARLDVINNA/raw/master/irving.exe notabug[.]org/arstidar/VARLDVINNA/raw/master/alderson.exe canarytokens[.]com/traffic/jnk5rpagi54vztro6tau6g1v6/index.html canarytokens[.]com/traffic/articles/tags/z8yobwprmmopmyfyw8sb1fb0a/index.html alderson.exe

00c60593dfdc9bbb8b345404586dcf7197c06c7a92dad72dde2808c8cc66c6fe

Variant5:

template.dotm:

7ad8a3c438f36cdfc5928e9f3c7c052463b5987055f583ff716d0382d0eb23b4 notabug[.]org/Microsoft-Office/Office-Templates/raw/master/mrclean.exe notabug[.]org/Microsoft-Office/Office-Templates/raw/master/mrmonster.exe canarytokens[.]com/images/feedback/tags/0xu6dnwmpc1k1j2i3nec3fq2b/post.jsp canarytokens[.]com/traffic/about/images/ff6x6licr69lmjva84rn65hao/contact.php mrmonster.exe

f42bbb178e86dc3449662b5fe4c331e3489de01277f00a56add12501bf8e6c23 mrclean.exe

71aadf3c1744f919cddcc157ff5247b1af2e2211b567e1eee2769973b2f7332a