### www.deepinstinct.com /blog/operation-rusty-flag-a-malicious-campaign-against-azerbaijanian-targets

# Operation Rusty Flag – A Malicious Campaign Against Azerbaijanian Targets

9/14/2023



### Key takeaways:

- The Deep Instinct Threat Lab has discovered a new operation against Azerbaijanian targets
- · The operation has at least two different initial access vectors
- The operation is not associated with a known threat actor; the operation was instead named because of their novel malware written in the Rust programming language
- One of the lures used in the operation is a modified document that was used by the Storm-0978 group. This could be a deliberate "false flag"

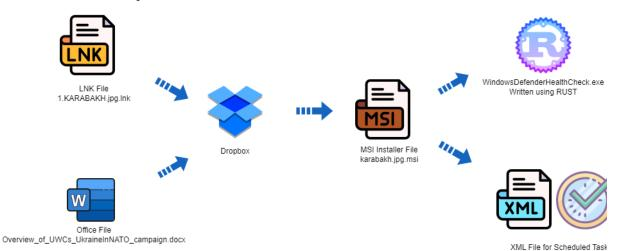


Figure 1: Attack Flow

### LNK Vector:

Deep Instinct Threat Lab observed a malicious LNK file with low detections named "1.KARABAKH.jpg.lnk."

The file has a double extension to lure the victim to click an image that is related to a military incident in Nagorno-Karabakh.

The LNK downloads and executes an MSI installer hosted by DropBox:

Source file: C:\Users\victim\Desktop\LECmd\04725fb5a9e878d68e03176364f3b1057a5c54cca06ec988013a508d6bb29b42
Source created: 2023-09-05 15:05:31
Source modified: 2023-09-05 14:44:46
Source accessed: 2023-09-05 15:08:06
Header
Target created: 2023-07-12 11:11:26
Target modified: 2023-07-12 11:11:26
Target accessed: 2023-08-08 14:49:58
File size (bytes): 59,904
Flags: HasTargetIdList, HasLinkInfo, HasRelativePath, HasArguments, HasIconLocation, IsUnicode, HasExpIcon
File attributes: FileAttributeArchive
Icon index: 67
Show window: SwNormal (Activates and displays the window. The window is restored to its original size and position if the window is minimized or maximize
Relative Path:\\Windows\System32\msiexec.exe
Arguments: /i "https://dl.dropboxusercontent.com/scl/fi/zjxgh&ofdmfca&bpfntw9/karabakh.jpg.msi?rlkey=nidpjpx3ioigoq6qonibztwg4&dl=0" /q
Icon Location: C:\Windows\System32\imageres.dll
Fig. 2: LNK arguments

Fig 2: LNK arguments

karabakh.jpg.msi

<ol> <li>Info</li> </ol>	
Properties	
Size	1 MB
Modified	08/08/2023, 10:43
Туре	File
Uploaded by	Badru Amour Kele
Date uploaded	08/08/2023, 10:43

Fig 3: OSINT information about MSI uploader from Dropbox

The MSI file drops an implant written in Rust, an xml file for a scheduled task to execute the implant, and a decoy image file:



Figure 4: Decoy image file

The image file includes watermarks of the symbol of the Azerbaijanian MOD.

### Office False Flag Vector:

Once we identified the LNK campaign the Deep Instinct Threat Lab attempted to identify additional, related files.

Deep Instinct Threat Lab quickly found another MSI file hosted on DropBox that drops a different variant of the same Rust implant; however, the identification of the initial access vector for this campaign was trickier.

The DropBox URL was masked with a URL shortener (hxxps://t[.]]y/8CYQW) and the evidence showed that this URL was invoked via exploitation of Microsoft Equation Editor CVE-2017-11882.

Deep Instinct Threat Lab identified a file named "Overview\_of\_UWCs\_UkraineInNATO\_campaign.docx" that was invoking the request to this shortened URL; however, this filename and its content are known to be associated with a Storm-0978 campaign utilizing CVE-2023-36884.

The identified file even had a comment on VirusTotal that it is related to the Storm-0978 campaign:

edc531d255b9ae8ae6902dc676f24e95a478576cad297e08e2bbc0b8fe03e4ce

	Diagnosis varine : Executer.bC.300 Detection : Malicious
	SecuLetter Analysis Report : https://marsdefender.seculetter.com/?hash=edc531d255b9ae8ae6902dc676f24e95a476576cad297e08e2bbc0b8fe03e4ce
	1 month ago
	STORM-0978 REFs:
	<ol> <li>https://blogs.blackberry.com/en/2023/06/romcom-resurfaces-targeting-ukraine</li> <li>https://blogs.blackberry.com/en/2023/07/romcom-targets-ukraine-nato-membership-talks-at-nato-summit</li> <li>https://www.microsoft.com/en-us/secuity/blog/2023/07/11/storm-0978-attacks-reveal-financial-and-espionage-motives/</li> <li>https://cert.gov.ua/article/5077168</li> </ol>
Figure 5: VT comment	

After further investigation it was revealed that this is a different file, not related to the Storm-0978 campaign. The embedded "afchunk.rtf" file has been replaced and CVE-2023-36884 is not used. Instead, CVE-2017-11882 is used to download and install the MSI file.

This action looks like a deliberate false flag attempt to pin this attack on Storm-0978.

SangforUD.ms	ai -
(i) Info	
Properties	
Size	0.91 MB
Modified	10/07/2023, 15:01
Туре	File
Uploaded by	Dashiq Azimov
Date uploaded	10/07/2023, 15:01
0	rmation about MSI

uploader for Office vector

Even though the initial lure is an Office file, the delivered MSI file also open a decoy file, this time a PDF invoice:

## COMMERCIAL INVOICE

SENDER: KARASUOPI Baku Azerbaljan EMAIL ADDR PHONE NUM FAX NUMBEI TAX ID/VAT/ EORI#:	IESS: IBER:		SOLD TO: KARASUOPCO.AZ Baku Azerbaljan EMAIL ADDRESS: PHONE NUMBER: FAX NUMBER: TAX ID/VAT/EIN#: GB76		RECIPIENT: KARASUOPCO.AZ Baku Azerbaijan EMAIL ADDRESS: PHONE NUMBER: FAX NUMBER: TAX ID/VAT/EIN#:	@karasuo	
INVOICE DAT	TE: 11-07-2023			INVOICE NUMBER:			
DHL WAYBIL	L NUMBER: 1978764566			SENDER'S REFERENCE:			
CARRIER: DH	L			RECIPIENT'S REFERENCE:			
QUANTITY	COUNTRY OF ORIGIN	DES	CRIPTION OF CONTENTS	HARMONISED CODE	UNIT WEIGHT	UNIT VALUE	SUBTOTAL
10 PRS	United States Of America	Cott	on T-shirts size Large		1.00 kg	10.00	100.00
TOTAL NET WEIGHT: () 10.00 kg		TOTAL DECLARED VALUE: (	100.00	100.00			
TOTAL GROS	OTAL GROSS WEIGHT: () 15.00 kg		10 kg	FREIGHT & INSURANCE CHARGES: (AZN)			
TOTAL SHIPN	SHIPMENT PIECES: 2			OTHER CHARGES: (AZN)			
CURRENCY C	ODE:	AZN		TOTAL INVOICE AMOUNT:	100.00		
TYPE OF EXP	ORT: Permanent			TERMS OF TRADE: CPT - Ca	rriage Paid To		
REASON FOR	EXPORT: Parcel			CITY NAME OF LIABILITY:			
GENERAL NO	ITES:						
/We hereby c	of the products covered by this d ertify that the information on th e to the above shipment, I under	is docum	ent is true and correct and t	hat the contents of this ship	nent are as stated a	bove.	-
NAME:	10.000						
POSITION IN	COMPANY:			COMPANY	STAMP:		

SIGNATURE:

Fig 7: PDF decoy dropped by Office vector

### MSI Analysis:

While the initial vectors are different, the execution is the same and it is done by invoking msiexec with URL to DropBox.

Using a Linux file command or msitools it seems that the MSI files were created by "MSI Wrapper" https://www.exemsi.com/, which is often used by threat actors to drop malicious files.

The MSI installers are dropping and executing the Rust implant along with a decoy file and xml file for scheduled task.

# Summary Info

creation datetime	2022-07-23 11:42:52
creation datetime	2022-07-23 11.42.32
author	Microsoft
title	Windows Defender Healthcheck 1.73.0.0
page count	200
last saved	2022-07-23 11:42:52
keywords	Installer
word count	2
revision number	{A4FCB115-C55A-4AA2-B3C8-7BEFA2015494}
application name	MSI Wrapper (10.0.51.0)
security	2
subject	Windows Defender Healthcheck
code page	Latin I
template	x64;1033

Figure 8: MSI Metadata

### Rust Implant Analysis:

Each attack had its unique file names and metadata. One of the file Rust Implants named "WinDefenderHealth.exe" is written in Rust. It is expected to gather information and send it to the attacker server, which is still active at the time of this research.

File Version Information				
Copyright	Copyright (C) 2017			
Product	Windows Defender Healthcheck			
Description	Windows Defender Healthcheck			
Original Name	WinDefenderHealth.EXE			
Internal Name	WinDefenderHealth.exe			
File Version	1.73.0.0			

Figure 9: Metadata of the Rust malware

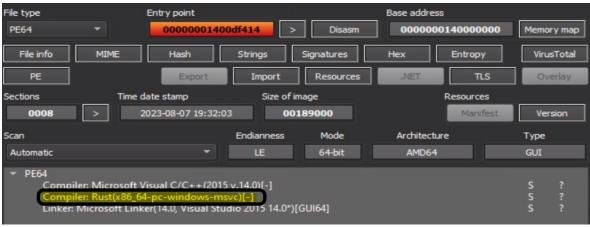


Figure 10: Rust compiler

Rust is becoming more popular among malware authors. Security products are not yet detecting Rust malware accurately, and the reverse engineering process is more complex. The Rust standard library is not familiar to tools like IDA and Ghidra. It results in tagging large portions of the code as unknown, and it is difficult to differentiate the code of the standard library from the code of the malware. To overcome this, the plugin GhidRust was used, but it didn't detect the functions of the standard library. In addition, BinDiff was used. A simple Rust binary was compiled and compared against the malware, but very little code was shared. Some open projects for Rust were used in the malware such as Tokio (a runtime for writing reliable, asynchronous, and slim applications with the Rust programming language), hyper (a fast and correct HTTP implementation for Rust) and Serde JSON (a framework for serializing and deserializing Rust data structures efficiently and generically). After that part, we moved on to dynamic analysis.

Once the file is executed it goes to sleep for 12 minutes. This is a known method to avoid security researchers and sandbox's easy analysis.

📕 🚄 🔛	
	Ĭ
sub_140	0AA450 proc near
mov	rax, rcx
mov	ecx, 3E8h
mul	rcx
seto	dl
mov	ecx, 0FFFFFFFFh
cmp	rax, rcx
mov	ecx, 0FFFFFFFFh
cmovnb	eax, ecx
test	dl, dl
cmovz	ecx, eax
jmp	Sleep
sub_140	0AA450 endp

Figure 11: "Sleep" for 12 minutes

Then it starts collecting information about the infected machine:

		Command: C:/Windows/System32/net.exe user',0Ah
		'ExitStatus: exit code: 0',0Ah
debug056:0000021FCDEFBB90		
		'User accounts forPC',0Dh,0Ah
debug056:0000021FCDEFBB90		
		'The command completed successfully.',0Dh,0Ah
debug056:0000021FCDEFBB90		
debug056:0000021FCDEFBB90		
debug056:0000021FCDEFBB90		
		' <mark>Command</mark> : C:/Windows/System32/HOSTNAME.EXE <b>',</b> 0Ah
<u> </u>		'ExitStatus: exit code: 0',0Ah
debug056:0000021FCDEFBB90		
		' <mark>Command</mark> : C:/Windows/System32/whoami.exe /all',0Ah
		'ExitStatus: exit code: 0',0Ah
debug056:0000021FCDEFBB90		
		'USER INFORMATION',0Dh,0Ah
0		'',0Dh,0Ah
debug056:0000021FCDEFBB90	db	0Dh,0Ah
debug056:0000021FCDEFBB90		
0		'=====================================
debug056:0000021FCDEFBB90	db	'pc\user S-1-5-21-4289628308-338294326',0Dh,0/
Figure 12: "Collect" information		

Figure 12: "Collect" information

# ▼ℤ⊚ № ۶ ∕ ∕ ≡ ≡ ⊋ 🕫 🕰

Process Name	Operation	Path
WindowsDefenderHealthcheck.exe	«Process Create	C:\Windows\System32\schtasks.exe
WindowsDefenderHealthcheck.exe	«Process Create	C:\Windows\System32\whoami.exe
WindowsDefenderHealthcheck.exe	«Process Create	C:\Windows\System32\HOSTNAME.EXE
WindowsDefenderHealthcheck.exe	«Process Create	C:\Windows\System32\systeminfo.exe
WindowsDefenderHealthcheck.exe	«Process Create	C:\Windows\System32\tasklist.exe
WindowsDefenderHealthcheck.exe	«Process Create	C:\Windows\System32\ipconfig.exe
WindowsDefenderHealthcheck.exe Figure 13: Processes collecting information about the	«Process Create	C:\Windows\System32\net.exe

The malware then reads the output of the above executions by redirecting their StdOut to a named pipe. It is notable that the values of StdIn, StdOut, and StdErr match the handles of the processes to the named pipes.

000000C5ED5D69B0 dd		; cb
000000C5ED5D69B0 db		
000000C5ED5D69B0 dq		; lpReserved
000000C5ED5D69B0 dq	1 <mark>8</mark>	; lpDesktop
000000C5ED5D69B0 dq	1 <mark>0</mark>	; lpTitle
000000C5ED5D69B0 dd	0	; dwX
000000C5ED5D69B0 dd	0	; dwY
000000C5ED5D69B0 dd	0	; dwXSize
000000C5ED5D69B0 dd	0	; dwYSize
000000C5ED5D69B0 dd	0	; dwXCountChars
000000C5ED5D69B0 dd	0	; dwYCountChars
000000C5ED5D69B0 dd	0	; dwFillAttribute
000000C5ED5D69B0 dd	100h	; dwFlags; STARTF_USESTDHANDLES
000000C5ED5D69B0 dw	10	; wShowWindow
000000C5ED5D69B0 dw	10	; cbReserved2
000000C5ED5D69B0 db	0 0Ch, 2, 0, 0	
000000C5ED5D69B0 dq		; lpReserved2
000000C5ED5D69B0 dq	2DCh	; hStdInput
000000C5ED5D69B0 dq	1ECh	; hStdOutput
000000C5ED5D69B0 dq		; hStdError
	lealthcheck.exe (4432) Properties	– o ×

GF	PU U		Disk	and Network	C		Comment	
eneral St	atistics Per	formance	Threads	Token	Modules	Memory	Environment	Handles
Hide unname	d handles							
^								
Туре	Name						Handle	
File	\Device≬	lamedPipe\	_rust_anonym	nous_pipe1_	4432.31683	11176720254	249 0x1ec	
File	\Device≬	lamedPipe\	rust_anonyn	nous_pipe1_	.4432.31683	11176720254	249 0x260	
File	\Device≬	lamedPipe\	_rust_anonyn	nous_pipe1_	4432.31683	11176720254	250 0x280	
	1	1 IN: 1	rust spenus	our pipe 1	4432 31683	11176720254	250 0x294	
File	(Device)	lamedPipe \	_rust_anonyn	lous_biber_		111/0/2025 1	2.50 0.2.54	

Figure 14: "Read" the collected information

The information is gathered leveraging the following template:

Command: C:/Windows/System32/tasklist.exe /V
ExitStatus: exit code: 0
StdErr:
none
StdOut:

Image Name PID Session Name Session# Mem Usage Status User Name CPU Time Window Tit

Command: C:/Windows/System32/systeminfo.exe ExitStatus: exit code: 0 -----StdErr----: none -----StdOut----:

<FULL SYSTEMINFO>

Command: C:/Windows/System32/ipconfig.exe /all ExitStatus: exit code: 0 -----StdErr----: none -----StdOut----:

Windows IP Configuration <Ethernet adapter Ethernet0: Ethernet adapter Bluetooth Network Connection:>

Administrator DefaultAccount Guest <USERS>

Command: C:/Windows/System32/HOSTNAME.EXE ExitStatus: exit code: 0 -----StdErr----: none -----StdOut-----: (HOSTNAME)

Command: C:/Windows/System32/whoami.exe /all ExitStatus: exit code: 0 -----StdErr-----:| none -----StdOut-----:

USER INFORMATION

User Name SID <USERINFO>

GROUP INFORMATION

Group Name Type SID Attributes

PRIVILEGES INFORMATION

 Privilege Name
 Description
 State

 SeShutdownPrivilege
 Shut down the system
 SeChangeNotifyPrivilege
 Sypass traverse checking

 SeUndockPrivilege
 Remove computer from docking station
 SeIncreaseWorkingStePrivilege
 SetIncreaseWorkingStePrivilege

 SeInterestedNorkingStePrivilege
 Change the time zone
 SetIncreaseWorkingStePrivilege

-----Environment variables: <ENVVARIEBLES>

Figure 15: Sample of the collected info before encryption

The above information is then encrypted and sent to the attacker server using an uncommon, hardcoded port 35667:

POST / HTTP/1.1 accept: \*/\* set-cookie: 149ee7f93f8d6dccdae8e4d7e9d6b10d accept-encoding: gzip, br host: 78.135.73.140:35667 content-length: 5827 .|\*2. .>..n..fC-....=.....Q.:...Q. .WS..,.....eM.I..7n[.L......?3......h.&.y.-..m..[.-...s.....wbRa..# ;7E [.v.&.N...Kb.Q....=......9..fscr..G.1.m..Le .{j.%6.ax-}.....a..Vg...;..`+d...Xx?3.<Q.V?Y. 2.....B .....YG..M......&r.P......9.}...+[y7.@.x.../..r.o.....r...@..^....u.). ...u..R.I#A.}+pK..d...".w....H.wL...s.....1uy..a.....d+....4.K\.5..\.q.....0.+.z.....;iV. \_H...X...IJ....>.q..x.....:\$|...&.R[L .)...+.u4.p....~NB{......R...=]r0..H..R.W......X......b}.-'./...P<q..<..Vq.w.....P 8.4..~..WBB#.F.....^..I.,oW.0...B......1..m.....#....>...;....y..".>I~..Z.O47 ..d..&.oQC....Y,...'.;6.<.Y&X.Wi.^...."..\!F.d[}9z".L..<o..c.....x...oB......a......k+;..]5...B.... Figure 16: Encrypted information being sent to the server

We have built a script to decrypt the information, available in our Git, that the malware is sending.

All analyzed files above have a low detection rate on VT at the time. There are zero detections on first seen and most of the detections are generic ones.

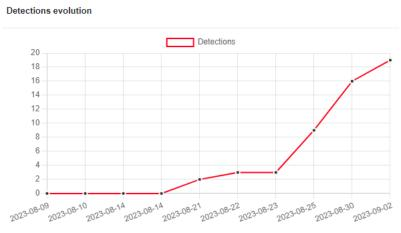


Figure 17: Detections of the RUST implant in VT. All detections are generic.

While the other Rust implant still has zero detections:

#### **Detections evolution**

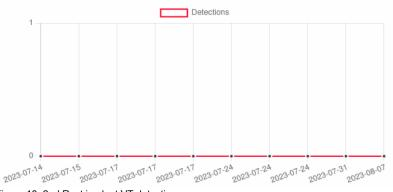


Figure 18: 2nd Rust implant VT detections

Deep Instinct Threat Lab could not attribute these attacks to any known threat actor. There is a possibility that these files are part of a red team exercise.

Regardless of the above statement, the fact that both Rust implants had zero detections when first uploaded to VirusTotal shows that writing malware in esoteric languages can bypass many security solutions.

MITRE:

Tactic	Technique	Description	Observable
Discovery	T1082 System Information Discovery	The malware executes systeminfo.exe to gain information about the infected computer	systeminfo.exe
Discovery	T1016 System Network Configuration Discovery	Gain detailed information about the network interfaces on the system	ipconfig.exe /all
Discovery	T1033 System Owner/User Discovery	Gain user, group, and privileges information for the users	Whoami.exe /all
Discovery	T1087 Account Discovery	Gain information about local or domain accounts on a system	Net.exe user
Discovery	T1057 Process Discovery	Gain a list of currently running processes, including detailed information about each one	Tasklist.exe /v
Persistence	T1053 Scheduled Task/Job	Create a scheduled task using the xml file	Schtasks.exe
Command and Contro	T1132 Data I Encoding	Encrypted communication	Encrypted information sent to the C2. A tool for decrypting the information is provided in our Git.

IOC:

78.135.73[.]140

### SHA256

# Description

463183002d558ec6f4f12475cc81ac2cb8da21549959f587e0fb93bd3353e13e	Archive containing malicious Office file
edc531d255b9ae8ae6902dc676f24e95a478576cad297e08e2bbc0b8fe03e4ce	Malicious Office file
1546bb5bfc25741434148b77fe51fed7618432a232049b3f6f7210e7fb1f3f0e	MSI file from hxxps://t[.]ly/8CYQW
387304b50852736281a29d00ed2d8cdb3368d171215f1099b41c404e7e099193	SangforUD.EXE Rust implant
0742cd9b92661f23f6b294cc29c814de027b5b64b045e4807fc03123b153bcd5	Decoy PDF file
04725fb5a9e878d68e03176364f3b1057a5c54cca06ec988013a508d6bb29b42	Malicious LNK file
35f2f7cd7945f43d9692b6ea39d82c4fc9b86709b18164ad295ce66ac20fd8e5	MSI file from LNK vector
5327308fee51fc6bb95996c4185c4cfcbac580b747d79363c7cf66505f3ff6db	WinDefenderHealth.EXE Rust implant
e508cafa5c45847ecea35539e836dc9370699d21522839342c3f3573bf550555	Decoy JPEG file

© 2023 Deep Instinct. All rights reserved.